# What to Bid and When to Stop

# Proefschrift

ter verkrijging van de graad van doctor aan de Technische Universiteit Delft, op gezag van de Rector Magnificus prof. ir. K.C.A.M. Luyben, voorzitter van het College voor Promoties, in het openbaar te verdedigen op 18 september 2014 om 15.00 uur door

# Tim BAARSLAG

Master of Science in Mathematics geboren te Utrecht.

Dit proefschrift is goedgekeurd door de promotor:

Prof. dr. C.M. Jonker

Copromotor: Dr. K.V. Hindriks

#### Samenstelling promotiecommissie:

Rector Magnificus, voorzitter

Prof. dr. C.M. Jonker, Technische Universiteit Delft, promotor Dr. K.V. Hindriks, Technische Universiteit Delft, copromotor

Prof. dr. F. Brazier, Technische Universiteit Delft

Prof. dr. J-J.Ch. Meyer, Universiteit Utrecht

Prof. dr. V.R. Lesser, University of Massachusetts Amherst

Prof. dr. C. Sierra, The Artificial Intelligence Research Institute

of the Spanish Research Council

Prof. dr. M.A. Neerincx, Technische Universiteit Delft, reservelid

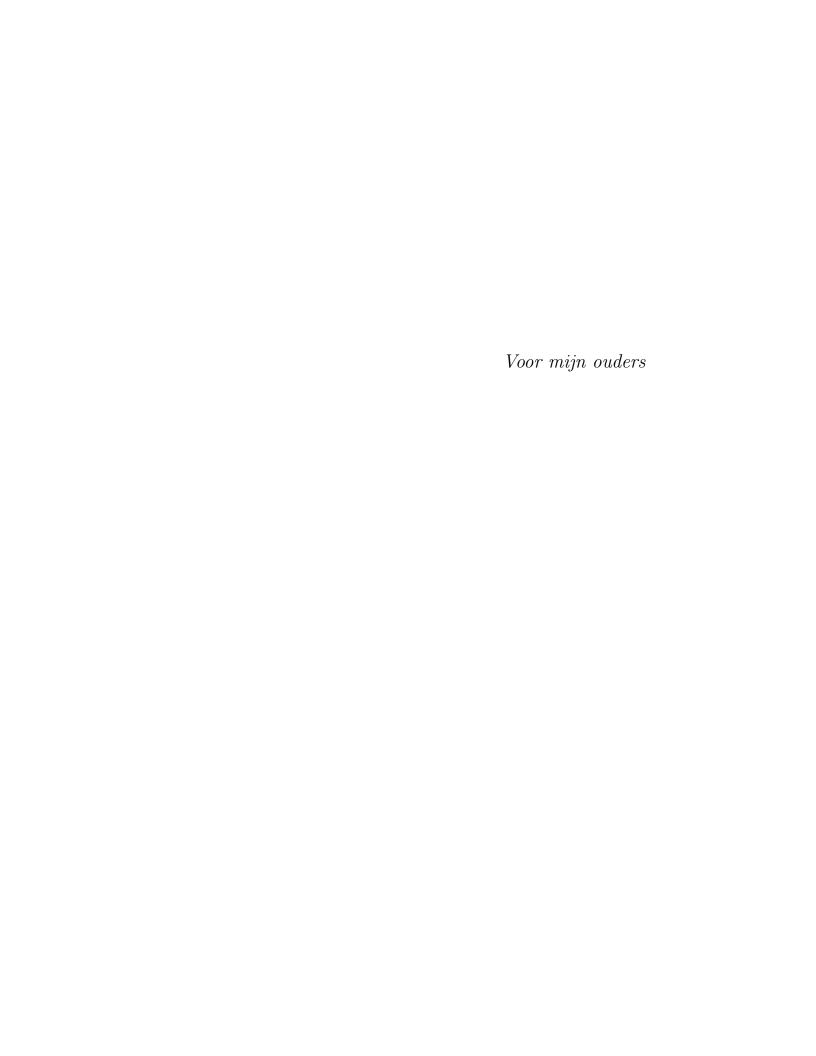


SIKS Dissertation Series No. 2014-26.

The research reported in this thesis has been carried out under the auspices of SIKS, the Dutch Research School for Information and Knowledge Systems.

ISBN 978-94-6186-305-8

Copyright © 2014, Tim Baarslag. All rights reserved.



# Contents

C	ontei	nts	iii
1	Inti	roduction	1
	1.1	Negotiation	2
	1.2	An Automated Negotiator	2
	1.3	Bidding, Learning, and Accepting	5
	1.4	Research Questions	6
	1.5	Thesis scope	8
	1.6	Dissertation Outline	9
	1.7	Contributions	14
	1.8	List of Publications	15
2	Bac	ekground	19
	2.1	Introduction	
	2.2	Terminology	
	2.3	Negotiating Strategies	28
	2.4	Evaluation Methodologies	
$\mathbf{A}$	ccep	ng Strategies, Opponent Modeling Techniques, and otance Mechanisms	<b>49</b>
3			
		Component-based Architecture to Explore the Space of Negoti-	
	atic	on Strategies	<b>5</b> 1
	<b>atic</b> 3.1	on Strategies Introduction	<b>51</b> 53
	3.1 3.2	Introduction	<b>51</b> 53 54
	atio 3.1 3.2 3.3	Introduction	51 53 54 59
	3.1 3.2	Introduction	51 53 54 59
4	atic 3.1 3.2 3.3 3.4	Introduction	<b>51</b> 53 54
4	atic 3.1 3.2 3.3 3.4	Introduction	51 53 54 59 66
4	3.1 3.2 3.3 3.4 Effe 4.1	Introduction	51 53 54 59 66 69 71
4	3.1 3.2 3.3 3.4 Effe 4.1	Introduction	51 53 54 59 66 <b>69</b> 71 72
4	atio 3.1 3.2 3.3 3.4 Effe 4.1 4.2	Introduction	51 53 54 59 66 69 71
4	atic 3.1 3.2 3.3 3.4 Effe 4.1 4.2 4.3	Introduction	51 53 54 59 66 <b>69</b> 71 72 76
4 5	atic 3.1 3.2 3.3 3.4 Effe 4.1 4.2 4.3 4.4 4.5	Introduction	51 53 54 59 66 69 71 72 76 77

	5.2	Decision Making in Negotiation under Uncertainty	. 92
	5.3	Accepting Random Offers	. 96
	5.4	Time Dependent Offers	. 102
	5.5	Conclusion	. 108
6	Mea	suring the Performance of Online Opponent Models	109
	6.1	Introduction	
	6.2	Evaluating Opponent Models	
	6.3	Measuring the Performance of Opponent Models	
	6.4	Experiments	
	6.5	Results	
	6.6	Conclusion	
7	Pred	dicting the Performance of Opponent Models	127
•	7.1	Introduction	
	7.2	Measuring the Quality of Opponent Models	
	7.3	Experimental Analysis	
	7.4	Conclusion	
	1.1	Conclusion	. 110
8	•	uantitative Concession-Based Classification Method of Biddin	_
		tegies	147
	8.1	Introduction	
	8.2	Concession Making in Negotiation	
	8.3	Concession Rate	
	8.4	Experiments	
	8.5	Conclusion and Discussion	. 166
9	Opt	imal Non-adaptive Concession Strategies	169
	9.1	Introduction	. 171
	9.2	An Example	. 172
	9.3	Making Non-adaptive Concessions	. 173
	9.4	Conceding and Accepting	. 174
	9.5	Making Optimal Offers	. 176
	9.6	Experiments	
	9.7	Conclusion	
10	Put	ting the Pieces Together	185
		Introduction	
		Measuring the Contribution of Strategy Components	
		Experiments	
		Component Contribution	
		Conclusion	
11	Con	clusion	201
		Contributions	203

	11.2 Answers to our Research Questions	
Su	mmary	219
Sa	menvatting	224
Ac	cknowledgements	229
Ab	pout the author	231
Lis	st of SIKS Dissertations	231
Ap	ppendices	241
Nε	egotiation Simulation Platform and Evaluating Negotiation Strate	<b>)-</b>
	gies	241
$\mathbf{A}$	Genius: Supporting the Design of Generic Automated Negotiators A.1 Introduction	243 244
В	The Automated Negotiating Agents Competition (ANAC)  B.1 Introduction	254 260
Αľ	NAC by Year	269
$\mathbf{C}$	ANAC 2010 C.1 Agents	
D	ANAC 2011 D.1 Agents	
$\mathbf{E}$	<b>ANAC 2012</b> E.1 Scenarios	<b>293</b> 293
$\mathbf{F}$	<b>ANAC 2013</b> F.1 Scenarios	<b>299</b> 299
$R\epsilon$	eferences	299

# 1

# Introduction

Leo Hendrik Baekeland, born in 1863, was always at the head of his class. He graduated at sixteen and received his doctor's degree maxima cum laude when he was still only twenty-one. By 1891, he had opened an office in the US as an independent consultant and invented a type of photographic paper that could be developed under artificial light. In 1899, Leo Baekeland was still struggling with his Velox photosensitive manufacturing business.

One day he received an invitation letter from George Eastman-Kodak, who had established the Eastman Kodak Company in Rochester, New York. George suggested that if Baekeland was willing to sell his Velox manufacturing company, he was welcome to visit him for a talk. During the long carriage ride up to Rochester, Baekeland planned to ask for \$50,000, but kept wondering if he would be able to get even \$25,000 for his manufacturing process. George Eastman invited Leo Baekeland into his office, and fortunately for Baekeland, Eastman spoke first and right away offered him one million dollars. Baekeland immediately took the offer. He could now afford to do his research in a well-equipped laboratory and went on to invent the first plastic, Bakelite.

I. Asimov. Asimov's Biographical Encyclopedia of Science and Technology: The Lives and Achievements of 1195 Great Scientists from Ancient Times to the Present, Chronologically Arranged, Second Revised Edition. Equinox book. Doubleday, 1982; and R.R. Gehani. Management of Technology and Operations. Wiley, 1998.

# 1.1 Negotiation

Negotiation is a core activity in human society to form alliances, to reach trade agreements, and to resolve conflicts. One cannot overstate the importance of negotiation and the centrality it has taken in our everyday lives. People negotiate everywhere, in business as well as their personal lives [203], mostly without realizing they do so [214]. Negotiation not only occurs in obvious instances, such as job negotiation, politics, acquiring a house, or haggling at the marketplace. We also use it in various everyday situations, such as setting a calendar date with a friend, asking for a refund, or agreeing on a deadline.

The field of negotiation is an important topic of research in economics [189, 202], artificial intelligence [95, 123, 148, 149, 157, 230], game theory [36, 95, 123, 157, 189, 199, 217], and social psychology [216]. The last two decades have seen a growing interest in the *automation* of negotiation and e-negotiation systems [34, 98, 123, 136, 149], for example in the setting of e-commerce [38, 104, 144, 169]. This interest is fueled by the promise of automated agents being able to negotiate on behalf of human negotiators, and to find better outcomes than human negotiators [38, 69, 119, 161, 169, 191].

Negotiation agents can alleviate some of the efforts required of people during negotiations and make negotiation problems more manageable and comprehensible for negotiators [62]. The potential benefits of automation include the reduced time and negotiation costs resulting from automation [47, 48, 49, 169], the potential increase in negotiation usage since the user can avoid social confrontation [41, 169], the ability to improve the negotiation skills of the user [111, 161, 166], and the possibility of finding more interesting deals by exploration of the outcome space [111, 169]. There are also many unexpected uses of automated negotiation; for example controlling the load in an electrical grid [122], locating available parking spaces [183], playing Civilization IV [1], routing telephone calls [214], or Mars rovers coordinating autonomously who is better equipped for a given task [58]. Thus, success in developing an automated agent with negotiation capabilities has great advantages and implications.

# 1.2 An Automated Negotiator

Automated negotiation research deals with two main topics [123, 145], which both have received their fair share of attention in the field.

From a system design or mechanism design point of view, devising an effective negotiation protocol is the most important concern (e.g. [81, 117, 214, 253]). Negotiation protocols are the set of rules that govern the way the negotiation takes place. This covers the number of participants and the valid actions of the participants in every particular negotiation state (e.g., which messages can be sent by whom, to whom,

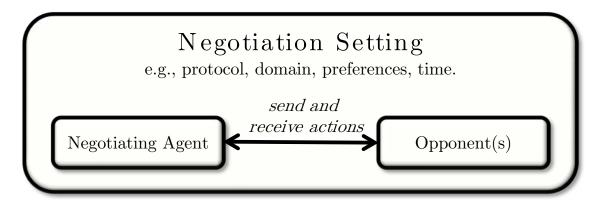


Figure 1.1: The setting for an automated negotiator.

and at what stage). It also specifies the structure of the possible agreements, and what operations are allowed to change the contents of proposed offers.

In other cases, such as in this thesis, the agent's decision making model is the dominant concern (e.g. [149, 224, 229]). The main focus here is on the reasoning modules and strategies that the negotiating agents employ to make their decision in order to achieve their objectives. When the protocol is such that it leaves room for strategic reasoning, the success of a self-interested agent is determined by the effectiveness of its decision making model.

In order to be successful, a negotiating agent needs to be able to perform a variety of tasks. First of all, the agent needs to be able to interact with the others in a given negotiation setting that defines the different parameters of the negotiation (see Figure 1.1). During negotiation, the agent exchanges proposals with the other participants in order to reach an acceptable agreement, which is a contract that all negotiating parties agree upon. The range of contracts being negotiated over (i.e., the set of all possible negotiation outcomes) is called the negotiation domain. Of course, the proposals must be submitted according to certain rules and be valid according to constraints set by the negotiation protocol. Every agent has preferences over the negotiation domain, which define the particular negotiation scenario.

The agent designer can select a number of *performance measures* to assess the success of a negotiating agent. The most popular way is to assign a certain *utility* to the outcomes that are reached by the agent. Other measures that the agent designer might choose are the duration of the negotiation (i.e., how fast the agent is able to reach agreements), or fairness of the outcome (i.e., whether the agreement satisfies all negotiation parties).

#### 1.2.1 Generic Negotiation Strategies

With the constant introduction of new negotiation domains, negotiating agents may encounter different types of opponents with different characteristics. Therefore, an important research topic in automated negotiation is the design of agents that can perform well in a *variety of circumstances*. Such generic automated negotiation agents should be capable of negotiating proficiently within arbitrary negotiation scenarios, with opponents that are diverse in their behavior.

A number of automated negotiation strategies have been proposed that are designed to operate in specific and relatively simple scenarios and are often based on simplifying assumptions (e.g., [76, 79, 117, 125, 150, 166]). A typical example of such an assumption is that the opponent strategies and preferences are known or partially known. This is generally unrealistic, as negotiators tend to avoid revealing their private information [37], because the shared information may be used to the revealer's disadvantage [182].

Examples of more general agent negotiators are increasingly available in the literature. Every year, automated negotiation agents are improving in various ways and have proven to be successful in many regards (for an exposition, see Chapter 2 and Appendix B). They all have their unique strengths and weaknesses and are based on a variety of techniques, such as game-trees [128], generic trade-off algorithms [76, 125], concession curves [75, 83], statistical analysis [131, 132], wavelet decomposition [54, 56, 53], and Gaussian process regression [258, 261, 263].

Each technique is used for various aspects of the negotiation process, such as preference learning, strategy prediction, making concessions, or choosing when to accept. However, when testing the performance of the resulting agents, varying performance measures for the negotiation outcome are used, but their inner components are not inspected. This makes it very difficult to meaningfully compare the agents, let alone their underlying techniques. As a result, we lack a reliable way to pinpoint the most effective constituents of a negotiating agent. This makes it virtually impossible to determine the reasons for an agent's success or to provide incremental improvement over existing agent designs.

To put it succinctly:

#### **Problem**

We lack a fundamental approach to build comparably effective, general automated negotiators in an incremental fashion that enables us to understand how their underlying techniques influence their performance.

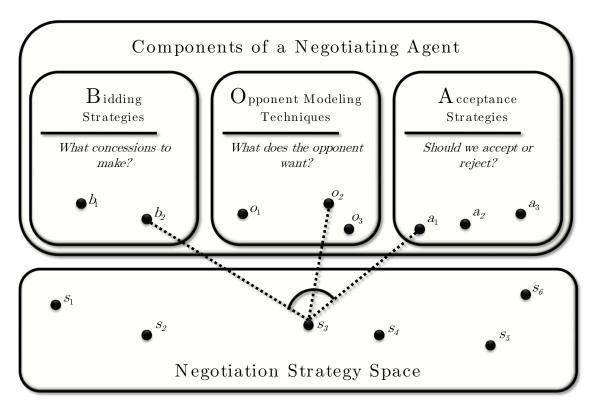


Figure 1.2: The strategy space of automated negotiators can be explored by combining a bidding strategy with an opponent model and an acceptance strategy.

# 1.3 Bidding, Learning, and Accepting

There is a wide variety of currently existing sophisticated agent strategies and architectures, but we show in this thesis that there is some common structure to their overall design. For example, every agent decides whether the opponent's offer is acceptable, and if not, what offer should be proposed instead. In addition, when the agent decides on the counter-offer, it considers its own utility, but it usually also takes the opponent's utility into account. We elaborate on this topic in Chapter 3, but for now it suffices to say that we distinguish three distinct *components* of a negotiating agent strategy, each of which we analyze separately in this thesis:

- Bidding strategy. Given the current negotiation state, what are the appropriate bids to be made?
- Opponent model. How can we learn what the opponent wants, and how do we take this into account?
- Acceptance strategy. Should we accept the opponent's bid, reject it, or walk away from the negotiation altogether?

There are two major advantages of distinguishing between the different components of a negotiating agent's strategy: first, given performance measures for the individual components, it allows the study of the behavior and performance of the components in isolation. For example, it becomes possible to compare the accuracy of the opponent modeling components of a set of agents, and to pinpoint the best opponent model among them. Second, we can assemble, from already existing components, new negotiating agents in a plug and play fashion (see Fig. 1.2), e.g.: replacing the opponent model of an agent and then examining whether this makes a difference in performance. Such a procedure enables us to combine the individual components to systematically explore the space of possible negotiation strategies. Finding a good negotiating strategy then boils down to deciding what to bid, how to learn, and when to accept.

Due to possible dependencies between the components, the agent should be able to combine them in a meaningful way; e.g., purposely selecting 'exploratory offers' to learn more about the opponent's preferences, or considering the opponent's future behavior when deciding whether to accept the opponent's bid. This means that in order to be successful, a negotiating agent should not only have the three components work effectively in an individual manner, but the agent also needs a powerful architecture with which to assemble the components into a negotiation strategy.

# 1.4 Research Questions

The advantages of a component-based approach for an automated negotiator as outlined above have motivated our concrete research aim as follows:

#### Thesis aim

The central aim of this thesis is to research effective ways for a general automated negotiating strategy to learn, to bid, and to accept and to develop a compositional approach for evaluating and combining these components.

Note that our thesis aim consists of two separate aspects: *creating* a component-based approach, and *using* it to analyze and devise the components. That is, our aim involves both a *design* and an *analysis* point of view that together contribute to a more methodological approach for automated negotiation research. We will treat both aspects separately and formulate a set of research questions for each of them.

# 1.4.1 Designing a component-based automated negotiation framework

To develop a compositional approach to evaluate and combine the components, we need to design a negotiation environment that supports negotiation analysis and that implements benchmarks for general automated negotiating strategies and their components. In particular, we need to establish an agent decision making architecture capable component-based negotiation behavior. For this, we need to understand how the bidding, learning and accepting components of a negotiating agent relate to each other and how to combine them in an effective way. Also, given the availability of state of the art negotiation strategies, an important consideration is that existing agent designs can be incorporated into our approach.

Thus, in order to achieve the design aspect of our aim, we address the following questions:

#### Research Questions I

#### Designing a component-based automated negotiation framework.

How do we create a negotiation framework that:

- 1. supports new agent designs and provides insight into the effectiveness of negotiation strategies;
- 2. facilitates evaluating and combining various negotiation strategy components:
- 3. enables us to decompose existing, state of the art agent designs into distinct components.

#### 1.4.2 Analyzing the negotiating strategy components

To analyze the components individually, it is necessary to formulate benchmarks and predictors for the performance of the individual components. The performance measures for the bidding strategy, opponent model, and acceptance strategy are likely to be different for each case. With performance measures for every component, we can specify solutions separately in a plug and play fashion. We will consider specific situations (and specific classes of opponents in particular) for which we can find effective solutions, and in some cases, even optimal ones.

Of course, after analyzing the components individually, we need to consider what happens if we assemble them again, and whether combining effective components also improves the overall performance. There could be strong interdependency between

the components, and some components can prove to be more important to consider than others.

We formulate three additional questions regarding the analysis aspect of our research aim:

#### Research Questions II

Analyzing the negotiating strategy components: what to bid, how to learn, and when to accept.

- 1. What measures can we use to compare and predict the performance of the individual components?
- 2. Can we pinpoint classes of opponents against which we can find effective components? Can we formulate optimal solutions for any of the components?
- 3. How does the performance of the components influence the negotiator's performance as a whole, and which components are most important?

## 1.5 Thesis scope

Before we describe our research method to answer our research questions, we briefly frame the scope of our work. We will elaborate extensively on our model of negotiation (and on related possibilities) in Chapter 2.

This thesis focuses on bilateral negotiations (i.e., negotiations between two agents), in which the agents exchange offers in turns. While the negotiation domain is known by both agents, the preferences of each player is private information. The agents seek to reach an agreement while aiming to satisfy their own preferences.

The heart of this thesis consists of the analysis of decision making procedures for a negotiating agent in such a setting. More specifically, if we adhere to the classification used by Lomuscio et al. [169], the focus of this thesis is as follows:

#### Thesis scope

This thesis focuses on one-to-one negotiations with alternating offers on multipleissue domains, using self-interested agents with bounded rationality and incomplete information.

#### 1.6 Dissertation Outline

We give a detailed overview of this thesis in the paragraphs below (see also Figure 1.3). A summary is available at the end of this section.

#### Quick read guide

For the reader in a hurry, we suggest the following quick read guide for this thesis:

- 1. Skip the Background chapter entirely, but read the summaries of Appendix A about Genius (p.241) and Appendix B about ANAC (p.251).
- 2. Read the full chapter about the BOA framework (Chapter 3, p.51).
- 3. Choose one chapter for each component of the BOA framework. We recommend Chapter 5 on optimal acceptance policies (p.89), Chapter 7 on performance and accuracy of learning methods (p.127), and Chapter 8 on the classification of bidding strategies (p.147).
- 4. Read Section 10.4 (p.191) on how the BOA components fit together.
- 5. End with our concluding chapter (p.201).

#### 1.6.1 The Fundamentals

We start Chapter 2 by briefly discussing the background and related work in automated negotiation. We give definitions of the basic terminology used in negotiation literature and we discuss prime examples of existing automated negotiation architectures and strategies. We focus specifically on existing bidding strategies, opponent models and acceptance strategies, and on combining a set of components to explore the negotiation strategy space.

We conclude the background chapter by describing several methodologies for evaluating and comparing negotiation strategies and components. Among our discussed evaluation methods are performance and accuracy measures, agent competitions, and analytical software to assess the outcome of the negotiation. We conclude with a discussion of several evaluation methodologies of negotiation strategies, with an emphasis on *performance* and *accuracy* measures.

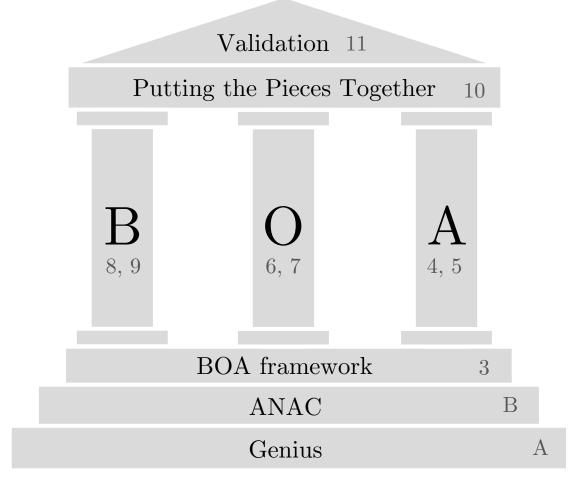


Figure 1.3: A graphical representation of the outline of this thesis. Genius (Appendix A) lays the groundwork for ANAC (Appendix B), and the BOA framework (Chapter 3) builds on top of both of them. In turn, all three support the pillars to component analysis of *Bidding* (Chapter 8 and 9), *Opponent modeling* (Chapter 6 and 7), and *Accepting* (Chapter 4 and 5). We put the pieces together in Chapter 10, culminating in the validation of the BOA framework (Chapter 11).

#### 1.6.2 The BOA Architecture

Chapter 3 describes the BOA architecture, in which we can develop and integrate the different components of a negotiating agent into one negotiating strategy. We use the BOA architecture to explore the space of possible strategies by studying and recombining different state of the art strategy components.

The BOA architecture is integrated seamlessly into a generic negotiation environment called Genius (Appendix A), which is a flexible software environment that facilitates the design, evaluation and analysis of negotiation strategies. Genius provides full support for a diversity of different negotiation protocols, scenarios, and agents, which we amend with analytical tools and various existing agents, negotiation scenarios, and protocols from literature. The implementation of the BOA architecture offers the user the ability to create and combine newly developed components using a graphical user interface.

To explore the negotiation strategy space of the negotiation research community, we require a variety of different state of the art negotiating agents, and we need to formulate objective evaluation criteria for them. Appendix B describes the organization and insights gained from four instances of a yearly international negotiation competition (ANAC) held between 2010 and 2013 in conjunction with the International Conference on Autonomous Agents and Multiagent Systems (AAMAS). ANAC acts as an evaluation tool for negotiation strategies, and encourages the design of negotiation strategies and scenarios. Moreover, through ANAC we learn new, improved approaches to effective agent designs, which are accessible as benchmarks for the negotiation research community. We organize the competition, but we also participate in it, through which we foster our ties with the automated negotiation community. The agents, domains, and scores of ANAC are used in most chapters of this thesis and are discussed in detail in Appendix C–F.

With Genius, ANAC and the BOA architecture in place, we embark on the task to re-implement more than 20 agents from literature and ANAC and to decouple them to fit into the BOA architecture without introducing any changes in their behavior. This enables us to do two things: first of all, it allows us to independently analyze the components of every decoupled negotiation strategy; second, we can proceed to mix and match different BOA components to create new negotiation strategies. Such a procedure makes it possible to systematically search for an effective automated negotiator.

# 1.6.3 Analyzing the Components of an Automated Negotiator

In Chapter 4–9, we focus on the first benefit of the BOA architecture: seeking out the best of each BOA component. For each of the three components, we find and analyze the best ones for specific cases, and in the case of bidding and acceptance strategies, we devise optimal ways of doing so.

In Chapter 4, we study and classify all current approaches regarding acceptance strategies, and we pinpoint the ones that perform best, together with reasons why they work well. In Chapter 5, we adopt a more principled approach by applying optimal stopping theory to calculate the optimal decision on the acceptance of an offer.

We study the performance of a variety of different *opponent models* in Chapter 6, identifying the best preference learning techniques. We consider opponent models from both a performance and an accuracy perspective in Chapter 7, and we pinpoint the accuracy measures that are the best *predictors* for good performance of opponent modeling techniques.

Finally, we take two different approaches to gain more insight into effective bidding strategies. In Chapter 8, we present a new classification method for negotiation strategies, based on their pattern of concession making, and we formulate guidelines on how agents should bid in order to be successful. We focus on optimal bidding strategies in Chapter 9. We apply optimal stopping theory again, this time to find concession sequences that maximize the utility for the bidder against particular opponents. We show there is an interesting connection between optimal bidding and optimal acceptance strategies, in the sense that they are mirrored versions of each other.

## 1.6.4 Putting the Pieces Together

Lastly, after analyzing all components separately, we put the pieces back together again in Chapter 10, showing that the BOA framework leads to significant improvements in agent design. We win ANAC 2013, which had 19 participating teams from 8 international institutions, with an agent that is designed using the BOA framework and is informed by our analysis of the different components. We take all BOA components accumulated so far, including the best ones, and combine them all together to explore the space of negotiation strategies. We test the performance of every component and perform statistical analysis to see whether the best components together lead to the best agent, and which components contribute most significantly to the end result.

#### Dissertation outline summary

- 1. Design a component-based negotiation architecture (BOA);
- 2. Establish a negotiation environment (Genius) and integrate the BOA architecture in it;
- 3. Organize a negotiation competition (ANAC);
- 4. Fit existing, state of the art negotiating agents (including ANAC agents) into the BOA framework;
- 5. Analyze and optimize all BOA components independently;
- 6. Recombine the BOA components, evaluate the component contributions, and benchmark the resulting agents.
- 7. Validate the BOA framework and demonstrate its value by winning ANAC 2013 with a BOA agent.

#### 1.7 Contributions

The most important contributions of this thesis are listed below. We elaborate on each contribution in our conclusions in Chapter 11.

#### Contributions

- 1. Introducing a component-based negotiation architecture to systematically explore the space of automated negotiation strategies. (Chapter 3)
- 2. Developing design, evaluation and benchmarking methods for negotiation agents.  $(Appendix\ A\ and\ B)$
- 3. Classifying and comparing acceptance strategies and formulating optimal acceptance strategies. (Chapter 4 and 5)
- 4. Identifying the most effective and accurate learning methods, and determining the best methods to predict their performance. (Chapter 6 and 7)
- 5. Formulating optimal bidding strategies and categorizing concession behavior. (Chapter 8 and 9)
- 6. Quantifying the importance and interactions of the components of a negotiating agent. (Chapter 10)
- 7. Validating the BOA architecture and demonstrating its success in exploring the negotiation space. (Chapter 10 and 11)

#### 1.8 List of Publications

The chapters in this thesis are based on publications in scientific journals and/or peer-reviewed conference proceedings, including the appendices. At the beginning of every chapter, we specify where parts have already been published. The full list is given below.

#### Journal papers

Tim Baarslag, Mark J.C. Hendrikx, Koen V. Hindriks, and Catholijn M. Jonker. Learning about the opponent in automated bilateral negotiation: A comprehensive survey of opponent modeling techniques. *Journal of Artificial Intelligence Research*, Submitted

Raz Lin, Sarit Kraus, Tim Baarslag, Dmytro Tykhonov, Koen Hindriks, and Catholijn M. Jonker. Genius: An integrated environment for supporting the design of generic automated negotiators. *Computational Intelligence*, 30(1):48–70, 2014

Tim Baarslag, Katsuhide Fujita, Enrico H. Gerding, Koen Hindriks, Takayuki Ito, Nicholas R. Jennings, Catholijn Jonker, Sarit Kraus, Raz Lin, Valentin Robu, and Colin R. Williams. Evaluating practical negotiating agents: Results and analysis of the 2011 international competition. *Artificial Intelligence*, 198(0):73 – 103, May 2013

Tim Baarslag, Koen Hindriks, and Catholijn Jonker. Effective acceptance conditions in real-time automated negotiation. *Decision Support Systems*, 60(0):68–77, 2014. Automated Negotiation Technologies and their Applications

## Conference papers

Tim Baarslag, Alexander Dirkzwager, Koen Hindriks, and Catholijn Jonker. The significance of bidding, accepting and opponent modeling in automated negotiation. In 21st European Conference on Artificial Intelligence, 2014

Tim Baarslag, Mark Hendrikx, Koen Hindriks, and Catholijn Jonker. Predicting the performance of opponent models in automated negotiation. In Web Intelligence (WI) and Intelligent Agent Technologies (IAT), 2013 IEEE/WIC/ACM International Joint Conferences on, volume 2, pages 59–66, 2013

Tim Baarslag and Koen V. Hindriks. Accepting optimally in automated negotiation with incomplete information. In *Proceedings of the 2013 International Conference on Autonomous Agents and Multi-agent Systems*, AAMAS '13, pages 715–722, Richland, SC, 2013. International Foundation for Autonomous Agents and Multiagent Systems

Tim Baarslag. Designing an automated negotiator: Learning what to bid and when to stop. In *Proceedings of the 12th International Conference on Autonomous Agents and Multiagent Systems*, AAMAS '13, pages 1419–1420. International Foundation for Autonomous Agents and Multiagent Systems, 2013

#### **Book chapters**

Tim Baarslag, Koen Hindriks, Mark Hendrikx, Alex Dirkzwager, and Catholijn Jonker. Decoupling negotiating agents to explore the space of negotiation strategies. In I. Marsa-Maestre, M.A. Lopez-Carmona, T. Ito, M. Zhang, Q. Bai, and K. Fujita, editors, Novel Insights in Agent-based Complex Automated Negotiation, volume 535 of Studies in Computational Intelligence, pages 61–84. Springer, Japan, 2014

Tim Baarslag, Koen Hindriks, and Catholijn Jonker. Acceptance conditions in automated negotiation. In Takayuki Ito, Minjie Zhang, Valentin Robu, and Tokuro Matsuo, editors, Complex Automated Negotiations: Theories, Models, and Software Competitions, volume 435 of Studies in Computational Intelligence, pages 95–111. Springer Berlin Heidelberg, 2013

Tim Baarslag, Koen Hindriks, and Catholijn Jonker. A tit for tat negotiation strategy for real-time bilateral negotiations. In Takayuki Ito, Minjie Zhang, Valentin Robu, and Tokuro Matsuo, editors, Complex Automated Negotiations: Theories, Models, and Software Competitions, volume 435 of Studies in Computational Intelligence, pages 229–233. Springer Berlin Heidelberg, 2013

Katsuhide Fujita, Takayuki Ito, Tim Baarslag, Koen Hindriks, Catholijn Jonker, Sarit Kraus, and Raz Lin. The second automated negotiating agents competition (ANAC 2011). In Takayuki Ito, Minjie Zhang, Valentin Robu, and Tokuro Matsuo, editors, Complex Automated Negotiations: Theories, Models, and Software Competitions, volume 435 of Studies in Computational Intelligence, pages 183–197. Springer Berlin Heidelberg, 2013

Reyhan Aydoğan, Tim Baarslag, Koen V. Hindriks, Catholijn M. Jonker, and Pınar Yolum. Heuristic-based approaches for CP-nets in negotiation. In Takayuki Ito, Minjie Zhang, Valentin Robu, and Tokuro Matsuo, editors, Complex Automated Negotiations: Theories, Models, and Software Competitions, volume 435 of Studies in Computational Intelligence, pages 113–123. Springer Berlin Heidelberg, 2013

Tim Baarslag, Koen Hindriks, Catholijn M. Jonker, Sarit Kraus, and Raz Lin. The first automated negotiating agents competition (ANAC 2010). In Takayuki Ito, Minjie Zhang, Valentin Robu, Shaheen Fatima, and Tokuro Matsuo, editors, New Trends in Agent-based Complex Automated Negotiations, Series of Studies in Computational Intelligence, pages 113–135, Berlin, Heidelberg, 2012. Springer-Verlag

Tim Baarslag, Mark Hendrikx, Koen Hindriks, and Catholijn Jonker. Measuring the performance of online opponent models in automated bilateral negotiation. In Michael Thielscher and Dongmo Zhang, editors, AI 2012: Advances in Artificial Intelligence, volume 7691 of Lecture Notes in Computer Science, pages 1–14. Springer Berlin Heidelberg, 2012

Tim Baarslag, Koen Hindriks, and Catholijn Jonker. Towards a quantitative concession-based classification method of negotiation strategies. In D. Kinny, J.Y.-j. Hsu, G. Governatori, and A. Ghose, editors, *Agents in Principle, Agents in Practice*, volume 7047 of *Lecture Notes in Computer Science*, pages 143–158, Berlin, Heidelberg, 2011. Springer Berlin Heidelberg

#### Workshop papers

Tim Baarslag, Rafik Hadfi, Koen Hindriks, Takayuki Ito, and Catholijn Jonker. Optimal non-adaptive concession strategies with incomplete information. In *Proceedings of The Seventh International Workshop on Agent-based Complex Automated Negotiations (ACAN 2014)*, 2014

Tim Baarslag. Accepting optimally in automated negotiation with incomplete information. In *Proceedings of the 25th Benelux Conference on Artificial Intelligence*, 2013

Tim Baarslag, Koen Hindriks, Mark Hendrikx, Alex Dirkzwager, and Catholijn Jonker. Decoupling negotiating agents to explore the space of negotiation strategies. In Proceedings of The Fifth International Workshop on Agent-based Complex Automated Negotiations (ACAN 2012), 2012

Tim Baarslag, Koen Hindriks, Mark Hendrikx, Alex Dirkzwager, and Catholijn Jonker. Decoupling negotiating agents to explore the space of negotiation strategies. In *Proceedings of the 24th Benelux Conference on Artificial Intelligence*, 2012

Tim Baarslag, Koen Hindriks, and Catholijn Jonker. Acceptance conditions in automated negotiation. In Patrick De Causmaecker, Joris Maervoet, Tommy Messelis, Katja Verbeeck, and Tim Vermeulen, editors, *Proceedings of the 23rd Benelux Conference on Artificial Intelligence*, pages 363–365, 2011

Tim Baarslag, Koen Hindriks, and Catholijn Jonker. Acceptance conditions in automated negotiation. In *Proceedings of ICT.Open 2011*, 2011

# 2

# BACKGROUND

In this chapter, we discuss briefly the background and related work in automated negotiation. We begin with definitions of the key aspects of automated negotiation, such as the negotiation domain, the protocol, and the preferences. We discuss what it means for a negotiating agent to employ a negotiation strategy and we highlight several prime examples of existing negotiation strategies. We also discuss a number of high-level negotiation architectures and how they can assist in exploring the negotiation strategy space. We focus specifically on the three components we distinguish in the Chapter 1, namely the various ways in which current negotiation strategies bid, learn, and accept.

We conclude the background chapter by describing several methodologies for evaluating and comparing negotiation strategies and components. Among our discussed evaluation methods are *performance* and *accuracy* measures, agent competitions, and analytical software to assess the outcome of the negotiation.

This chapter is based on the following publications:

Tim Baarslag, Mark J.C. Hendrikx, Koen V. Hindriks, and Catholijn M. Jonker. Learning about the opponent in automated bilateral negotiation: A comprehensive survey of opponent modeling techniques. *Journal of Artificial Intelligence Research*, Submitted

Tim Baarslag, Koen Hindriks, and Catholijn Jonker. A tit for tat negotiation strategy for real-time bilateral negotiations. In Takayuki Ito, Minjie Zhang, Valentin Robu, and Tokuro Matsuo, editors, Complex Automated Negotiations: Theories, Models, and Software Competitions, volume 435 of Studies in Computational Intelligence, pages 229–233. Springer Berlin Heidelberg, 2013

Tim Baarslag, Katsuhide Fujita, Enrico H. Gerding, Koen Hindriks, Takayuki Ito, Nicholas R. Jennings, Catholijn Jonker, Sarit Kraus, Raz Lin, Valentin Robu, and Colin R. Williams. Evaluating practical negotiating agents: Results and analysis of the 2011 international competition. *Artificial Intelligence*, 198(0):73 – 103, May 2013

Raz Lin, Sarit Kraus, Tim Baarslag, Dmytro Tykhonov, Koen Hindriks, and Catholijn M. Jonker. Genius: An integrated environment for supporting the design of generic automated negotiators. *Computational Intelligence*, 30(1):48–70, 2014

Tim Baarslag, Koen Hindriks, Mark Hendrikx, Alex Dirkzwager, and Catholijn Jonker. Decoupling negotiating agents to explore the space of negotiation strategies. In I. Marsa-Maestre, M.A. Lopez-Carmona, T. Ito, M. Zhang, Q. Bai, and K. Fujita, editors, *Novel Insights in Agent-based Complex Automated Negotiation*, volume 535 of *Studies in Computational Intelligence*, pages 61–84. Springer, Japan, 2014

Tim Baarslag, Koen Hindriks, and Catholijn Jonker. Towards a quantitative concession-based classification method of negotiation strategies. In D. Kinny, J.Y.-j. Hsu, G. Governatori, and A. Ghose, editors, *Agents in Principle, Agents in Practice*, volume 7047 of *Lecture Notes in Computer Science*, pages 143–158, Berlin, Heidelberg, 2011. Springer Berlin Heidelberg

Tim Baarslag and Koen V. Hindriks. Accepting optimally in automated negotiation with incomplete information. In *Proceedings of the 2013 International Conference on Autonomous Agents and Multi-agent Systems*, AAMAS '13, pages 715–722, Richland, SC, 2013. International Foundation for Autonomous Agents and Multiagent Systems

Tim Baarslag, Koen Hindriks, Catholijn M. Jonker, Sarit Kraus, and Raz Lin. The first automated negotiating agents competition (ANAC 2010). In Takayuki Ito, Minjie Zhang, Valentin Robu, Shaheen Fatima, and Tokuro Matsuo, editors, New Trends in Agent-based Complex Automated Negotiations, Series of Studies in Computational Intelligence, pages 113–135, Berlin, Heidelberg, 2012. Springer-Verlag

#### 2.1 Introduction

Negotiation is a common and important process for making decisions and resolving conflicts. People encounter negotiation situations everywhere, from specific situations such as job negotiations and hostage crises situations [147] to more general situations such as resource and task allocation mechanisms [222, 227, 234], conflict resolution mechanisms [63, 273], and decentralized information services [149, 240].

In recent years, the fact that negotiation covers many aspects of our lives has led to an increasing focus on the design of *automated* negotiators; i.e., autonomous agents capable of negotiating with other agents in a specific environment [123, 149]. This interest has been growing since the beginning of the 1980s with the work of early adopters such as Smith's Contract Net Protocol [234], Sycara's PERSUADER [241, 239], Robinson's OZ [209], and the work by Rosenschein [215] and Klein [140].

In this chapter, we discuss briefly the background and related work in automated negotiation. We will begin with definitions of the basic terminology used in this field in Section 2.2. In the subsequent section (2.3), we discuss several prime examples of existing negotiation strategies and their architecture. In Section 2.4 we discuss several ways of evaluating negotiation strategies.

# 2.2 Terminology

The defining elements of a bilateral negotiation are depicted in Figure 2.1. A bilateral automated negotiation concerns a negotiation between two agents, usually called A and B. The party that is negotiated with is also called the partner or opponent.

The negotiation setting consists of the negotiation protocol – the rules of encounter –, the negotiating agents, and the negotiation scenario. The negotiation takes place in a negotiation domain, which specifies all possible outcomes (the so-called outcome space). Furthermore, every agent in the scenario has a preference profile, which expresses the preference relations between the possible outcomes. Together, this defines the negotiation scenario that takes place between the agents. The negotiation scenario and protocol specify the possible actions an agent can perform in a given negotiation state.

## 2.2.1 Negotiation Domain

The negotiation domain – or outcome space – is denoted by  $\Omega$  and defines the set of possible negotiation outcomes. The domain size is the number of possible outcomes  $|\Omega|$ . A negotiation domain consists of one or more issues, which are the main resources or considerations that need to be resolved through negotiation; for

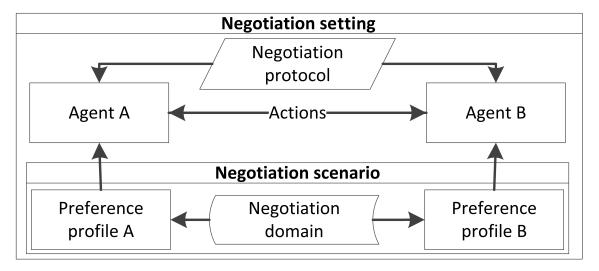


Figure 2.1: Overview of the defining elements of an automated bilateral negotiation.

example, the price or the color of a car that is for sale. Issues are also sometimes referred to as attributes, but we reserve the latter term for *opponent attributes*, which are properties that may be useful to model to gain an advantage in a negotiation.

To reach an agreement, the agents must settle on a specific alternative or value for each negotiated issue. That is, an agreement on n issues is an outcome that is accepted by both parties of the form  $\omega = \langle \omega_1, \ldots, \omega_n \rangle$ , where  $\omega_i$  denotes a value associated with the *i*th issue. We will focus mainly on settings with a finite set of discrete values per issue. A partial agreement is an agreement on a subset of the issues. We say that an outcome space defined by a single issue is a single-issue negotiation, and a multi-issue negotiation otherwise.

## 2.2.2 Negotiation Protocol

A negotiation protocol fixes the rules of encounter [214], specifying which actions each agent can perform at any given moment. Put another way, it specifies the admissible negotiation moves. There are a number of bilateral negotiation protocols. We do not aim to provide a complete overview of all protocols, instead we refer to Lomuscio et al. [169] for an overview of high-level parameters used to classify them, and to Marsa-Maestre et al. [173] for guidelines on how to choose the most appropriate protocol to a particular negotiation problem.

An often used negotiation protocol in bilateral automated negotiation is the alternating offers protocol [190, 217]. This protocol dictates that the two negotiating agents propose outcomes, also called bids or offers, in turns. That is, the agents create a bidding history: one agent proposes an offer, after which the other agent proposes a counter-offer, and this process is repeated until the negotiation is finished, for example by time running out, or by one of the parties accepting.

We use the alternating offers protocol throughout this thesis because of its simplicity, and moreover, it is a protocol which is widely studied and used in the literature, both in game-theoretic and heuristic settings (a non-exhaustive list includes [83, 149, 151, 189, 190]).

An important feature that differentiates protocols is their usage and definition of the *deadline* of a negotiation. The *deadline* of a negotiation refers to the time before which an agreement must be reached to achieve an outcome better than the best alternative to a negotiated agreement [202]. Each agent can have its own private deadline, or the deadline can be shared among the agents. The deadline may be specified as a maximum number of rounds [235], or alternatively as a real-time target. Note that when the negotiation happens in real time, the time required to reach an agreement depends on the deliberation time of the agents (i.e., the amount of computation required to evaluate an offer and produce a counter offer).

As in [82, 229], we supplement the alternating-offers protocol with a common global real time line, represented here by  $\mathcal{T} = [0, D]$ . We stipulate that the deadline has been reached when t = D, at which moment both agents receive utility 0.

We represent by  $x_{A\to B}^t$  the negotiation outcome proposed by agent A to agent B at time t. A negotiation thread or negotiation trace (cf. [75, 229]) between two agents A and B at time  $t \in \mathcal{T}$  is defined as a finite sequence

$$H_{A \leftrightarrow B}^t := \left(x_{p_1 \to p_2}^{t_1}, x_{p_2 \to p_3}^{t_2}, x_{p_3 \to p_4}^{t_3}, \dots, x_{p_n \to p_{n+1}}^{t_n}\right),$$

where

- 1. The offers are ordered over time  $\mathcal{T}$ :  $t_k \leq t_l$  for  $k \leq l$ .
- 2. The offers are alternating between the agents:  $p_k = p_{k+2} \in \{A, B\}$  for all k.
- 3. All  $t_i$  represent instances of time  $\mathcal{T}$ , with  $t_n \leq t$ ,
- 4. The agents exchange complete offers:  $x_{p_k \to p_{k+1}}^{t_k} \in \Omega$  for  $k \in \{1, \dots, n\}$ .

Additionally, the last element of  $H_{A\leftrightarrow B}^t$  may be equal to one of the particles  $\{Accept, End\}$ . We will say a negotiation thread is *active* if this is not the case.

When agent A receives an offer  $x_{B\to A}^t$  from agent B sent at time t, it has to decide at a later time t'>t whether to accept the offer, or to send a counter-offer  $x_{A\to B}^{t}$ . Given a negotiation thread  $H_{A\leftrightarrow B}^t$  between agents A and B, we can express the action performed by A with a decision function [82, 229]. The resulting action is used to extend the current negotiation thread between the two agents. If the agent does not accept the current offer, and the deadline has not been reached, it will prepare a counter-offer by using a negotiation strategy or tactic to generate new values for the negotiable issues (see Section 2.3).

Various alternative versions of the alternating offers protocol have been used in automated negotiation, extending the default protocol, and imposing additional constraints; for example, in a variant called the *monotonic concession protocol* [186,

214, agents are required to initially disclose information about their preference order associated with each issue and the offers proposed by each agent must be a sequence of concessions, i.e.: each consecutive offer has less utility for the agent than the previous one. Other examples are the three protocols discussed by Fatima et al. [80] that differ in the way the issues are negotiated: simultaneously in bundles, in parallel but independently, and sequentially. The first alternative is shown to lead to the highest quality outcomes. A final example is relevant for our work in Chapter 9 on optimal concession curves, namely a protocol in which only *one* offer can be made. In such a situation, the negotiation can be seen as an instance of the ultimatum game, in which a player proposes a deal that the other player may only accept or refuse [233]. In [221], a similar bargaining model is explored as well; that is, models with one-sided incomplete information and one sided offers. It investigates the role of confrontation in negotiations and uses optimal stopping is to decide whether or not to invoke conflict. The setting of Chapter 9 can also be found in [3], which presents an alternating offer protocol for bilateral bargaining with imperfect information and deadline constraints.

#### 2.2.3 Preference Profiles

Negotiating agents are assumed to have a preference profile, which is a preference  $order \geq$  that ranks the outcomes in the outcome space. Together with the domain they make up the negotiation scenario.

An outcome  $\omega_1$  is said to be weakly preferred over an outcome  $\omega_2$  if  $\omega_1 \geq \omega_2$ . If in addition  $\omega_2 \not\geq \omega_1$ , then  $\omega_1$  is strictly preferred over  $\omega_2$ , denoted  $\omega_1 > \omega_2$ . An agent is said to be indifferent between two outcomes if  $\omega_1 \geq \omega_2$  and  $\omega_2 \geq \omega_1$ . In that case, we also say that these outcomes are equally valued. An indifference curve or iso-curve is a set of outcomes that are equally valued by an agent. In a total preference order, one outcome is always (weakly) preferred over the other outcome for any outcome pair, which means there are no undefined preference relations. Finally, an outcome  $\omega$  is Pareto optimal if there exists no outcome  $\omega'$  that is preferred by an agent without making another agent worse off [202]. For two players A and B with respective preference orders  $\geq_A$  and  $\geq_B$ , this means that there is no outcome  $\omega'$  such that:

$$(\omega'>_A\omega\wedge\omega'\geq_B\omega)\vee(\omega'>_B\omega\wedge\omega'\geq_A\omega)\,.$$

An outcome that is Pareto optimal is also said to be *Pareto efficient*. When an outcome is not Pareto efficient, there is potential, through re-negotiation, to reach a more preferred outcome for at least one of the agents without reducing the value for the other.

A preference profile may be specified as a list of ordering relations, but it is more common in literature to express the agent's preferences by a *utility function*. A utility function assigns a utility value to every possible outcome, where a higher value means the outcome is more preferred. Some learning techniques make additional

assumptions about the structure of the utility function [133], the most common being that the utility of a multi-issue outcome is calculated by means of a linear additive function that evaluates each issue separately [133, 202, 203]. Hence, the contribution of every issue to the utility is linear and does not depend on the values of other issues. The utility  $u(\omega)$  of an outcome  $\omega = \langle \omega_1, \ldots, \omega_n \rangle \in \Omega$  can be computed as a weighted sum from evaluation functions  $e_i(\omega_i)$  as follows:

$$u(\omega) = \sum_{i=1}^{n} w_i \cdot e_i(\omega_i), \qquad (2.1)$$

where the  $w_i$  are normalized weights (i.e.  $\sum w_i = 1$ ). Linear additive utility functions make explicit that different issues can be of different importance to a negotiating agent and can be used to efficiently calculate the utility of a bid at the cost of expressive power, as they cannot represent interaction effects (or dependencies) between issues.

A common alternative is to make use of non-linear utility functions to capture more complex relations between offers at the cost of additional computational complexity. Examples of this type of work can be found in [118, 139, 170, 210], where multiple inter-dependent issues are considered, with very large utility spaces as a result.

In our setting, both the domain and preferences stay fixed during a single negotiation encounter, but while the domain is common knowledge to the negotiating parties, the preferences of each player is private information. This means that the players do not have access to the utility function of the opponent. In more detail, even the opponent's orderings of the issues are unknown, and the agents are not provided with any prior distribution over the utility functions. However, the players can attempt to learn during the negotiation encounter.

The preference profile of an agent may also specify a reservation value. The reservation value is the minimal utility that the agent still deems an acceptable outcome. That is, the reservation value is equal to the utility of the best alternative to no agreement. A bid with a utility lower than the reservation value should not be offered or accepted by any rational agent. In a single-issue domain, the negotiation is often about the price P of a good [75, 82, 269, 270]. In that case, agent A and B usually take the roles of buyer B and seller S, and their reservation values are specified by their reservation prices  $RP_B$  and  $RP_S$ .  $RP_B$  denotes the highest price a buyer is willing to pay, while  $RP_S$  is the lowest price at which a seller is willing to sell.

The negotiator's nearness to a deadline is only one example of time pressure [51], which is defined as a negotiator's desire to end the negotiation quickly [198]. Another way to model time pressure is to supplement the negotiation scenario with a discount factor. Let d in [0,1] be the discount factor and let t in [0,1] be the current normalized time. We compute the discounted utility  $u^d(\omega)$  from the undiscounted utility  $u(\omega)$  as follows:

$$u^{d}(\omega) = u(\omega) \cdot d^{t}. \tag{2.2}$$

If d = 1, the utility is not affected by time, and such a scenario is considered to be undiscounted, while if d is very small, there is high pressure on the agents to reach an agreement. Note that discount factors are part of the scenario, are known to both agents and are always symmetric (i.e. d always has the same value for both agents).

The reasons for having deadlines and discount factors are both pragmatic and to make the negotiation more interesting from a theoretical perspective. Without a deadline or discount factor, the negotiators have no incentive to accept an offer, and so the negotiation might go on forever. Also, with unlimited time an agent may simply try a large number of proposals to learn the opponent's preferences. In addition, as opposed to having a fixed number of rounds, both the discount factor and deadline are measured in real time. This, in turn, introduces another factor of uncertainty since it is now unclear how many negotiation rounds there will be, and how much time an opponent requires to compute a counter offer. Also, this computational time will typically change depending on the size of the outcome space.

#### 2.2.4 Outcome Spaces

A useful way to visualize the preferences of both players simultaneously is by means of an outcome space plot (Figure 2.2). The axes of the outcome space plot represent the utilities of player A and B, and every possible outcome  $\omega \in \Omega$  maps to a point  $(u_A(\omega), u_B(\omega))$ . The line that connects all of the Pareto optimal agreements is the Pareto frontier.

Note that the visualization of the outcome space together with the Pareto frontier is only possible from an *external* point of view. In particular, the agents themselves are not aware of the opponent utility of bids in the outcome space and do not know the location of the Pareto frontier.

From Figure 2.2 we can immediately observe certain characteristics of the negotiation scenario. For example, the domain size, whether the bids are spread out over the domain, and the relative occurrence of Pareto optimal outcomes.

One important measure is the *bid distribution*, which is defined as the mean distance to the Pareto frontier. A scenario with a high bid distribution has a high percentage of outcomes far from the Pareto frontier. This is defined formally as:

distribution(
$$\Omega$$
) =  $\sum_{\omega \in \Omega} \frac{\min_{p \in \Omega_P} d(\omega, p)}{|\Omega|}$ , (2.3)

where  $\Omega_P \subseteq \Omega$  is the set of Pareto efficient possible outcomes.

There are a number of special outcomes in the outcome space. Of course, the best result would be the outcome  $\overline{\omega}$  at which both parties would receive their maximum utility. This would lead to complete satisfaction of both parties, but unfortunately, this is usually not a possible outcome.

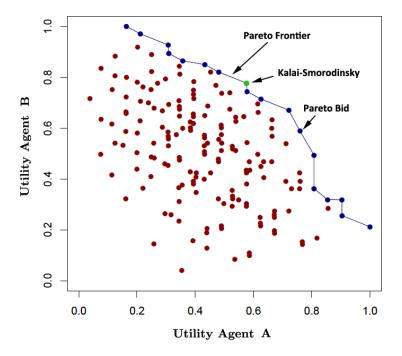


Figure 2.2: A typical example of an outcome space between agents A and B.

There are also a number of definitions for what constitutes a *fair outcome* for both players [202]. The *Nash solution* is defined as the outcome that maximizes the product of the utilities of agents A and B:

$$\omega_{\text{Nash}} = \max_{\omega \in \Omega} u_A(\omega) \cdot u_B(\omega). \tag{2.4}$$

An alternative is the *Kalai-Smorodinsky solution*, which is defined as:

$$\omega_{\text{Kalai}} = \min_{\omega \in \Omega} \left( \frac{u_A(\overline{\omega})}{u_B(\overline{\omega})} - \frac{u_A(\omega)}{u_B(\omega)} \right). \tag{2.5}$$

The opposition of the negotiation scenario is determined by the minimum distance from the Kalai-Smorodinsky solution to the point  $\overline{\omega}$ . Formally:

opposition(
$$\Omega$$
) =  $d(\omega_{\text{Kalai}}, \overline{\omega})$  (2.6)

where  $\Omega$  is the set of all possible outcomes, and  $d(\omega_1, \omega_2)$  gives the Euclidean distance between two points  $\omega_1, \omega_2$  in the outcome space, as defined in Eq. (2.7).

$$d(\omega_1, \omega_2) = \sqrt{(u_A(\omega_1) - u_A(\omega_2))^2 + (u_B(\omega_1) - u_B(\omega_2))^2},$$
 (2.7)

<sup>&</sup>lt;sup>1</sup>There are various ways to define the opposition of a scenario (see [134]), but as in [113], we will employ a definition based on distance measures throughout the thesis. Another popular definition is: opposition( $\Omega$ ) =  $\min_{\omega \in \Omega} d(\omega, \overline{\omega})$ 

When a gain for one party can be achieved only at a loss for the other party (i.e., when the preferences are *conflicting*), the negotiation scenario is said to be *competitive*, or to have *strong opposition*. Conversely, in a *cooperative* scenario (or: a scenario with *weak opposition*), both parties achieve either losses or gains simultaneously.

## 2.3 Negotiating Strategies

A negotiating agent employs a negotiation strategy to determine its action in a given negotiation state. Research on general agent negotiators has given rise to a broad variety of negotiation strategies that have already been established both in literature and in implementations, (e.g. [57, 75, 76, 117, 125, 166]). The strategies of the agents usually vary from equilibrium strategies in a game theoretical setting to more heuristic approaches. Here we focus in particular on self-interested, boundedly rational agents that are able to conduct bilateral negotiations with incomplete information (following the classification of [169]).

Examples of such general agent negotiators in the literature include, among others: Zeng and Sycara [270], who introduce a generic agent called *Bazaar*; Faratin et al. [76], who propose an agent that is able to make trade-offs in negotiations and is motivated by maximizing the joint utility of the outcome (that is, the agents are utility maximizers that seek Pareto-optimal agreements); Karp et al. [128], who take a game-theoretic view and propose a negotiation strategy based on game-trees; Jonker et al. [125], who propose a concession oriented strategy called *ABMP*; and Lin et al. [165], who propose an agent negotiator called *QOAgent*.

The ANAC competition that we hosted brought forth an additional 60 advanced negotiation strategies (see Appendix B on ANAC and Appendix C–F for agent descriptions). Notable ANAC agent strategies include: Agent K [131, 132], which calculates its target utility based on the average and variance of previous bids and employs a sophisticated acceptance strategy; IAMHaggler [261, 263, 258], which uses Gaussian process regression technique to predict the opponent's behavior; CUHK Agent [103, 102], which adaptively adjusts its acceptance threshold based on domain and opponent analysis; OMAC Agent [55, 54, 56, 53], which models the opponent using wavelet decomposition and cubic smoothing spline; The Fawkes, which combines the best bidding, learning, and accepting strategy components; and finally, Meta-Agent [115, 116], which, for any given negotiation domain, dynamically selects the most successful ANAC agent to produce an offer.

In Chapter 3, we introduce a component-based architecture for negotiating agents, so we start by describing literature that investigates and evaluates such components. There are two categories of relevant work we highlight here: literature detailing the architecture of a negotiating agent's strategy (Section 2.3.1); and work that explores and combines a set of negotiation strategy components to find better strategies (Section 2.3.2).

Our component-based architecture consists of three basic components: a bidding strategy, which determines which concession should be made in a negotiation state; an acceptance strategy, which is used by an agent to determine whether an opponent's offer should be accepted; and optionally an opponent model, which can be used both by the bidding strategy and acceptance strategy to reach a better outcome by exploiting knowledge about the opponent. We provide some background on each of the components in Section 2.3.3–2.3.5.

#### 2.3.1 Architecture of Negotiation Strategies

To our knowledge, there is little work in literature describing the generic components of a negotiation strategy architecture, at a similar level of detail as our BOA architecture, which is outlined in Chapter 3. For example, Bartolini et al. [33] and Dumas et al. [68] treat the negotiation strategy as a singular component.

Jonker et al. [125] present an agent architecture for multi attribute negotiation, where each component represents a specific process within the behavior of the agent, e.g.: attribute evaluation, bid utility determination, utility planning, and attribute planning. There are some similarities between the two architectures; for example, the utility planning and attribute planning component correspond to the bidding strategy component in our architecture. In contrast to our work however, Jonker et al. focus on tactics for finding a counter offer and do not discuss acceptance strategies. The fact that our architecture allows this, makes it possible to find better strategies to accept (see Chapter 4 and 5).

Ashri et al. [6] introduce a general architecture for negotiation agents, discussing components that resemble our architecture; components such as a proposal evaluator and response generator resemble an acceptance condition and bidding strategy respectively. However, the negotiation strategy is described from a BDI-agent perspective (in terms of motivation and mental attitudes).

Hindriks et al. [110] introduce an architecture for negotiation agents in combination with a negotiation system architecture. Parts of the agent architecture correspond to our architecture, but they treat the acceptance strategy and bidding strategy as a singular component, and their focus is primarily on how the agent framework can be integrated into a larger system.

# 2.3.2 Negotiation Strategy Space Exploration

There are various ways to explore the automated negotiation strategy space by combining a set of negotiation strategies.

Faratin et al. [75] analyze the performance of pure negotiation tactics on single issue domains in a bilateral negotiation setting. The decision function of the pure tactic

is then treated as a component around which the full strategy is built. While they discuss how tactics can be linearly combined, the performance of the combined tactics is not analyzed.

Some authors use genetic algorithms to automatically combine certain tactics or strategies. This approach is different to how we combine components using the BOA framework, however they do share certain traits, as they view a strategy consisting of different components and combine them in order to produce a better performing strategy. For example, Matos et al. [177] employ a set of baseline negotiation strategies that are time dependent, resource dependent, and behavior dependent [75], all with varying parameters. The negotiation strategies are encoded as chromosomes and combined linearly, after which they are used by a genetic algorithm to analyze the effectiveness of the strategies. The fitness of an agent is its score in a negotiation competition. This approach analyzes acceptance criteria that only specify a utility interval of acceptable values, and hence do not take time into account. The agents also do not employ explicit opponent modeling.

Eymann [70] also uses genetic algorithms with more complex negotiating strategies, evolving six parameters that influence the bidding strategy. The genetic algorithm uses the current negotiation strategy of the agent and the opponent strategy with the highest average income to create a new strategy, similar to other genetic algorithm approaches (see Beam and Segev [34] for a discussion of genetic algorithms in automated negotiation). The genetic algorithm approach mainly treats the negotiation strategy optimization as a search problem in which the parameters of a small set of strategies are tuned by a genetic algorithm. In Chapter 3, we analyze a more complex space of newly developed negotiation strategies, as our pool of surveyed negotiation strategies consists of strategies introduced in the ANAC competition, as well as the strategies discussed by Faratin et al. (see Section 2.3.3). Furthermore, our work combines different *components* instead of complete strategies or strategy parameters and also investigates the importance of particular components (see Chapter 10).

Ros and Sierra obtain promising results in [213] with a negotiation strategy that combines two components: a concession based strategy (either time-based or behavior-based [75]) that decreases a utility threshold to achieve an agreement, and a trade-off strategy [76] that searches for a satisfactory proposal. Our work in this thesis differs with Sierra et al. as we consider a much wider array of agents of which we are able to change the opponent model as well.

Finally, Ilany and Gal [115, 116] take the approach of selecting the best strategy from a predefined set of agents, based on the characteristics of a domain. Through machine learning this agent is optimized to choose the best strategy for that particular domain. The difference with our work is that they combine whole strategies, whereas the BOA architecture combines the *components* of strategies. Our contribution is to define and implement an architecture that allows to easily vary all main components of a negotiating agent. Especially in Chapter 10, we study the effects of a much larger group of state of the art negotiation components than has been done before.

Another way to explore the space of negotiation strategies is to classify them according to their behavior. We do so in Chapter 8, in which we present a new classification method for negotiation strategies, based on their pattern of concession making. This chapter is inspired by ideas presented in [152] (of which parts originally appeared in unpublished work by Kersten in 2005). In [152], four dual negotiation orientations are distinguished, depending on the negotiator's own orientation and that of the negotiating partner. Both orientations can be either competitive or cooperative, leading to four different labels: Competitor, Yielder, Exploiter, and Cooperator. In Chapter 8, we re-use these labels to name the stance of a negotiator against different kinds of opponents. However in our work, the negotiators are assumed to have different responses to different observed behavior by the other party. Therefore, instead of the negotiator having one particular stance during the negotiation, the position of the negotiators can change in response to the competitiveness of the opponent. For example, a negotiator may be both an Exploiter (against a Cooperator), and a Yielder (against a Competitor). The negotiator would then be called an *Inverter*, as he takes on the reverse role of his opponent.

In [168], a classification scheme is given for electronic commerce negotiation, including characteristics of the negotiating agents. It is argued that agents can act in a self-interested way, or altruistically, or strike a balance in between. This choice is then seen as a component of the bidding strategy of the agent, which ultimately decides how and when to place offers, or when to withdraw, etc. Although the paper makes this distinction in bidding characteristics, it does not provide a definition or a way to quantify them.

Thomas [244] defines five conflict—handling modes that can be applied to negotiation: competing, collaborating, compromising, avoiding, and accommodating. Similar to our work in Chapter 8, the classification method uses two underlying dimensions. However, the underlying dimensions are different, namely: assertiveness (attempting to satisfy one's own concerns), and cooperativeness (attempting to satisfy other's concerns). This classification method is phrased in qualitative, intentional terms of the conflict-handler. Similarly, Zachariassen [268] distinguishes negotiation strategies into two strategy types: distributive and integrative. This description also focuses on the approach used by the negotiators. Our work has a different focus from both papers, centering around quantitative negotiation characteristics in response to agents having either high and low concession rates. Furthermore, we do not classify negotiation strategies in a binary way (either cooperative or non-cooperative), but we employ a continuous spectrum in our approach to classify the full space of negotiation strategies.

# 2.3.3 Bidding Strategies

The bidding strategy, also called negotiation tactic or concession strategy, is usually a complex strategy component. Two types of negotiation tactics are very common:

time-dependent tactics and behavior-dependent tactics. Each tactic uses a decision function, which maps the negotiation state to a target utility. Next, the agent can search for a bid with a utility close to the target utility and offer this bid to the opponent.

#### Time-dependent tactics

Functions which return an offer solely based on time are called *time-dependent tactics*. The standard time-dependent strategy calculates a target utility u(t) at every turn, based on the current time t. Perhaps the most popular time-based decision function can be found in [75, 83], which, depending on the current normalized time  $t \in [0, 1]$ , makes a bid with utility closest to

$$u(t) = P_{min} + (P_{max} - P_{min}) \cdot (1 - F(t)), \tag{2.8}$$

where

$$F(t) = k + (1 - k) \cdot t^{1/e}$$
.

The constants  $P_{\min}$ ,  $P_{\max} \in [0,1]$  control the range of the proposed offers, and  $k \in [0,1]$  determines the value of the first proposal. For 0 < e < 1, the agent concedes only at the end of the negotiation and is called *Boulware*. If  $e \ge 1$ , the function concedes quickly to the reservation value, and the agent is then called a *Conceder*.

For k = 0 and e = 1, we obtain a very simple conceding tactic called *Conceder Linear*. It reduces equation (2.8) to

$$u(t) = P_{\min} + (P_{\max} - P_{\min}) \cdot (1 - t),$$

so that the agent linearly reduces its demanded utility from  $P_{\text{max}}$  to  $P_{\text{min}}$  as time passes.

In many of our experiments in later chapters, we set k = 0, and  $P_{\text{max}}$ ,  $P_{\text{min}}$  are respectively set to the maximum and minimum utility that can be obtained in the negotiation scenario. The specification of these strategies given in [75, 83] does not involve any opponent modeling; that is, given the target utility, a random bid is offered with a utility closest to it. Time-dependent tactics accept if and only if the opponent's bid is better than the target utility.

#### Baseline tactics

The Hardliner strategy (also known as take-it-or-leave-it, sit-and-wait [5] or Hard-ball [156]) can be viewed as an extreme type of time-dependent tactic. This strategy simply makes a bid of maximum utility for itself and never concedes, and is therefore the most competitive strategy that can be implemented.

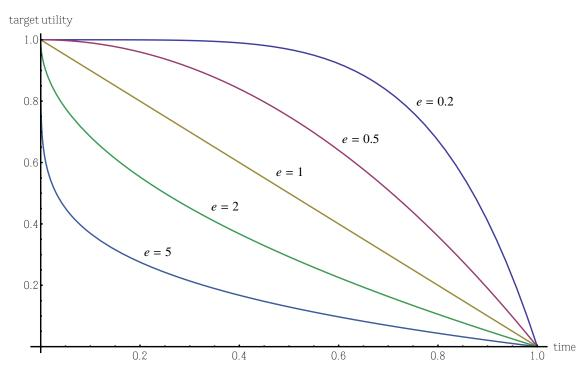


Figure 2.3: Target utility through time of time-dependent tactics with concession factor  $e \in \{0.2, 0.5, 1, 2, 5\}$ .

Random Walker (also known as the Zero Intelligence strategy [96]) generates random bids and thus provides the extreme case of a maximally unpredictable opponent. Because of its limited capabilities, it can also serve as a useful baseline strategy when testing the efficacy of other negotiation strategies.

#### Behavior-dependent tactics

Faratin et al. introduce a well-known set of behavior-dependent tactics or imitative tactics in [75]. The most well-known example of a behavior-dependent tactic is the Tit for Tat strategy, which tries to reproduce the opponent's behavior of the previous negotiation rounds by reciprocating the opponent's concessions. Thus, Tit for Tat is a strategy of cooperation based on reciprocity [8].

Tit for Tat has been applied and found successful in many other games, including the Iterated Prisoner's Dilemma game [9]. It is considered to be a very robust strategy, mainly because of the following three features:

- 1. It is never the first to defect (i.e., it plays nice as long as the the opponent plays nice as well);
- 2. It can be provoked into retaliation by a defection of the opponent;
- 3. However, it is forgiving after just one act of retaliation.

In total three tactics are defined: Relative Tit for Tat, Random Absolute Tit for Tat, and Averaged Tit for Tat. The Relative Tit for Tat agent mimics the opponent in a percentage-wise fashion by proportionally replicating the opponent's concession that was performed  $\delta \geq 1$  steps ago. The decision function of Relative Tit for Tat is as follows:

$$x_{a\to b}^{t_{n+1}}[j] = \min(\max(\frac{x_{b\to a}^{t_{n-2\delta}}[j]}{x_{b\to a}^{t_{n-2\delta+2}}[j]}x_{a\to b}^{t_{n-1}}[j], min_j^a), max_j^a)$$
(2.9)

The formula specifies the value for each issue j for the next bid for the opponent  $x_{a\to b}^{t_{n+1}}$  at time step  $t_{n+1}$ , and depends on the previous opponent offers  $x_{b\to a}^{t_{n-2}\delta}[j]$  and  $x_{b\to a}^{t_{n-2}\delta+2}[j]$  in proportion to its own previous offer  $x_{b\to a}^{t_{n-1}}[j]$ . The min and max functions are used to ensure that the value of each issue stays within the acceptable range. The main weakness of the decision function is that a percentage concession by the opponent on a specific issue is in general unequal in utility compared to the same concession by the agent.

The standard *Tit for Tat* strategies from [75] do not employ any learning methods, but this work has been subsequently extended by the *Nice Tit for Tat agent* [29] and the *Nice Mirroring Strategy* [106]. These strategies achieve more effective results by combining a simple *Tit for Tat* response mechanism with learning techniques to propose offers closer to the Pareto frontier. These approaches can be viewed as simple examples of the ideas we explore in Section 3, where we study arbitrary combinations of concession strategies with learning methods.

### 2.3.4 Acceptance Strategies

All negotiation agent implementations have to deal with the question of when to accept. In many cases, the agent accepts a proposal when the value of the offered contract is higher than the offer it is ready to send out at that moment in time. This is a significant case, in which the bidding strategy effectively dictates the acceptance strategy. Examples include the time-dependent negotiation strategies defined in [213] (e.g. the Boulware and Conceder tactics). The same principle is used in the equilibrium strategies of [83] and for the Trade-off agent [76]. Agent K [131] employs a more sophisticated method to decide when to accept. Its acceptance strategy (or acceptance mechanism) is based on the mean and variance of all received offers. It then tries to determine the best offer it might receive in the future and sets its proposal target accordingly. We refer to the agent descriptions in C.1 and D.1 in the Appendix for more descriptions of acceptance strategies.

We treat acceptance mechanism design in more detail in Chapter 4, where we present a model for accepting offers and where we compare state-of-the-art acceptance conditions of a large set of negotiation strategies. Our negotiation model builds upon the model of [229], where one specific acceptance condition is studied. We take a more general approach in Chapter 4 and Chapter 5, in which the agent utilizes a generic acceptance mechanism where the current time and the entire bidding history is considered.

We only consider the alternating offers protocol in this thesis, but there are multiple other accepting strategies available for other methods of reaching an agreement. In a multi-party setting, the problem of when to accept is more complex, as the outside options become dynamic; however, the presence of a mediator can reduce some of the complexity by taking over the role of finding acceptable agreements, for example through letting the agents vote on whether a proposed contract is acceptable [139]. It may then be sufficient for an agent to simply accept anything above its reservation value. In the same way, when richer protocols are employed (e.g., when communication is possible, for instance in persuasive, or argumentationbased negotiation [201, 240]), the acceptance dilemma may be easier to resolve, as agents have more knowledge about the acceptability of offers. Lastly, in traditional negotiation protocols such as alternating offers, once a contract is settled upon, it is binding. However, a more general approach is to allow decommitment, i.e. backing out of the negotiation after finding a superior option elsewhere, usually at the cost of a penalty [223]. This requires complex acceptance strategies for committing and decommitting to agreements in a concurrent way, which has recently opened up new research in this area [143, 259, 262].

#### **Optimal Stopping**

When we move from real-time negotiation to round-based negotiations, it becomes possible to adopt *optimal* acceptance strategies through backward inductive reasoning; the most well-known solution being that agreement is reached immediately in the first round [217]. In a real-time setting, it is generally unknown when the last offer has been made, and this makes it difficult to find optimal acceptance conditions for this setting.

In Chapter 5 we explore this idea, and we present the first work that deals with the optimal decision on the acceptance of an offer in a negotiation setting of incomplete information. In many settings of *complete* information ([217] is a typical example) the deal is usually formed right away and as such, sequential decisions whether to accept do not come into play. In [270], a sequential decision making framework is also employed, using similar arguments for using it as we do. Furthermore, they also choose actions that maximize the expected payoff using a recursive formula; however, their approach uses Bayesian learning techniques and does not provide solutions specifically aimed at acceptance strategies. The work by Fatima et al. [82] also treats optimal strategies in an incomplete information setting, but it primarily focuses on bidding strategies in the context of unknown deadlines and reservation values, and does not deal with acceptance strategies. Research that comes closest to our work on optimal acceptance strategies is presented in [221], where optimal stopping is employed to decide when a party should reach an agreement in the context of

conflict resolution. In contrast to our work, the scope of the paper is limited to simple bargaining games, and deals with one-sided incomplete information only.

We come back to optimal stopping and sequential decision making in Chapter 9 when we formulate optimal concession curves. To the best of our knowledge, that is the first work that makes usage of the optimal stopping rule to generate offers in an incomplete information setting and compares it to other concession techniques, where other previous work makes use of optimal stopping theory to formulate acceptance strategies in different settings [142, 155, 265]; for instance deciding to accept sequential job offers while trying to maximize the sum of the payments of all accepted jobs [265]. The major difference with optimal acceptance policies and our work in Chapter 9 is that we use the optimal stopping rule for concessions, instead of focusing on the optimal time to accept. Our work in Chapter 9 is defined more as the complimentary version of our approach in Chapter 5, in the sense that our formulation of optimal bidding rules happen to resemble optimal acceptance rules. Another key point is that we do not assume that the players' strategies are fixed, which allows us to formulate optimal bidding strategies against certain types of accepting strategies.

#### 2.3.5 Opponent Models

An opponent model is an abstracted description of a player (and/or of a player's behavior) during the game [248]. There are many different types of opponent models; for instance, a model can describe the opponent's preferences, strategy, weaknesses, knowledge, and so on. We present here a short background on learning techniques and evaluation techniques in negotiation for our setting; for a more detailed exposition we refer to our survey on this topic [21].

In negotiation, opponent modeling often revolves around three questions:

- Preference estimation. What does the opponent want?
- Strategy prediction. What will the opponent do, and when?
- Opponent classification. What kind of player is the opponent, and how should we act accordingly?

The above questions are often highly related. For example, some form of preference estimation is needed in order to adequately interpret the opponent's actions. Then, knowing how the opponent acted according to its own utility, we can deduce its strategy, which in turn can help predict what the agent will do in the future. We will mainly focus on preference modeling in this thesis, although our architecture can accommodate for the other types of opponent models as well (see Chapter 6 and 7).

Constructing an opponent model may alternatively be viewed as a *classification* problem where the type of the opponent needs to be determined from a range of possibilities [225]; one example being the work by Lin et al. [165]. Here the type

of an opponent refers to all opponent attributes that may be modeled to gain an advantage in the game.

Opponent modeling can be performed online or offline, depending on the availability of historical data. Offline models are created before the negotiation starts, using previously obtained data from earlier negotiations. Online models are constructed from knowledge that is collected during a single negotiation session, which is the focus of this thesis. A major challenge in online opponent modeling is that the model needs to be constructed from a limited amount of exchanged bids, and real-time deadlines may pose the additional challenge of having to construct the model as fast as possible.

Even though there are large differences between the models, a common set of high level motivations behind their construction can be identified. There are the following motivations for why opponent models are used in automated negotiation:

- 1. Augment behavior-based tactics [29, 106, 107, 200] An opponent model can assist in improving the performance of behavior-based tactics, as the opponent's concessions can then be estimated and reciprocated more accurately. Based on move classification, behavior-based strategies such as the *Tit for Tat* strategy (see Section 2.3.3) can be applied. In addition, in a negotiation where the opponent's preferences are private, an agent's concession might accidentally result in a decrease in utility for the opponent as well. Such an offer is called unfortunate [107], and can be avoided by better estimating the opponent's preferences.
- 2. Avoid non-agreement [99, 100, 120, 141, 186, 188, 191, 193, 194, 204, 231, 232] In most negotiations, reaching an agreement is preferred over not reaching a deal. The opponent's previous moves can be analyzed to estimate the minimal concessions required to ensure acceptance.
- 3. Find a counter-strategy [2, 42, 43, 54, 55, 73, 99, 100, 103, 114, 176, 181, 184, 192, 206, 219, 260, 263, 267] The opponent can be exploited in multiple ways with the assistance of an opponent model. One way is to estimate the opponent's reservation value in an attempt to obtain the minimal negotiation outcome the opponent will settle for. Alternatively, an estimate of the opponent's deadline can be used to elicit concessions from the opponent by stalling the negotiation, provided of course that the agent has a later deadline. Theoretical results are available that specify which counter-strategy to use depending on the information known about the opponent [77, 82, 177].
- 4. Maximize social welfare [19, 60, 120, 141, 153, 164, 165, 179, 188, 191, 204, 210, 231, 232, 236, 269, 270, 271] In a cooperative environment, agents aim for a fair result. An agent can use an estimate of the opponent's preference profile

to maximize the chances of a good outcome for both.

- 5. Propose Pareto optimal bids [19, 20, 29, 39, 44, 88, 106, 112, 124, 153, 186, 200, 204, 210, 211, 218, 226, 236, 249, 250, 261] Pareto optimality of an offer ensures the offer cannot be improved for both players at the same time. When an agent considers multiple similarly preferred offers to send out to the opponent, offering a Pareto optimal bid can lead to an earlier and mutually beneficial agreement.
- 6. Reduce negotiation costs [12, 11, 13, 19, 60, 99, 141, 153, 179, 191, 200, 210, 211, 231, 232, 236, 269, 270, 271] In general it costs time and resources to negotiate, and using an estimate of the opponent's preference profile or negotiation strategy can aid in reducing these costs. An agent may even decide that the estimated negotiation costs are too high to warrant a potential agreement, and prematurely end the negotiation.

We found that existing work on opponent models can fulfill any of the goals above by learning a combination of six opponent attributes, which we have listed in Table 2.1. The notion of an opponent model as a component of a negotiation strategy has been discussed by many of these authors. However, to our knowledge, there is limited work in which the performance of different types of opponent models is compared as we do in Chapter 6 and 7. One example is the work by Papaioannou et al. [193], who evaluate a set of opponent strategy prediction techniques in terms of resulting performance gain.

# 2.4 Evaluation Methodologies

We now introduce the methodologies we use in subsequent chapters to evaluate negotiation strategies. The first evaluation method is analytical software to analyze the performance and dynamics of agents, and the outcome of the negotiation (Section 2.4.1). The second is a method to benchmark and objectively evaluate negotiation agents in a competitive setting (Section 2.4.2). Together, they provide an environment to apply a range of *performance measures* (Section 2.4.3) to measure the performance of a negotiation strategy. Lastly, we discuss measures for learning methods, including *accuracy measures* (Section 2.4.4).

# 2.4.1 Environments for Evaluating Negotiating Agents

As we have built a generic environment for designing and evaluating agent negotiators called Genius [163] (see Appendix A), we briefly review related work that is explicitly

Opponent Attributes	Procedure	Learning Techniques	
Reservation Value	Bidding strategy estimation	Bayesian learning [99, 206, 231, 232, 267, 269, 270, 271] Non-linear regression [2, 100, 114, 267]	
Deadline	Bidding strategy estimation	Bayesian learning [99, 231, 267] Non-linear regression [99, 114, 231, 267]	
Issue Preference Order	Measuring similarity between offers	Bayesian learning [186] Kernel density estimation [60, 74] Heuristics [39, 124]	
	Knowledge of bidding strategy	Simplified genetic algorithm [120]	
Outcome Preference Order	Classification	Bayesian learning [29, 45, 46, 112, 164, 165 200, 226, 261]	
	Data mining aggregate preferences	Random variable estimation [141, 236] Graph theory [210, 211] Bayesian network [218]	
	Logical reasoning and heuristics	Heuristics [12, 11, 13, 44, 88, 103, 207, 249, 250]	
Bidding Strategy	Regression analysis	Non-linear regression [2, 43, 100, 114, 193, 205, 267] Polynomial interpolation [193] Genetic algorithms [194] Bayesian networks [181]	
	Time series forecasting	Derivatives [42, 179] Signal processing [54, 55, 175, 192, 260, 263] Neural networks [49, 50, 154, 176, 188, 193, 194, 204] Markov chains [184]	
Acceptance Strategy	Interpolation of acceptance probability	Polynomial interpolation [219] Kernel density estimation [191] Bayesian learning [153] Neural networks [73]	

Table 2.1: An overview of learning techniques and methods that help to learn six different opponent attributes.

aimed at the evaluation of various agent negotiators. Most of the work reported herein concerns the evaluation of various *strategies* for negotiation used by such agents. Although some results were obtained by game-theoretic analysis (e.g. [149, 214]), most results were obtained by means of simulation (e.g. [64, 79, 105]). Devaux and Paraschiv [64] present work that compares agents negotiating in internet agentbased markets. In particular, they compare a strategy of their own agent with behavioral based strategies taken from the literature [75]. The simulations are performed in an abstract domain where agents need to negotiate the price of a product. Similarly, Henderson et al. [105] present results of the performance of various negotiation strategies in a simulated car hire scenario. Finally, Matos et al. [177] conducted experiments to determine the most successful strategies using an evolutionary approach in an abstract domain called the service-oriented domain. Even though several of the approaches use an abstract domain with a range of parameters that may be varied, we argue that the focus on a single domain in most simulations is restrictive. A similar argument to this end has been put forward in [113]. The analysis of agent negotiators in multiple domains may significantly improve the performance of such agents.

Manistersky et al. [171] discuss how people who design agent negotiators change their design over time. They study how students changed their design of a trading agent that negotiates in an open environment. After initial design of their agents, human designers obtained additional information about the performance of their agents by receiving logs of negotiations between their agents and agents designed by others. These logs provided the means to analyze the negotiation behavior, and an opportunity to improve the performance of the agents. The GENIUS environment discussed in Appendix A provides a tool that supports such analysis, subsequent improvement of the design, and structures the enhancement process.

Part of Genius' functionality has been described in [108, 159], and our work [163] outlined in Appendix A is a natural extension of this research. Since then, we have extended Genius with all ANAC resources and new functionality described in Appendix B (e.g., negotiation strategies, protocols, scenarios, discount factors, reservation values), the BOA architecture and agent components from Chapter 3, the acceptance strategies from Chapter 4 and 5, and the performance and accuracy measures described in Chapter 6 and Chapter 7.

With regard to systems that facilitate the actual design of agents or agent strategies in negotiations, few systems are close to Genius. Most of the systems that may be related to its main focus are negotiation support systems (e.g., the Interactive Computer-Assisted Negotiation Support system (ICANS) presented in [243], the InterNeg Support Program for Intercultural REsearch (INSPIRE)), however, Genius advances the state-of-the-art by also providing evaluation mechanisms that allow a quick and simple evaluation of strategies and the facilitation of automated negotiator's design. INSPIRE, by Kersten and Noronha [135], is a Web-based negotiation support system with the primary goal of facilitating negotiation research in an international

setting. The system enables negotiation between two people, collects data about negotiations and has some basic functionality for the analysis of the agreements, such as calculation of the utility of an agreement and exchanged offers. However, unlike Genius, it does not allow integration of an automated negotiating agent and thus does not include repositories of agents as we propose. Perhaps Neg-o-Net [101] is more similar to Genius than all the other support systems. The Neg-o-Net model is a generic agent-based computational simulation model for capturing multi-agent negotiations concerning resource and environmental management decisions. The Neg-o-Net model includes both a negotiation algorithm and some agent models. An agent's preferences are modeled using digraphs (scripts). Nodes represent states of the agent that can be achieved by performing actions (arcs). Each state is evaluated using utility functions. The user can modify the agent's script to model his/her preferences w.r.t. states and actions. While Neg-o-Net is similar to GENIUS, there are at least two important differences. First, they currently do not support the incorporation of human negotiators, but only automated ones. Second, they do not provide any evaluation mechanism of the strategies as GENIUS provides.

A recent development worth noting is the *Negowiki* project [172, 173], which aims to unify current approaches in negotiation research by creating a collection of standardized negotiation scenarios. *Negowiki* is an online framework where researchers can share negotiation scenarios and results. As in Genius, analysis of the results is provided, so that researchers can compute a set of metrics over the results of the negotiation (e.g. Pareto optimality, fairness; we elaborate more on this in Section 2.4.3). All scenarios offered by *Negowiki* are also available for download in Genius format.

# 2.4.2 Negotiating Agent Competitions

A competition can act as a useful and open benchmarking tool to evaluate and compare negotiation agents, as evidenced by successful competitions to advance the state-of-the-art in artificial intelligence such as the Computer Poker Competition [167], the Iterated Prisoner's Dilemma game [9] and the Trading Agent Competition [257]. Following in their footsteps, we organized four annual instances of the International Automated Negotiating Agents Competition (ANAC).

We elaborate on the goals and results of the competition in Appendix B. Here, we provide a short description of related competitions and outline the differences with ANAC.

#### The Trading Agent Competition

Four games of the *Trading Agent Competition* (TAC) relate to automated negotiating agents [97, 138, 187, 238, 257], and some elements of TAC have similar challenges as posed by ANAC:

**TAC SCM** TAC Supply Chain Management was designed to simulate a dynamic supply chain environment. Agents have to compete to secure customer orders and components required for production. In order to do so, the agents have to plan and coordinate their activities across the supply chain. Participants face the complexities of supply chains, which admits a variety of bidding and negotiation strategies.

TAC Ad Auctions In the TAC Ad Auctions, game entrants design and implement bidding strategies for advertisers in a simulated sponsoring environment. The agents have to bid against each other to get an ad placement that is related to certain keyword combinations in a web search tool. The advertiser strategies have to decide which keywords to bid on, and what prices to offer. Therefore, the strategies have to optimize their data analysis and bidding tactics to maximize their profit.

**TAC Market Design** TAC Market Design or The CAT Competition is a reverse of the normal TAC game: as an entrant you define the rules for matching buyers and sellers, while the trading agents are created by the organizers of the competition. Entrants have to compete against each other to build a robust market mechanism that attracts buyers and sellers.

**Power TAC** Having started in 2011, *Power TAC* is a fairly recent addition to the TAC games. It is built around a competitive market simulation platform with the goal to direct policy making and to develop and validate intelligent agent technology for trading. It models a electrical energy market, where competing business entities offer energy services to customers.

The challenges posed by TAC are similar as in ANAC, especially the games of TAC Ad Auctions and Power TAC. The games of TAC can get very complex and the domains of the games are specifically chosen to model a certain scenario of a trading agent problem. Contrastingly, the entrants of ANAC have to consider very generic negotiation domains when they design their agents. On the one hand, this makes ANAC very accessible, as there are no domain-dependent details the participants have to know about. On the other hand, it is very difficult to develop an agent that negotiates well under such a wide variety of circumstances, especially with the unique challenges ANAC poses, which include one-shot bilateral negotiations with a real timeline, combined with incomplete information of the opponent's preferences.

#### The Agent Reputation Trust Competition

The Agent Reputation Trust Competition (ART) [65, 91] is also a negotiating agent competition with a testbed that allows the comparison of different strategies. The ART competition simulates a business environment for software agents that use the reputation concept to buy advices about paintings. Each agent in the game is a

service provider responsible for selling its opinions when requested. The agent can exchange information with other agents to improve the quality of their appraisals. The challenge is to perceive when an agent can be trusted and to establish a trustworthy reputation. Compared to ANAC, the focus of ART is more on trust: the goal is to perceive which agents can be trusted in a negotiation process and what reputation should be attributed to each agent.

#### 2.4.3 Evaluating Performance of Negotiation Strategies

The ultimate aim of a negotiation strategy is to increase overall performance of the negotiation, which is why *performance measures* are used to evaluate a negotiator's success. Performance measures evaluate the quality of the outcome, usually measured in utility gain, or distance of the agreement to the Pareto frontier. With this method, the success of an opponent model is expressed in terms of the negotiation *result* (as opposed to the whole negotiation *process*; for this we refer to Section 2.4.4) The paragraphs below provide an overview of the performance measures in related work.

Average utility. Average utility is by far the most popular performance measure and is used by many authors (e.g., [19, 20, 42, 43, 54, 55, 60, 73, 74, 99, 100, 103, 106, 107, 112, 114, 124, 164, 165, 176, 184, 186, 191, 192, 194, 200, 219, 226, 231, 232, 236, 249, 260, 267, 271]). A common application is to consider the average utility of an agent with and without opponent model against a group of opponents on several domains (see for example [55, 103, 186]). Note that the average utility of an agent directly depends on the negotiation setting (as we will see in following chapters), which therefore should be chosen with care.

**Distance to a fair outcome.** Other authors are concerned with achieving a fair outcome [19, 106, 107, 179], which is especially important if there will be future negotiations between the parties.

Distance to a fair outcome is then calculated as the average Euclidean distance to a fair solution (as defined in Section 2.2.4), such as the distance to Nash solution [19, 106, 107, 179] or distance to Kalai-Smorodinsky [19, 106, 107]. As with the average utility measure, the negotiation setting strongly influences the result [17, 31].

**Distance to Pareto frontier.** An opponent model of the opponent's preferences aids in identifying Pareto optimal bids. For this type of model – assuming it is applied by a bidding strategy that takes the opponent's utility into account – the distance to the nearest Pareto optimal bid directly correlates with the model's quality (see for example [19, 153, 186, 200, 204]). Minimizing this distance to the Pareto-optimal frontier improves fairness and the probability of acceptance.

**Joint utility.** An alternative method to measure the fairness of an outcome is to calculate the joint utility [60, 120, 141, 153, 165, 164, 179, 188, 191, 204, 231, 232, 269, 270, 271]. The majority of the authors simply use the sum of the utility of the final outcome for the agents (see for example [164, 165]). An alternative used by several authors [188, 269, 270, 271] is to consider the normalized joint utility:

$$u_{\text{joint}} = \frac{(P - RP_S)(RP_B - P)}{(RP_B - RP_S)^2}.$$
 (2.10)

In this equation, P is the agreed upon price, and  $RP_B$  and  $RP_S$  are the reservation prices of the buyer and seller respectively. Note that this definition is only applicable to single-issue negotiations. An alternative measure for multi-issue negotiations used by Jazayeriy et al. [120] is the geometric mean:

$$u_{\text{ioint}} = \sqrt{u_A \cdot u_B},\tag{2.11}$$

where  $u_A$  and  $u_B$  are the utilities achieved by the agents. An attractive property of this metric is that when the utilities are highly unbalanced, this formula better reflects unfairness than by simply calculating the sum of the utilities.

Percentage of agreements. An opponent model may lead to better bids being offered to the opponent, possibly avoiding non-agreement. In situations where an agreement is always better than no agreement, the percentage of agreements is a direct measure of success (see for example [2, 13, 44, 99, 100, 120, 141, 181, 186, 188, 191, 193, 194, 204, 210, 211, 231, 232, 236, 267]). An important disadvantage is that the acceptance ratio does not capture the quality of the agreement. Agrawal and Chari, Buffett et al., and Mudgal and Vassileva use a related measure in which they calculate how often one agent outperforms the other with regard to the final outcome [2, 44, 181]. A disadvantage of this method is that an agent might outperform other agents, but still reach a bad outcome. An alternative metric is applied by Robu and Poutré [210, 211], which calculates how often an outcome is reached that maximizes social welfare.

**Time of agreement.** Various authors measure the duration of the negotiation or the communication load (e.g. [12, 11, 13, 19, 60, 99, 141, 153, 179, 188, 191, 200, 210, 211, 231, 232, 236, 269, 270, 271]), because in practical settings there is often a non-negligible cost associated with both. Opponent models can lead to earlier agreements, and thereby reduce costs. An important disadvantage of this metric is that while an opponent model may lead to an earlier agreement, the quality of the outcome for the agent might be lower.

**Trajectory analysis.** The quality of bidding strategies can be measured by analyzing the percentage and relative frequency of certain types of moves [106, 107, 200].

For example, unfortunate moves are offers that decrease the utility for both agents at the same time. Theoretically, a perfect opponent model of the opponent's preferences would allow an agent to prevent any such unfortunate moves. A disadvantage of this method is that it highly depends on the concession strategy that is used in combination with the opponent model.

#### 2.4.4 Evaluating Learning Methods

The performance measures discussed in Section 2.3.5 are benchmarks for an entire negotiation strategy, but they are also often used to test the efficacy of one specific component, the most prevalent being the learning component. The simplest approach is to compare a novel learning technique with a set of baseline strategies. In [112] for example, the performance of the opponent model is estimated by embedding it in a strategy and comparing the average utility against two baseline strategies. The modeling technique discussed by [165] introduces a model for a similar protocol, but in this case the baseline is set by humans. Zeng and Sycara [270] measure performance in terms of social welfare, but focus on single-issue negotiations in which they compare the performance of three settings: both learn, neither learn, and only the buyer learns. Finally, [46] evaluates the accuracy of a model against simple baseline strategies in terms of the likelihood that the correct class is estimated to which the opponent's preference profile belongs.

The performance of an opponent model can also be tested against other models or against a theoretical lower or upper bound, as we do in Chapter 6. For example, Coehoorn and Jennings [60] evaluate the performance of their opponent model using a standard bidding strategy that can be used both with and without a model. The performance of the strategy is evaluated in three settings: without knowledge, with perfect knowledge, and when using an offline opponent model. This work is similar to our work in Chapter 6, however, it differs in the fact that we focus on online opponent modeling, and our setting is especially challenging as it involves the time/exploration trade-off. Another example is the work by [141], which introduces two opponent models for e-recommendation in a multi-object negotiation. Finally, [113] defines two accuracy measures and uses these measures to analyze the accuracy of two opponent models. The main differences are that in Chapter 6, we focus on the more general type of multi-issue negotiations, we focus on a larger set of performance measures, and pay more attention to the factors that influence the performance of the model. Furthermore, as far as we know, our work is the first to compare and analyze such a large set of state-of-the art models of the opponent's preference profile.

#### **Accuracy Measures**

As performance measures are only indirect measures of the negotiating agent's quality, other measures, such as *accuracy measures* can also be included for the

purpose of benchmarking learning techniques. Accuracy measures are direct measures of learning quality, as they quantify the difference between the *estimate* and the *estimated*; i.e., they determine the quality of a model by quantifying how well the opponent model *represents* the real preferences of the opponent. An example is the correlation between the estimated and the real outcome space, or the percentage of correctly inferred Pareto optimal outcomes. We describe here the accuracy measures for preference modeling methods, as we come back to them in Chapter 7, where we compare the accuracy of various preference modeling techniques, using established accuracy measures.

For example, Carbonneau et al. [49] calculate the Pearson correlation between the real and estimated utility of the opponent's next bid. Hindriks and Tykhonov [113] extend this approach by measuring the Pearson correlation of the whole outcome space and discuss analogous definitions for the ranking distance. Our method in Chapter 7 incorporates both measures. An alternative approach is to measure the distance between elements of two preference profiles. For example Jazayeriy et al. [120] introduce such measures for the learning error of issue weights. We have incorporated these measures in our method, and we also apply the same measures to quantify the similarity between two full bid spaces.

Finally, there exist accuracy measures tailored to specific learning methods. Buffett and Spencer [45] for example, define a metric for opponent models that use Bayesian learning. The measure is defined as the average likelihood that the correct hypothesis is chosen from the set of candidate hypotheses. Since we employ models in Chapter 6 and 7 that are based on a wide range of learning techniques, we do not incorporate measures specific to a particular learning method.

We also quantify the relationship between accuracy and performance in Chapter 7. In related work by Coehoorn and Jennings [60], a model is introduced that estimates the opponent's issue weights and the influence of small prediction errors on performance is investigated. The method in this thesis takes this a step further, as we analyze the relation between an exhaustive set of accuracy measures – including accuracy of the issue weights – and performance.

Similarity between issue weights We can measure the accuracy of models that estimate the issue weights of the opponent's preference profile in several ways [20, 113, 120]. All of them use a distance metric between the issue weights  $w = (w_1, \ldots, w_n)$  of the real opponent preferences  $u_{op}$  and the issue weights  $w' = (w'_1, \ldots, w'_n)$  of the estimated preferences  $u'_{op}$ . One way to do so is to measure the distance between the issue weight vectors [120]:

$$d_{\text{Euclidean}}(w, w') = \sqrt{\sum_{i=1}^{n} (w_i - w'_i)^2}.$$
 (2.12)

Of course, this measure can be used for scalars as well. When modeling the opponent's deadline (or reservation value)  $x \in \mathbb{R}$  with an estimate x', Equation (2.12) simplifies to

$$d_{\text{Euclidean}}(x, x') = |x - x'|. \tag{2.13}$$

Another way is to check whether the issue weights are ranked correctly [113] by evaluating all possible pairs of issues  $i_1, \ldots, i_n$ :

$$d_{\text{rank}}(w, w') = \frac{1}{n^2} \sum_{j=1}^{n} \sum_{k=1}^{n} c(i_k, i_j),$$
(2.14)

where  $c(i_k, i_j)$  is the conflict indicator function, which is equal to one when the ranking of the weights of issues  $i_k$  and  $i_j$  differs between the two profiles, and zero otherwise. An alternative is to measure the *correlation* between the vectors [113]:

$$d_{\text{Pearson}}(w, w') = \frac{\sum_{i=1}^{n} (w_i - \bar{w})(w'_i - \bar{w'})}{\sqrt{\sum_{i=1}^{n} (w_i - \bar{w})^2 \sum_{i=1}^{n} (w'_i - \bar{w'})^2}}.$$
 (2.15)

Note that this expression may be undefined, for example when all weights are equal.

Similarity between preference profiles When opponent models estimate the opponent's preferences fully (e.g. [20, 45, 46, 113, 207, 211]), the quality of these models depends on the similarity between the real  $u_{op}$  and estimated opponent's preference profile  $u'_{op}$  for all bids in the outcome space  $\Omega$ . One approach is to calculate the average distance between all outcomes in  $\Omega$  [20]:

$$d_{\text{abs}}(u_{op}, u'_{op}) = \frac{1}{|\Omega|} \sum_{\omega \in \Omega} |\omega - \omega'|. \tag{2.16}$$

However, in practice, the correct ranking of the bids can be sufficient already. An alternative is therefore to use the *ranking distance of bids* measure that compares all preference orderings in a pairwise fashion [113]:

$$d_{\text{rank}}(u_{op}, u'_{op}) = \frac{1}{|\Omega|^2} \sum_{\omega \in \Omega} c_{\prec u, \prec u'}(\omega, \omega'), \tag{2.17}$$

where  $c_{\prec u, \prec u'}$  is the conflict indicator function, which is equal to one when the ranking of the outcomes  $\omega$  and  $\omega'$  differs between the two profiles, and zero otherwise. Identically, Buffett et al. count the amount of correctly estimated preference relations [45, 46]. A disadvantage of these approaches is their scalability because all possible outcome pairs need to be compared. This problem can be overcome by

using a Monte Carlo simulation; however, a more efficient solution can be to use the *Pearson correlation of bids* [113], which is defined as follows:

$$d_{\text{Pearson}}(u_{op}, u'_{op}) = \frac{\sum_{\omega \in \Omega} (u_{op}(\omega) - \overline{u_{op}})(u'_{op}(\omega) - \overline{u'_{op}})}{\sqrt{\sum_{\omega \in \Omega} (u_{op}(\omega) - \overline{u_{op}})^2 \sum_{\omega \in \Omega} (u'_{op}(\omega) - \overline{u'_{op}})^2}}$$
(2.18)

A downside of this measure, although unlikely to occur in practice, is that it is not defined for all inputs, for example when all bids are estimated to have the same utility.

Bidding Strategies,
Opponent Modeling
Techniques, and
Acceptance
Mechanisms

# 3

# A Component-based Architecture to Explore the Space of Negotiation Strategies

In order to study the performance of the *individual components* of a negotiation strategy, we introduce an architecture that distinguishes three components which together constitute a negotiation strategy: the bidding strategy (B), the opponent model (O), and the acceptance strategy (A). When decoupled, the components of different strategies can be recombined to create new strategies. This then allows to pinpoint additional structure in most agent designs and to explore the space of automated negotiating agents.

We implemented our BOA architecture in a generic evaluation environment for negotiating agents (Appendix A), and we amended it with the strategy components of the International Automated Negotiating Agents Competition (Appendix B). In doing so, we have a rich evaluation tool at our disposal, together with a repository that contains many negotiating agents and scenarios.

The contribution of this chapter is threefold: first, we show that existing state-of-the-art agents are compatible with this architecture by re-implementing them in the new framework; second, as an application of our architecture, we systematically explore the space of possible strategies by recombining different strategy components, resulting in negotiation strategies that improve upon the current state-of-the-art in automated negotiation; finally, we show how the BOA architecture can be applied to evaluate the performance of strategy components and create novel negotiation strategies that outperform the state of the art.

This chapter is based on the following publications:

Tim Baarslag, Koen Hindriks, Mark Hendrikx, Alex Dirkzwager, and Catholijn Jonker. Decoupling negotiating agents to explore the space of negotiation strategies. In I. Marsa-Maestre, M.A. Lopez-Carmona, T. Ito, M. Zhang, Q. Bai, and K. Fujita, editors, *Novel Insights in Agent-based Complex Automated Negotiation*, volume 535 of *Studies in Computational Intelligence*, pages 61–84. Springer, Japan, 2014

Tim Baarslag, Koen Hindriks, Mark Hendrikx, Alex Dirkzwager, and Catholijn Jonker. Decoupling negotiating agents to explore the space of negotiation strategies. In *Proceedings of The Fifth International Workshop on Agent-based Complex Automated Negotiations (ACAN 2012)*, 2012

#### 3.1 Introduction

In recent years, many new automated negotiation agents have been developed in the search for an effective, generic automated negotiator. There is now a large body of negotiation strategies available, and with the emergence of the International Automated Negotiating Agents Competition (ANAC, see Appendix B), new strategies are generated on a yearly basis.

While methods exist to determine the best negotiation agent given a set of agents (cf. Section 2.4), we still do not know which type of agent is most effective in general, and especially why. It is impossible to exhaustively search the large (in fact, infinite) space of negotiation strategies; therefore, there is a need for a systematic way of searching this space for effective candidates.

Many of the sophisticated agent strategies that currently exist are comprised of a fixed set of modules. Generally, a distinction can be made between three different modules: one module that decides whether the opponent's bid is acceptable; one that decides what set of bids could be proposed next; and finally, one that tries to guess the opponent's preferences and takes this into account when selecting an offer to send out. The negotiation strategy is a result of the complex interaction between these components, of which the individual performance may vary significantly. For instance, an agent may contain a module that predicts the opponent's preferences very well, but utility-wise, the agent may still perform badly because it concedes far too quickly.

This entails that overall performance measures, such as average utility obtained in a tournament, make it hard to pinpoint which components of an agent work well. To date, no efficient method exists to identify to which of the components the success of a negotiating agent can be attributed. Finding such a method would allow to develop better negotiation strategies, resulting in better agreements; the idea being that well-performing components together will constitute a well-performing agent.

To tackle this problem, we propose to analyze three components of the agent design separately. We show that most of the currently existing negotiating agents can be fitted into the so-called *BOA architecture* by putting together three main components in a particular way; namely: a *Bidding strategy*, an *Opponent model*, and an *Acceptance condition*. We support this claim by re-implementing, among others, the ANAC agents to fit into our architecture. Furthermore, we show that the BOA agents are equivalent to their original counterparts.

The advantages of fitting agents into the BOA architecture are threefold: first, it allows the study of the behavior and performance of the individual components; second, it allows to systematically explore the space of possible negotiation strategies; third, the identification of isolated components simplifies the creation of new negotiation strategies.

Finally, we demonstrate the value of our architecture by assembling, from already existing components, new negotiating agents that perform better than the agents from which they are created. This shows that by recombining the best performing components, the BOA architecture can yield better performing agents.

The remainder of this chapter is organized as follows. In Section 3.2, the BOA agent architecture is introduced, and we outline a research agenda on how to employ it. Section 3.3 provides evidence that many of the currently existing agents fit into the BOA architecture, and discusses challenges in decoupling existing negotiation strategies. Finally, in Section 3.4 we discuss lessons learned and provide directions on how we will apply the BOA framework in later chapters.

# 3.2 The BOA Agent Architecture

In the last decade, many different negotiation strategies have been introduced in the pursuit of a versatile and effective automated negotiator (see related work in Section 2.3). Despite this diversity, there is some common structure to the overall design of the agents. For example, every agent decides whether the opponent's offer is acceptable, and if not, what offer should be proposed instead. When the agent decides to make a counter-offer, it considers its own utility, but it usually also takes the opponent's utility into account.

Current work often focuses on optimizing the negotiation strategy as a whole. We propose to direct our attention to a component-based approach, especially now that we have access to a large repository of mutually comparable negotiation strategies due to ANAC. This approach has several advantages:

- 1. Given measures for the effectiveness of the individual components of a negotiation strategy, we are able to pinpoint the most promising components, which gives insight into the reasons for success of the strategy;
- 2. Focusing on the most effective components helps to systematically search the space of negotiation strategies by recombining them into new strategies.

In this section, we outline the key components of the BOA agent framework and we outline a research agenda on applying it to current agent design.

# 3.2.1 The BOA Agent

Based on a survey of literature and the implementations of currently existing negotiation agents, we have identified three main components of a general negotiation strategy: a *bidding strategy*, possibly an *opponent model*, and an *acceptance condition* (BOA). The elements of a BOA agent are visualized in Figure 3.1.

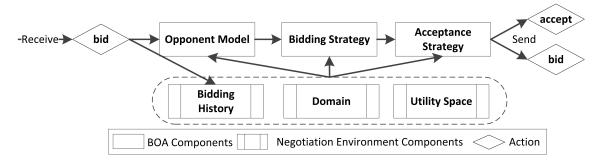


Figure 3.1: The BOA architecture negotiation flow.

We make a distinction between two types of components: elements that are part of the agent's negotiation environment, and components that are part of the agent itself. The negotiation environment includes the bidding history of the ongoing negotiation, the negotiation domain, which holds the information of possible bids and other negotiation constraints, and the preferences described by the utility spaces of the agents (all of which are defined in Chapter 2).

In order to fit an agent into the BOA architecture, it should be possible to distinguish these components in the agent design:<sup>1</sup>

1. Bidding strategy (B). At each turn, the bidding strategy determines the counter offer by first generating a set of bids, depending on factors such as the opponent's offers, a target threshold, time, and so on. Note that during this stage, the agent only considers what concessions it deems appropriate given its own preferences. The bidding strategy can consult the opponent model (if present) by passing one or multiple bids to see how they compare within the estimated opponent's utility space.

**Input**: opponent utility of bids, negotiation history.

Output: provisional upcoming bid  $\omega$ .

2. Opponent model (O). An opponent model is a learning technique that constructs a model of the opponent's preferences. In our approach, the opponent model should be able to estimate the opponent's utility of any given bid. The BOA architecture focuses on opponent models which estimate the (partial) preference profile, because most existing available implementations fit in this category; however, in principle, our architecture can accommodate for the other types of opponent models as well and may use the preference model to learn other attributes as well (e.g., predicting the opponent's strategy).

**Input**: set of bids B, negotiation history.

**Output**: estimated opponent utility of the bids in B.

3. Acceptance Condition (A). The acceptance condition decides whether the opponent's offer should be accepted. If the opponent's bid is not accepted, the

<sup>&</sup>lt;sup>1</sup>An exposition of the agents we fitted into our framework is given in the next section, which will further motivate the choices made below.

bid generated by the bidding strategy is offered instead.

Input: provisional upcoming bid  $\omega$ , negotiation history.

**Output**: accept, or send out the upcoming bid  $\omega$ .

The components interact in the following way (the full process is visualized in Figure 3.1): when receiving the opponent's bid, the BOA agent first updates the bidding history and opponent model, maximizing the information known about the environment and opponent.

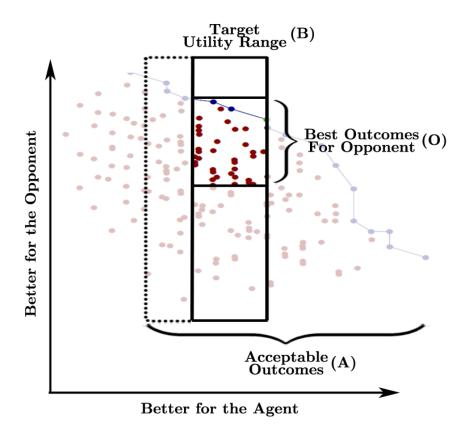


Figure 3.2: The bidding strategy sets a target utility range, which is a subset of all acceptable outcomes. From these outcomes, the opponent model selects the offers that are also good for the opponent.

Given the opponent bid, the *bidding strategy* determines the counter offer by first generating a set of bids with a similar preference for the agent. Note that during this stage, the agent only considers what concessions it deems appropriate given its own preferences. The *bidding strategy* then uses the *opponent model* (if present) to select a bid from this set by taking the opponent's utility into account.

Finally, the acceptance condition decides whether the opponent's action should be accepted. If the opponent's bid is not accepted by the acceptance condition, then the bid generated by the bidding strategy is offered instead. At first glance, it may seem counter-intuitive to make this decision at the end of the agent's deliberation cycle.

Clearly, deciding upon acceptance at the beginning would have the advantage of not wasting resources on generating an offer that might never be sent out. However, generating an offer first allows us to employ acceptance conditions that depend on the utility of the counter bid that is ready to be sent out. This method is widely used in existing agents, as we shall see in our exposition of acceptance conditions in Chapter 4. Such acceptance mechanisms can make a more informed decision by postponing their decision on accepting until the last step; therefore, and given our aim to incorporate as many agent designs as possible, we adopt this approach in our architecture.

To better understand how the different components work together, we might view the negotiation process as a search problem, where the negotiation strategy explores the outcome space for a contract that both parties are willing to agree upon (Figure 3.2). The bidding strategy controls the rate of concession by setting the target utility range (B), which determines the general location of the offer in the outcome space according to the agent's own utility. The opponent model can restrict this area even further, by refining the possible offers to bids that are near the Pareto frontier, and hence are good for the opponent (O). Finally, the acceptance condition defines the area that consists of all acceptable outcomes (A), depending on the jump the agent is willing to make towards the opponent in order to reach an agreement.

### 3.2.2 Employing the BOA Architecture

We have implemented the BOA architecture as an extension of the GENIUS framework [163] that we outline in Appendix A. The framework was developed as a research tool to facilitate the design of negotiation strategies and to aid in the evaluation of negotiation algorithms. It provides a flexible and easy to use environment for implementing agents and negotiation strategies as well as running negotiations. GENIUS can further aid the development of a negotiation agents by acting as an analytical toolbox, providing a variety of tools to analyze the negotiation agents performance, based on the outcome and dynamics of the negotiation. The BOA architecture has been integrated seamlessly into the GENIUS framework, offering the user the ability to create and apply newly developed components using a graphical user interface as depicted in Figure 3.3. From the perspective of GENIUS, a negotiation agent is identical to a BOA agent, and therefore both types of agents can participate in the same tournament.

In addition, we organized four annual negotiation competitions (ANAC) that had more than 60 international participants in total. ANAC makes a wide variety of benchmark negotiation strategies and scenarios available to the research community, which we used to strengthen the capabilities of the BOA architecture. The repository of strategies currently contains more than 40 automated negotiation strategies, such as all ANAC 2010–2013 agents described in appendices C–F, the ABMP strategy [127], the Zero Intelligence strategy [109], the QO-strategy [165], the

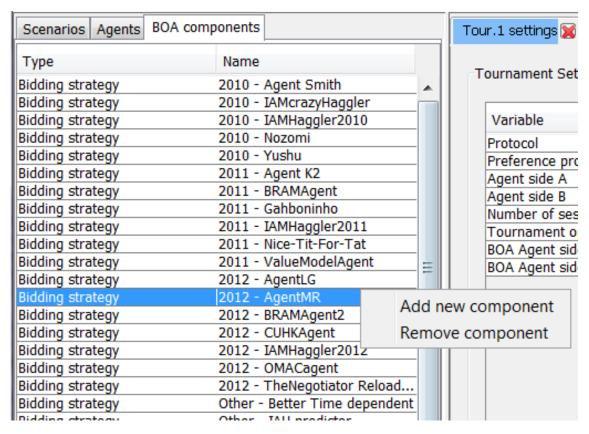


Figure 3.3: The BOA components window in Genius gives an overview of all BOA components in the repository. New components can be added and removed using a graphical user interface. All components can be combined to create new negotiation agents, which then can be evaluated in the analytical toolbox of Genius.

Bayesian strategy [112], and others. The repositories of domains and of agents allows us to test the agents on the different domains and against different kinds of strategies.

The framework enables us to follow at least two approaches: first of all, it allows us to independently analyze the components of every negotiation strategy that fits in to our architecture. For example, by re-implementing the ANAC agents in the BOA architecture, it becomes possible to compare the accuracy of all ANAC opponent models, and to pinpoint the best opponent model among them. Following this approach, we are able to identify categories of opponent models that outperform others; naturally, this helps to build better agents in the future.

Secondly, we can proceed to *mix* different BOA components, e.g.: replace the opponent model of the runner-up of ANAC by a different opponent model and then examine whether this makes a difference in placement. Such a procedure enables us to assess the reasons for an agent's success, and makes it possible to systematically search for an effective automated negotiator.

The first part of the approach gives insight in what components are best in isolation;

the second part gives us understanding of their influence on the agent as a whole. At the same time, both approaches raise some key theoretical questions, such as:

- 1. Can the BOA components be identified in all, or at least most, current negotiating agents?
- 2. How do we measure the performance of the components? Can a single best component be identified, or does this strongly depend on the other components?
- 3. If the individual components perform better than others (with respect to some performance measure), does combining them in an agent also improve the agent's performance?

In this chapter we do not aim to fully answer all of the above questions; instead, we outline a research agenda for the rest of this thesis, and introduce the BOA architecture as a tool that can be used towards answering these questions.

Nonetheless, in the next section, we will provide empirical support for an affirmative answer to the first theoretical question: indeed, in many cases the components of the BOA architecture can be identified in current agents, and we will also provide reasons for when this is not the case.

The answer to the second question depends on the component under consideration: for an opponent model, it is straightforward to measure its effectiveness [113] (and we will do so in Chapter 6 and 7): the closer the opponent model is to the actual profile of the opponent, the better it is. The performance of the other two components of the BOA architecture is better measured in terms of utility obtained in negotiation (as will do for acceptance strategies in Chapter 4 and 5 and for bidding strategies in Chapter 8), as there seems no clear alternative method to define the effectiveness of the acceptance condition or bidding strategy in isolation. In any case, the BOA architecture can be used as a research tool to help answer such theoretical questions.

Regarding the third question: suppose we take the best performing bidding strategy, equip it with the most faithful opponent model, and combine this with the most effective acceptance condition; it would seem reasonable to assume this combination results in an effective negotiator. We elaborate on this conjecture in Chapter 10.

# 3.3 Decoupling Existing Agents

In this section we provide empirical evidence that many of the currently existing agents can be decoupled by separating the components of a set of state of the art agents. This section serves three goals: first, we discuss how existing agents can be decoupled into a BOA agent; second, we argue that the BOA architecture design is appropriate, as most agents will turn out to fit in our architecture; third, we discuss and apply a method to determine if the sum of the components – the BOA agent – is equal in behavior to the original agent.

#### 3.3.1 Identifying the Components

In this section we identify the components of 21 negotiating agents, taken from the ANAC competition of 2010–2012 as described in Appendix B. We selected these agents as they represent the state of the art in automated negotiation, having been implemented by various negotiation experts.

Since the agents were not designed with decoupling in mind, all agents had to be reimplemented to be supported by the BOA architecture. Our decoupling methodology was to adapt an agent's algorithm to enable it to switch its components, without changing the agent's functionality. A method call to specific functionality, such as code specifying when to accept, was replaced by a more generic call to the acceptance mechanism, which can then be swapped at will. The contract of the generic calls are defined by the expected input and output of every component, as outlined in Section 3.2.1.

As an example to illustrate the components within a strategy, we use *IAMhag-gler2011* [260], which finished third in ANAC 2011 (see Appendix D). When it receives an offer, the acceptance condition of *IAMhaggler2011* will only accept bids that have a utility higher than a certain predefined value. After that, *IAMHaggler2011* employs an opponent model to approximate the rate at which the opponent concedes, by inspecting the past offered bids. In order to finally choose a counter bid to offer to the opponent, *IAMhaggler2011* first decides on a target utility, based on its own concession rate, which is determined in such a way that the expected utility is optimized.

The first step in decoupling an agent is to determine which components can be identified. For example, in the ANAC 2010 agent FSEGA (Appendix C), an acceptance condition, a bidding strategy, and an opponent model can all be identified. The acceptance condition combines simple, utility—based criteria (defined later in this thesis as  $\mathbf{AC}_{\text{const}}$  and  $\mathbf{AC}_{\text{prev}}$ ; see Chapter 4), and can be easily decoupled in our architecture. The opponent model is a variant of the Bayesian opponent model [112, 261] (which we define later in Section 6.4.2), which is used to optimize the opponent utility of a bid. Since this usage is consistent with our architecture (i.e., the opponent model provides opponent utility information), the model can be replaced by a call to the generic opponent model interface. The final step is to change the bidding strategy to use the generic opponent model and acceptance conditions instead of its own specific implementation. In addition to this, the opponent model and acceptance condition need to be altered to allow the other bidding strategies to use it. Other agents can be decoupled using a similar process.

Unfortunately, some agent implementations contain slight dependencies between different components. These dependencies needed to be resolved to separate the design into singular components. For example, the acceptance condition and bidding strategy of the ANAC 2011 agent *The Negotiator*<sup>2</sup> rely on a shared target utility. In such cases, the agent can be decoupled by introducing Shared Agent State (SAS) classes. A SAS class avoids code duplication, and thus performance loss, by sharing the code between the components. One of the components uses the SAS to calculate the values of the required parameters and saves the results, while the other component simply asks for the saved results instead of repeating the calculation.

Table 3.1 provides an overview of all agents that we re-implemented in our architecture, and more specifically, which components we were able to decouple. In fact, we were able to decouple all ANAC 2010, and most ANAC 2011 and ANAC 2012 agents.

There were two agents (ValueModelAgent [88] and Meta-Agent [115, 116]) that were not decoupled due to practical reasons, even though theoretically it is possible. The ValueModelAgent was not decoupled because there were unusually strong dependencies between its components. Decoupling the strategy would result in computationally heavy components when trying to combine them with other components, making them impractical to use. The ANAC 2012 Meta-Agent chooses an offer among 17 agents from the ANAC 2011 qualifying round. This agent was not decoupled because it requires the decoupling of all 17 agents, of which only 8 optimized versions entered the finals.

The CUHK Agent, like ValueModelAgent, is heavily coupled with multiple variables that are shared between the bidding strategy and acceptance condition. This makes it very hard to decouple and can make components unusable in combination with other components (e.g. variables might not properly be set). However, since CUHK Agent was placed first in the ANAC 2012 competition, we decided to decouple its bidding strategy, allowing it to work with other acceptance conditions and opponent models.

Four additional agents were only partially decoupled: AgentLG, BRAMAgent, BRA-MAgent2, and Gahbininho. As is evident from Table 3.1, the only obstacle in decoupling these agents fully is their usage of the opponent model, as it can be employed in many different ways. Some agents, such as Nice Tit for Tat, attempt to estimate the Nash point on the Pareto frontier. Other common applications include: ranking a set of bids according to the opponent utility, reciprocating in opponent utility, and extrapolating opponent utility. The generic opponent model interface needs to sufficiently accommodate such requirements from the bidding strategy to make interchangeability possible. For this reason we require the opponent model interface to be able to produce the estimated opponent utility of an arbitrary negotiation outcome.

With regard to the opponent model, there are three groups of agents: first, there are agents such as FSEGA [226], which use an opponent model that can be freely interchanged; second, there are agents such as the ANAC 2010 winner  $Agent\ K$  [129], which do not have an opponent model themselves, but can be extended to use one.

<sup>&</sup>lt;sup>2</sup>Descriptions of all ANAC 2011 agents can be found in Appendix D.

ANAC 2010	В	О	A
FSEGA [226]	<b>√</b>	<b>√</b>	<b>√</b>
$Agent\ K\ [130]$	$\checkmark$	Ø	$\checkmark$
$Agent\ Smith\ [249]$	$\checkmark$	$\checkmark$	$\checkmark$
IAMcrazyHaggler [261]	$\checkmark$	Ø	$\checkmark$
HardHeaded [250]	$\checkmark$	$\checkmark$	$\checkmark$
$CUHK\ Agent\ [103,\ 102]$	$\checkmark$	_	_
IAMhaggler [261]	$\checkmark$	$\checkmark$	$\checkmark$
Nozomi [130]	$\checkmark$	Ø	$\checkmark$
Yushu [4]	✓	Ø	<b>√</b>
ANAC 2011	В	О	A
Agent K2 [132]	$\checkmark$	Ø	$\checkmark$
BRAMAgent [86]	$\checkmark$	_	$\checkmark$
Gahboninho [35]	$\checkmark$	_	$\checkmark$
IAMhaggler 2011 [263]	$\checkmark$	Ø	$\checkmark$
Nice Tit for Tat [29]	$\checkmark$	$\checkmark$	$\checkmark$
The Negotiator [67]	✓	Ø	<u>√</u>
ANAC 2012	В	Ο	$\mathbf{A}$
AgentLG	$\checkmark$	Ø	$\checkmark$
AgentMR [180]	$\checkmark$	Ø	$\checkmark$
$\overrightarrow{BRAMAgent2}$		_	$\checkmark$
IAMhagger2012		Ø	$\checkmark$
OMAC Agent [54]	$\checkmark$	Ø	$\checkmark$
The Negotiator Reloaded	$\checkmark$	$\checkmark$	<b>√</b>

Table 3.1: Overview of the BOA components found in every agent.  $\checkmark$ : original has component, which can be decoupled.  $\varnothing$ : original has no such component, but it can be added. -: no support for such a component.

Such agents typically employ a bidding strategy that first decides upon a specific target utility range, and then picks a random bid within that range. These agents can easily be fitted with an opponent model instead, by passing the utility range through the opponent model before sending out the bid. Lastly, there are agents, for example Gahboninho and BRAMAgent, that use a similarity heuristic which is not compatible with our architecture, as their opponent models do not yield enough information to compute the opponent utility of bids. For these type of agents, we consider the opponent model part of the bidding strategy. AgentLG also uses an opponent model which is not compatible with our BOA architecture; however, it has been adopted to be able to use other opponent models.

When decoupling the agents, we can distinguish different classes within each component, except for the bidding strategy component, which varies greatly between

different agents. For instance, as we will see in Chapter 6 and 7, there are only three main types of opponent models being used: Bayesian models, Frequency models, and Value models. Bayesian models are an implementation of a (scalable) model of the opponent preferences that is updated using Bayesian learning [112, 270]. The main characteristic of frequency based models is that they track the frequency of occurrence of issues and values in the opponent's bids and use this information to estimate the opponent's preferences. Value models take this approach a step further and solely focus on the frequency of the issue values. In practice, Bayesian models are computationally intensive, whereas frequency and value models are relatively light-weight.

Similar to the opponent models, most agents use variations and combinations of a small set of acceptance conditions. Specifically, many agents use simple thresholds for deciding when to accept (called  $\mathbf{AC}_{const}$  in Chapter 4) and linear functions that depend on the utility of the bid under consideration (called  $\mathbf{AC}_{next}(\alpha, \beta)$  in Chapter 4).

#### 3.3.2 Testing Equivalence of BOA Agents

A BOA agent should behave identically to the agent from which its components are derived. Equivalence can be verified in two ways; first, given the same negotiation environment and the same state, both agents should behave in exactly identical ways; second, the performance in a real time negotiation of both agents should be similar.

#### Identical Behavior Test

Two deterministic agents can be considered equivalent if they perform the same action given the same negotiation trace. There are two main problems in determining equivalence: first, most agents are non-deterministic, as they behave randomly in certain circumstances; for example, when picking from a set of bids of similar utility; second, the default protocol in GENIUS uses real time [163], which is highly influenced by CPU performance. This means that in practice, two runs of the same negotiation are never exactly equivalent.

To be able to run an equivalence test despite agents choosing actions at random, we fixed the seeds of the random functions of the agents. The challenge of working in real time was dealt with by changing the real time deadline to a maximum amount of rounds. Since time does not pass within a round, cpu performance does not play a role.

All agents were evaluated on the ANAC 2011 domains (see Appendix D for a domain analysis). The ANAC 2011 domains vary widely in characteristics: the number of issues ranges from 1 to 8, the size from 3 to 390625 possible outcomes, and the discount from none (1.0) to strong (0.424). Some ANAC 2010 agents, specifically

Agent Smith and Yushu, were not designed for large domains and were therefore run on a subset of these domains.

The opponent strategies used in the identical behavior test should satisfy two properties: the opponent strategy should be deterministic, and secondly, the opponent strategy should not be the first to accept, to avoid masking errors in the agent's acceptance condition. Given these two criteria, we used the standard time-dependent tactics [75, 83] described in Section 2.3.3 for the opponent bidding strategy. Specifically, we use  $Hardliner\ (e=0)$ ,  $Conceder\ Linear\ (e=1)$ , and  $Conceder\ (e=2)$ . In addition, we use the  $Offer\ Decreasing\ agent$ , which offers the set of all possible bids in decreasing order of utility.

All original and BOA agents were evaluated against these four opponents, using both preference profiles defined on all eight ANAC 2011 domains. Both strategies were run in parallel, making sure that the moves made by both agents were equivalent at each moment. After the experiments were performed, the results indicated that all BOA agents were exactly identical to their original counterparts except for AgentMR and AgentLG. Both these agents do not have identical behavior with its BOA counterpart because of the order in which the components are called; their implementation requires that they first test if the opponent's bid is acceptable, and then determine the bid to offer. As discussed above, this is exactly the opposite of what the BOA agent does.

#### Similar Performance Test

Two agents can perform the same action given the same input, but may still achieve different results because of differences in their real time performance. When decoupling agents, there is a trade-off between the performance and interchangeability of components. For example, most agents record only a partial negotiation history, while some acceptance strategies require the full history of the agent and/or its opponent. In such cases, the agent can be constrained to be incompatible with these acceptance strategies, or generalized to work with the full set of available acceptance strategies. We typically elected the most universal approach, even when this negatively influenced performance. We will demonstrate that while there is some performance loss when decoupling existing agents, it does not significantly impact the negotiation outcome.

The performance of the BOA agents was tested by letting them participate in a tournament with the same setup as ANAC 2011. The decoupled ANAC 2011 agents replaced the original agents, resulting in a tournament with eight participants. For the other BOA agents this was not possible, as their original counterparts did not participate in the ANAC 2011 competition. Therefore, for each of these agents we ran a modified tournament in which we added the original agent to the pool of ANAC 2011 agents, resulting in a tournament with nine participants. Next, we repeated this process for the BOA agents and evaluated the similarity of the results.

Agent	Amsterdam	Camera	Car	Energy	Grocery	Company Acquisition	Laptop	Nice or Die	Mean utility
HardHeaded	0.891	0.818	0.961	0.664	0.725	0.747	0.683	0.571	0.757
Gahboninho	0.912	0.659	0.928	0.681	0.667	0.744	0.726	0.571	0.736
Agent K2	0.759	0.719	0.922	0.467	0.705	0.777	0.703	0.429	0.685
IAMhaggler 2011	0.769	0.724	0.873	0.522	0.725	0.814	0.749	0.300	0.685
BRAMAgent	0.793	0.737	0.815	0.420	0.724	0.744	0.661	0.571	0.683
The Negotiator	0.792	0.744	0.913	0.524	0.716	0.748	0.674	0.320	0.679
Nice Tit for Tat	0.733	0.765	0.796	0.508	0.759	0.767	0.660	0.420	0.676
Value Model Agent	0.839	0.778	0.935	0.012	0.767	0.762	0.661	0.137	0.611

Table 3.2: ANAC 2011 reference results of the original agents using our hardware (n = 10). Best results are marked bold.

For our experimental setup we used computers that were slower compared to the IRIDIS high-performance computing cluster that was used to run ANAC 2011. As we were therefore unable to reproduce exactly the same data as in Appendix D, we first recreated our own ANAC 2011 tournament data as depicted in Table 3.2, which is used as our baseline to benchmark the decoupled agents. The difference in performance caused small changes compared to the official ANAC 2011 ranking, causing Agent K2 to move up from 5th to 3rd place.

Table 3.3 provides an overview of the results. We evaluated the performance in terms of the the difference in overall utility as well as the difference in time of agreement between the original and the BOA agents. The table does not list the agents that were not decoupled, and we also omitted *The Negotiator Reloaded* from the test set, as this agent was already submitted as a fully decoupled BOA agent.

From the results, we can conclude that the variation between the original and the BOA version is minimal; the majority of the standard deviations for both the difference in overall utility and time of agreement are close to zero. The largest difference between the original and decoupled agents with regard to the average time of agreement is 0.010 (Agent Smith); and for the average utility the largest difference is 0.015 (BRAMAgent2). Hence, in all cases the BOA agents and their original counterparts show comparable performance.

Agent	Diff. time agr.	SD time agr.	Diff. utility	SD utility
Agent K [130]	0.001	0.003	0.006	0.006
Agent Smith [249]	0.010	0.010	0.004	0.006
FSEGA [226]	0.001	0.004	0	0.003
IAMcrazyHaggler [261]	-0.004	0.012	0.003	0.013
IAMhaggler [261]	0.003	0.015	0.002	0.011
Nozomi	0.003	0.009	0.004	0.008
Yushu [4]	0.002	0.004	0.002	0.005
Agent K2 [132]	0.002	0.009	0.001	0.005
BRAMAgent [86]	0.004	0.011	0	0.006
Gahboninho [35]	0.001	0.008	0.006	0.005
HardHeaded [250]	-0.003	0.003	-0.009	0.004
IAMhaggler 2011 [263]	-0.010	0.013	-0.002	0.003
Nice Tit for Tat [29]	0.006	0.010	-0.008	0.005
The Negotiator [67]	0	0.002	0	0.004
BRAMAgent2	0.002	0.011	-0.015	0.012
IAMhaggler 2012	-0.005	0.006	-0.013	0.003
OMAC Agent [54]	0.003	0.003	0.012	0.015

Table 3.3: Differences in overall utility and time of agreement between the original agents and their decoupled version. Positive difference means the BOA agent performed better.

# 3.4 Conclusion

This chapter introduces an architecture that distinguishes the bidding strategy, the opponent model, and the acceptance condition in negotiation agents, and recombines these components to systematically explore the space of automated negotiation strategies. The main idea behind the BOA architecture is that we can identify several components in a negotiating agent, all of which can be optimized individually. Our motivation in the end is to create a proficient negotiating agent by combining the best components.

We have shown that many of the existing negotiation strategies can be re-fitted into our architecture. We identified and classified the key components in them, and we have demonstrated that the original agents and their decoupled versions have identical behavior and similar performance.

With the BOA framework in place, the obvious direction to take is to analyze the BOA components in isolation, which we will do in the subsequent chapters. After identifying the best performing components, we answer in Chapter 10 whether

combining effective components leads to better overall results, and whether an optimally performing agent can be created by taking the best of every component. We also answer the question which of the BOA components turns out to be most important with regard to the overall performance of an agent. Our architecture allows us to make these questions precise and provides a tool for answering them.

# 4

# EFFECTIVE ACCEPTANCE CONDITIONS

An essential part of our framework outlined in Chapter 3 is the acceptance strategy of an agent. In every negotiation with a deadline, one of the negotiating parties must accept an offer to avoid a break off. As a break off is usually an undesirable outcome for both parties, it is important that a negotiator employs a proficient mechanism to decide under which conditions to accept. When designing such conditions, one is faced with the acceptance dilemma: accepting the current offer may be suboptimal, as better offers may still be presented before time runs out. On the other hand, accepting too late may prevent an agreement from being reached, resulting in a break off with no gain for either party. Motivated by the challenges of bilateral negotiations between automated agents and by the results and insights of the automated negotiating agents competition of 2010, we classify and compare state-of-the-art generic acceptance conditions in this chapter. We perform extensive experiments to compare the performance of various acceptance conditions in combination with a broad range of bidding strategies and negotiation scenarios. Furthermore, we propose new acceptance conditions and we demonstrate that they outperform the other conditions. We also provide insight into why some conditions work better than others and investigate correlations between the properties of the negotiation scenario and the efficacy of acceptance conditions.

This chapter is based on the following publications:

Tim Baarslag, Koen Hindriks, and Catholijn Jonker. Effective acceptance conditions in real-time automated negotiation. *Decision Support Systems*, 60(0):68–77, 2014. Automated Negotiation Technologies and their Applications

Tim Baarslag, Koen Hindriks, and Catholijn Jonker. Acceptance conditions in automated negotiation. In Takayuki Ito, Minjie Zhang, Valentin Robu, and Tokuro Matsuo, editors, Complex Automated Negotiations: Theories, Models, and Software Competitions, volume 435 of Studies in Computational Intelligence, pages 95–111. Springer Berlin Heidelberg, 2013

## 4.1 Introduction

In 2010, seven new negotiation strategies were created to participate in the first automated negotiating agents competition (ANAC 2010, see Appendix C) in conjunction with the Ninth International Conference on Autonomous Agents and Multiagent Systems (AAMAS-10). During post tournament analysis of the results, it became apparent that different agent implementations use various conditions to decide when to accept an offer. It is important for every negotiator to employ such a mechanism to decide under which conditions to accept, because in every negotiation with a deadline, one of the negotiating parties has to accept in order to avoid a break off. However, designing a proper acceptance condition is a difficult task: accepting too late may result in the break off of a negotiation, while accepting too early may result in suboptimal agreements.

The importance of choosing an appropriate acceptance condition is confirmed by the results of ANAC 2010 (see Table 4.1). Agents with simple acceptance conditions were ranked at the bottom, while the more sophisticated time- and utility-based conditions obtained a higher score. For instance, the low ranking of *Agent Smith* was due to a mistake in the implementation of the acceptance condition [249].

Despite its importance, the theory and practice of acceptance conditions has not yet received much attention. The goal of this chapter is to classify current approaches and to compare acceptance conditions in an experimental setting. Thus in this chapter we will concentrate on the final part of the negotiation process: the acceptation of an offer. We focus on decoupled acceptance conditions: i.e., generic acceptance conditions that can be used in conjunction with an arbitrary bidding strategy and hence, fit into the BOA architecture described in Chapter 3. The reason for this is straightforward: we want to be able to re-incorporate the acceptance conditions that have been found most effective into new agent designs; therefore, the acceptance conditions under investigation should not be coupled with a specific agent implementation.

The contribution of this chapter is fourfold:

- 1. We give an overview and provide a categorization of current decoupled acceptance conditions.
- 2. We introduce a formal negotiation model that supports the use of arbitrary acceptance conditions.
- 3. We compare a large selection of current generic acceptance conditions and evaluate them in an experimental setting.
- 4. We propose new acceptance conditions and test them against established acceptance conditions, using varying types of bidding techniques.

The remainder of this chapter is organized as follows. Section 4.2 defines a formal model of accepting in negotiation and provides an overview of current acceptance

Rank	Agent	Acceptance condition
1	Agent K	Time and utility based
2	Yushu	Time and utility based
3	Nozomi	Time and utility based
4	IAMhaggler	Utility based only
5	FSEGA	Utility based only
6	IAM crazy Haggler	Utility based only
7	Agent Smith	Time and utility based

Table 4.1: An overview of the rank of every agent in ANAC 2010 and the type of acceptance conditions that they employ. Agents using time and utility based acceptance conditions were ranked at the top, except for *Agent Smith*, which had a faulty acceptance mechanism.

conditions. In Section 4.3, we also consider combinations of acceptance conditions. Section 4.4 discusses our experimental setup and results, which demonstrate that some combinations outperform traditional acceptance conditions. Finally, Section 4.5 outlines the conclusions of this chapter.

# 4.2 Acceptance Conditions in Negotiation

We focus on acceptance conditions that are decoupled: i.e. generic acceptance conditions that are not tied to a specific agent implementation and hence can be used in conjunction with an arbitrary bidding strategy. We first define a general negotiation model that fits current decoupled acceptance conditions. We have surveyed existing negotiation agents to examine the acceptance conditions that they employ. We then categorize them according to the input that they use in their decision making process.

# 4.2.1 A Formal Model of Accepting

We briefly review our definitions of Section 2.2.2. The interaction between the agents is regulated by the alternating-offers protocol supplemented with a real time line  $\mathcal{T}$ , represented here by  $\mathcal{T} = [0, 1]$ , so that the deadline occurs at t = 1. This is the same setup as [82], with the exception that issues are not necessarily real-valued and both agents have the same deadline.

We represent by  $x_{A\to B}^t$  the negotiation outcome proposed by agent A to agent B at time t. A negotiation thread (cf. [75, 229]) between two agents A and B at time  $t \in \mathcal{T}$  is defined as a finite sequence

$$H_{A \leftrightarrow B}^{t} := \left(x_{p_1 \to p_2}^{t_1}, x_{p_2 \to p_3}^{t_2}, x_{p_3 \to p_4}^{t_3}, \dots, x_{p_n \to p_{n+1}}^{t_n}\right), \tag{4.1}$$

which satisfies the following constraints:

- 1. The offers are ordered over time  $\mathcal{T}$ :  $t_k \leq t_l$  for  $k \leq l$ .
- 2. The offers are alternating between the agents:  $p_k = p_{k+2} \in \{A, B\}$  for all k.
- 3. All  $t_i$  represent instances of time  $\mathcal{T}$ , with  $t_n \leq t$ ,
- 4. The agents exchange complete offers:  $x_{p_k \to p_{k+1}}^{t_k} \in \Omega$  for  $k \in \{1, \dots, n\}$ .

The last element of  $H_{A\leftrightarrow B}^t$  may also be equal to *Accept* or *End*. We will say a negotiation thread is *active* if this is not the case.

We now formally define how an agent reaches the decision to accept. When agent A receives an offer  $x_{B\to A}^t$  from agent B sent at time t, it has to decide at a later time t'>t whether to accept the offer, or to send a counter-offer  $x_{A\to B}^{t'}$ . Given a negotiation thread  $H_{A\leftrightarrow B}^t$  between agents A and B, we can formally express the action performed by A with an action function  $X_A$ :

$$X_{A}(t', x_{B \to A}^{t}) = \begin{cases} End & \text{if } t' \ge 1\\ Accept & \text{if } \mathbf{AC}_{A}(t', x_{A \to B}^{t'}, H_{A \leftrightarrow B}^{t})\\ Offer \ x_{A \to B}^{t'} & \text{otherwise} \end{cases}$$
(4.2)

Note that we extend the setting of [82, 229] by introducing the acceptance condition  $\mathbf{AC}_A$  of an agent A. When used in this way, the model enables us to study arbitrary decoupled acceptance conditions. The acceptance condition  $\mathbf{AC}_A$  takes as input

$$\mathcal{I} = (t', x_{A \to B}^{t'}, H_{A \leftrightarrow B}^{t}), \tag{4.3}$$

the tuple containing the current time t', the offer  $x_{A\to B}^{t'}$  that the agent considers as a bid (in line with the bidding strategy the agent uses), and the active negotiation thread  $H_{B\leftrightarrow A}^t$ .

The resulting action given by the function  $X_A(t', x_{B\to A}^t)$  is used to extend the current negotiation thread between the two agents. If the agent does not accept the current offer, and the deadline has not been reached, it will prepare a counter-offer  $x_{A\to B}^{t'}$  by using a bidding strategy or *tactic* to generate new values for the negotiable issues. As explained in Section 2.3.3, tactics can take many forms, e.g. time-dependent, resource dependent, imitative, and so on [229]. In our setup we will consider the tactics as given and try to optimize the accompanying acceptance conditions.

# 4.2.2 Acceptance Conditions

Let an active negotiation thread

$$H_{A \leftrightarrow B}^t = \left(x_{p_1 \to p_2}^{t_1}, x_{p_2 \to p_3}^{t_2}, \dots, x_{A \to B}^{t_{n-1}}, x_{B \to A}^{t_n}\right),$$

be given at time  $t' > t = t_n$ , so that it is agent A's turn to perform an action.

The action function  $X_A$  of an agent A uses an acceptance condition  $\mathbf{AC}_A(\mathcal{I})$  to decide whether to accept, as defined by equation (4.2). In practice, most agents do not use the full negotiation thread to decide whether it is time to accept. For instance many agent implementations, such as [82, 83, 229], use the following implementation of  $\mathbf{AC}_A(\mathcal{I})$ :

$$\mathbf{AC}_A(t', x_{A \to B}^{t'}, H_{A \leftrightarrow B}^t) \iff u_A(x_{B \to A}^t) \ge u_A(x_{A \to B}^{t'}).$$

That is, A will accept when the utility  $u_A$  of the opponent's last offer at time t is greater than the value of the offer agent A is ready to send out at time t'. The acceptance condition above depends on the agent's upcoming offer  $x_{A\to B}^{t'}$ . For  $\alpha, \beta \in \mathbb{R}$  this may be generalized as follows:

$$\mathbf{AC}_{\text{next}}^{\mathcal{I}}(\alpha, \beta) \iff \alpha \cdot u_A(x_{B \to A}^t) + \beta \ge u_A(x_{A \to B}^{t'}). \tag{4.4}$$

We can view  $\alpha$  as the scale factor by which we multiply the opponent's bid, while  $\beta$  specifies the minimal 'utility gap' [125] that is sufficient to accept.

Analogously, we have acceptance conditions [112, 125, 226, 261] that rely on the agent's previous offer  $x_{A\to B}^{t_{n-1}}$ :

$$\mathbf{AC}_{\mathrm{prev}}^{\mathcal{I}}(\alpha,\beta) \iff \alpha \cdot u_A(x_{B\to A}^t) + \beta \ge u_A(x_{A\to B}^{t_{n-1}}). \tag{4.5}$$

Note that this acceptance condition does not take into account the time that is left in the negotiation, nor any offers made previous to time t. However, it is important to bear in mind that the behavior of the acceptance condition may still be influenced implicitly by these factors, because of the possibility that the bidding strategy takes such factors into account.

Other acceptance conditions may rely on other measures, such as the remaining negotiation time or a utility threshold. For example, there is a very simple acceptance criterion [226, 249, 261] that only compares the opponent's previous offer with a threshold  $\alpha$ :

$$\mathbf{AC}_{\mathrm{const}}^{\mathcal{I}}(\alpha) \stackrel{\mathrm{def}}{\Longleftrightarrow} u_A(x_{B\to A}^t) \ge \alpha.$$
 (4.6)

Last but not least, instead of considering utility, agents (such as [249]) may employ a time-based condition to accept after a certain amount of time  $T \in \mathcal{T}$  has passed:

$$\mathbf{AC}_{\text{time}}^{\mathcal{I}}(T) \iff t' \ge T.$$
 (4.7)

We will omit the superscript  $\mathcal{I}$  in equations (4.4) to (4.7) when it is clear from the context. We will use these general acceptance conditions to classify existing acceptance mechanisms in the next section.

Acceptance Condition	$\alpha$	β	T	Agent
$\mathbf{AC}_{\mathrm{prev}}(\alpha, \beta)$	1.03	0	-	FSEGA,
				Bayesian Agent
	1	0	-	Agent Smith
	1.02	0	-	IAM(crazy)Haggler
	1	0.02	-	ABMP
$\mathbf{AC}_{\mathrm{next}}(lpha,eta)$	1	0	-	FSEGA, Boulware,
				Conceder, Trade-off,
				Equilibrium strategies
	1.02	0	-	IAM(crazy)Haggler
	1.03	0	-	Bayesian Agent
$\mathbf{AC}_{\mathrm{const}}(lpha)$	1	-	-	FSEGA
	0.9	-	-	Agent Smith
	0.88	-	-	IAM(crazy)Haggler
$\mathbf{AC}_{\mathrm{time}}(T)$	-	-	0.92	Agent Smith

Table 4.2: A selection of existing decoupled acceptance conditions found in literature and current agent implementations.

### 4.2.3 Existing Acceptance Conditions

We give a short overview of decoupled acceptance conditions used in literature and current agent implementations. We are primarily interested in acceptance conditions that are not specifically designed for a single agent. We do not claim the list below is complete; however it serves as a good starting point to categorize current decoupled acceptance conditions. We surveyed the entire pool of agents of ANAC 2010, including Agent K, Nozomi [131], Yushu [4], IAM(crazy)Haggler [261], FSEGA [226], and Agent Smith [249]. We also examined well-known agents from literature, such as the Trade-off agent [76], the Bayesian learning agent [112], ABMP [125], equilibrium strategies of [83], and time-dependent negotiation strategies as defined in Section 2.3.3, i.e., the Boulware and Conceder tactics.

Listed in Table 4.2 is a selection of generic acceptance conditions found.

Some agents also use logical combinations of different acceptance conditions at the same time. This explains why some agents are listed multiple times in the table. For example, both *IAMHaggler* and *IAMcrazyHaggler* [261] accept precisely when

$$\mathbf{AC}_{\mathrm{const}}(0.88) \vee \mathbf{AC}_{\mathrm{next}}(1.02,0) \vee \mathbf{AC}_{\mathrm{prev}}(1.02,0).$$

We will not focus on the many possible combinations of all acceptance conditions that may thus be obtained; we will study the basic acceptance conditions in isolation with varying parameters. However in addition to this, we study a small selection of combinations in Section 4.3. We leave further combinations for future research.

As can be seen from Table 4.2, the most commonly used acceptance condition in our sample is  $\mathbf{AC}_{\text{next}} = \mathbf{AC}_{\text{next}}(1,0)$ , which is the familiar condition of accepting when the opponent's last offer is better than the planned offer of the agent. The function  $\beta \mapsto \mathbf{AC}_{\text{prev}}(1,\beta)$  can be viewed as an acceptance condition that accepts when the utility gap [125] between the parties is smaller than  $\beta$ . We denote this condition by  $\mathbf{AC}_{\text{gap}}(\beta)$ .

# 4.3 Combined Acceptance Conditions

We define three acceptance conditions that are designed to perform well in conjunction with an arbitrary bidding strategy. This will incorporate all ideas behind the traditional acceptance conditions we have described so far. We will show in Section 4.4 that they work better than the majority of simple generic conditions listed in Table 4.2.

From a negotiation point of view, it makes sense to alter the behavior of an acceptance condition when time is running short. For example, many ANAC agents such as Yushu, Nozomi and FSEGA [4, 226, 131] split the negotiation into different intervals of time and apply different sub-strategies to each interval.

The basic idea behind combined acceptance conditions  $\mathbf{AC}_{\text{combi}}$  is similar. In case the bidding strategy plans to propose a deal that is worse than the opponent's offer, we have reached a consensus with our opponent and we accept the offer. However, if there still exists a gap between our offer and time is short, the acceptance condition should wait for an offer that is not expected to improve in the remaining time. Thus  $\mathbf{AC}_{\text{combi}}$  is designed to be a proper extension of  $\mathbf{AC}_{\text{next}}$ , with adaptive behavior based on recent bidding behavior near the deadline.

To define  $AC_{combi}$ , suppose an active negotiation thread

$$H_{A \leftrightarrow B}^t = \left(x_{p_1 \to p_2}^{t_1}, x_{p_2 \to p_3}^{t_2}, \dots, x_{A \to B}^{t_{n-1}}, x_{B \to A}^{t_n}\right),$$

is given at time  $t' > t = t_n > \frac{1}{2}$  near the deadline, when it is agent A's turn. Note that there is r = 1 - t' time remaining in the negotiation, which we will call the remaining time window. A good sample of what might be expected in the remaining time window consists of the bids that were exchanged during the previous time window  $W = [t' - r, t'] \subseteq \mathcal{T}$  of the same size.

Let

$$H_{B\to A}^W = \left\{ x_{B\to A}^s \in H_{A\leftrightarrow B}^t \mid s \in W \right\}$$

denote all bids offered by B to A in time window W. We can now formulate the average and maximum utility that was offered during the previous time window in the negotiation thread  $H = H_{B \to A}^W$ :

$$MAX^W = \max_{x \in H} u_A(x),$$

and

$$AVG^W = \frac{1}{|H|} \sum_{x \in H} u_A(x).$$

We let  $\mathbf{AC}_{\text{combi}}(T, \alpha)$  accept at time t' exactly when the following holds:  $\mathbf{AC}_{\text{next}}$  indicates that we have to accept, or we have almost reached the deadline  $(t' \geq T)$  and the current offer suffices (i.e. better than  $\alpha$ ) given the remaining time:

$$\mathbf{AC}_{\text{combi}}(T, \alpha)$$

$$\stackrel{\text{def}}{\Longleftrightarrow} \qquad (4.8)$$

$$\mathbf{AC}_{\text{next}} \vee \mathbf{AC}_{\text{time}}(T) \wedge (u_A(x_{B \to A}^t) \ge \alpha).$$

Note that Equation (4.8) defines  $\mathbf{AC}_{\text{combi}}(T,\alpha)$  in such a way that it splits the negotiation time into two phases: [0,T) and [T,1], with different behavior in both cases.

We will consider three different combined acceptance conditions:

- 1.  $\mathbf{AC}_{\text{combi}}(T, \text{MAX}^W)$ : the current offer is good enough when it is better than all offers seen in the previous time window W,
- 2.  $\mathbf{AC}_{\text{combi}}(T, \text{AVG}^W)$ : the offer is better than the average utility of offers during the previous time window W,
- 3.  $\mathbf{AC}_{\text{combi}}(T, \text{MAX}^{\mathcal{T}})$ : the offer should be better than any bid seen before.

# 4.4 Experiments

In order to experimentally test the efficacy of an acceptance condition, we considered a negotiation setup with the following characteristics. We equipped a set of agents (as defined later) with an acceptance condition, and measured the result against other agents in the following way. Suppose agent A is equipped with acceptance condition  $\mathbf{AC}_A$  and negotiates with agent B. The two parties may reach a certain outcome  $\omega \in \Omega$ , for which A receives the associated utility  $u_A(\omega)$ . The score for A is averaged over all trials on various domains (see Section 4.4.1), alternating between the two preference profiles defined on that domain. E.g., on the negotiation scenario between England and Zimbabwe, A will play both as England and as Zimbabwe against all others. This average utility score is then an indication of the efficacy of  $\mathbf{AC}_A$ .

For our experimental setup we employed Genius as described in Appendix A. It supports the alternating offer protocol with a real-time deadline as outlined in our negotiation model. The default negotiation time in Genius and in the setup of ANAC is 3 minutes per negotiation session; therefore we use the same value in our experiments.

#### 4.4.1 Detailed Experimental Setup

#### Agents

We use the negotiation strategies that were submitted to The Automated Negotiating Agents Competition (ANAC 2010, see Appendix C). The seven agents that participated in ANAC 2010 were implemented by various international research groups of negotiation experts. Firstly, we removed the built-in acceptance mechanism from this representative group of agents; this left us with its pure bidding strategies. In terms of our BOA architecture described in Chapter 3, we replaced the acceptance strategy of the agents, but we left the bidding strategy and opponent modeling component intact. As outlined in our negotiation model, this procedure allowed us to test arbitrary acceptance conditions in tandem with any ANAC tactic.

We aimed to tune our acceptance conditions to the top performing ANAC 2010 agents. Therefore we selected the top 3 of ANAC agents that were submitted by different research groups, namely Agent K, Yushu and IAMhaggler (we omitted Nozomi as the designing group also implemented Agent K, cf. Table 4.1). For the set of opponents, we selected all agents from ANAC 2010, for the acceptance conditions should be tested against a wide array of strategies. The opponents also had their built-in acceptance conditions removed (and hence were not able to accept), so that differences in results would depend entirely on the acceptance condition under consideration. To test the efficacy of an acceptance condition, we equipped the top 3 bidding strategies with this condition and compared the average utility obtained by the three agents when negotiating against their opponents.

#### **Domains**

The specifics of a negotiation domain can be of great influence on the negotiation outcome [113]. Acceptance conditions have to be assessed on negotiation domains of different size and complexity. Negotiation results also depend on the *opposition* of the parties' preferences (see Section 2.2.4). Strong opposition is typical of competitive domains, when a gain for one party can be achieved only at a loss for the other party. Conversely, weak opposition means that both parties achieve either losses or gains simultaneously.

With this in mind, we aimed for a good spread of negotiation characteristics by selecting four different negotiation scenarios with two preference profiles each (see Table 4.3). We picked two domains from the three that were used in ANAC 2010 (cf. Appendix C). We also selected two negotiation scenarios from the ANAC 2011 competition (cf. Appendix D) to include both a smaller and a larger domain to our experimental setup.

We omitted the largest domains that featured in ANAC 2010 and 2011, as some

	Laptop	Itex-Cyp	Eng-Zim	Grocery
Size	27	180	576	1600
Opposition	Weak	Strong	Medium	Medium
Mean utility	0.67	0.48	0.58	0.44
Nash Point	(1.00, 0.82)	(0.72, 0.67)	(0.91, 0.73)	(0.84, 0.90)
K-S Point	(0.87, 0.87)	(0.72, 0.67)	(0.82, 0.79)	(0.84, 0.90)

Table 4.3: The eight preference profiles from ANAC 2010 and ANAC 2011, as used in the experiments. The rows indicate respectively: the size of the outcome space, the level of opposition, the arithmetic mean utility that can be obtained in the scenario, and the location of the Nash point and Kalai Smorodinsky point.

ANAC 2010 agents did not scale well and had too many difficulties to make these scenarios reliable for testing. Additionally, in contrast to the 2010 competition, ANAC 2011 introduced discount factors for some of the scenarios. We removed these discount factors to ensure compatibility with the ANAC 2010 agents.

We shortly describe our negotiation scenarios here; for more detailed information, we refer to Appendix C and D.

Our smallest scenario is called *Laptop*. In this scenario, a seller and a buyer, negotiate over the specifications of a laptop. There are three issues: the laptop brand, the size of the hard disk, and the size of the external monitor. Each issue has only three options, making 27 possible outcomes. If the two parties are able to find the outcomes that are mutually beneficial to both, then they are happy to do business together with high utility scores on both sides. This can be confirmed in Table 4.3: the scenario has the highest arithmetic mean utility, and the most favorable Nash and Kalai-Smorodinsky point.

Our second scenario is taken from [137], which describes a buyer—seller business negotiation. There are four issues that both sides have to discuss: the price of the components, delivery times, payment arrangements and terms for the return of possibly defective parts. The opposition between the parties is strong in this domain, as the manufacturer and consumer have naturally opposing requirements. Even the Nash point utilities are quite low for both parties. Altogether, there are 180 potential offers that contain all combinations of values for the four issues.

Third, the domain taken from [159, 165] involves a case where *England* and *Zimbabwe* negotiate an agreement on tobacco control. The leaders of both countries must reach an agreement on five issues. *England* and *Zimbabwe* have contradictory preferences for the first two issues, but the other issues have options that are jointly preferred by both sides. The domain has a total of 576 possible agreements.

Our final negotiation case concerns the *Grocery* scenario, which models a shopping negotiation in a local supermarket. The negotiation is between two persons having

different tastes, who wish to buy groceries together. The discussion is about five product categories with four to five possible options, resulting in a scenario with 1600 possible outcomes. The preferences are modeled in such a way that a good outcome is achievable for both, so the Nash and Kalai-Smorodinsky point utilities are high for both parties; however, the outcome space is scattered (resulting in a relatively low mean utility), so agents must explore it considerably to find the jointly profitable ones.

To compensate for any utility differences in the preference profiles, the agents play both sides of every scenario.

#### **Acceptance Conditions**

For each acceptance condition we tested all  $3 \times 7 = 21$  pairings of agents, playing with each of the 8 different preference profiles. We ran every experiment a total of N=15 times, so that altogether each acceptance condition was tested  $21 \times 8 \times 15 = 2520$  times in total. This resulted in running as many negotiations, and as every negotiation lasts 3 minutes, the experiments took 126 hours of cpu time. We selected a wide range of 102 acceptance conditions for experimental testing, as shown in Table 4.4. The different values of parameters will be discussed in the section below.

Acceptance Condition	Ranges	Increments
$\mathbf{AC}_{\mathrm{prev}}(lpha,eta)$	$\alpha \in [1, 1.05), \beta \in [0, 0.1)$	for $\alpha$ : 0.01, for $\beta$ : 0.02
$\mathbf{AC}_{\mathrm{next}}(lpha,eta)$	$\alpha \in [1, 1.05), \beta \in [0, 0.1)$	for $\alpha$ : 0.01, for $\beta$ : 0.02
$\mathbf{AC}_{\mathrm{const}}(lpha)$	$\alpha \in [0,1)$	0.05
$\mathbf{AC}_{\mathrm{time}}(T)$	$T \in [0,1)$	0.05
$\mathbf{AC}_{\mathrm{combi}}(T, \mathrm{MAX}^W)$	$T \in [0.95, 1)$	0.01
$\mathbf{AC}_{\mathrm{combi}}(T, \mathrm{AVG}^W)$	$T \in [0.95, 1)$	0.01
$\mathbf{AC}_{\mathrm{combi}}(T, \mathrm{MAX}^{\mathcal{T}})$	T = 0.99	-

Table 4.4: The selected ranges and increments for the parameters of different acceptance conditions in the experimental setup.

Additionally, we ran five more experiments with agents having their original, built-in acceptance mechanism in place. That is, we also tested the original agents' coupled acceptance mechanism for comparison purposes. As we cannot for example, equip  $Agent\ K$  with the coupled acceptance condition of Yushu, we tested the built-in mechanism by having each agent employ its own mechanism.

# 4.4.2 Hypotheses and Experimental Results

The experiments considered here are designed to discuss the main properties and drawbacks of the acceptance conditions listed above. We formulate several hypotheses

Acceptance							Agt.
Condition	lpha	$oldsymbol{eta}$	T	Utility	SD	$\mathbf{Agt.}\%$	utility
$\mathbf{AC}_{\mathrm{prev}}(\alpha,\beta)$	1	0	-	0.680	0.0084	80%	0.851
	1	0.04	-	0.711	0.0094	84%	0.842
	1	0.08	-	0.722	0.0076	87%	0.827
	1.02	0.04	-	0.723	0.0085	86%	0.837
$\mathbf{AC}_{\mathrm{next}}(\alpha, \beta)$	1	0	-	0.683	0.0112	81%	0.843
	1	0.04	-	0.727	0.0067	87%	0.833
	1	0.08	-	0.731	0.0057	89%	0.819
	1.02	0.04	-	0.737	0.0060	89%	0.830
$\mathbf{AC}_{\mathrm{const}}(\alpha)$	0.20	-	-	0.492	0.0025	100%	0.492
	0.55	-	-	0.619	0.0027	92%	0.671
	0.80	-	-	0.501	0.0078	60%	0.842
	0.90	-	-	0.343	0.0080	36%	0.952
Built-in mechanism	-	-	-	0.737	0.0057	89%	0.774
$\mathbf{AC}_{\text{time}}(T)$	-	_	0.10	0.533	0.0035	100%	0.533
	-	-	0.40	0.548	0.0064	100%	0.548
	-	-	0.70	0.602	0.0062	100%	0.602
	-	-	0.95	0.648	0.0063	100%	0.648
$\mathbf{AC}_{\text{combi}}(T, \text{MAX}^W)$	-	-	0.97	0.756	0.0019	100%	0.756
	-	-	0.98	0.762	0.0031	100%	0.764
	-	-	0.99	0.761	0.0046	98%	0.776
$\mathbf{AC}_{\operatorname{combi}}(T, \operatorname{AVG}^W)$	-	-	0.97	0.739	0.0050	100%	0.739
,	-	-	0.98	0.754	0.0037	100%	0.757
	-	-	0.99	0.759	0.0056	98%	0.774
$\mathbf{AC}_{\text{combi}}(T, \text{MAX}^{\mathcal{T}})$	-	-	0.99	0.737	0.0083	93%	0.796

Table 4.5: A small selection of the various acceptance conditions that were tested, together with average utility obtained and standard deviation. The utility of the best scoring AC of each category is represented in **bold**. The two right-hand side columns show agreement percentages and the utility obtained when an agreement is reached.

with respect to the acceptance conditions we have discussed.

To evaluate the hypotheses below, we have carried out a large number of experiments. A small selection of the results is summarized in Table 4.5. The table shows the average utility obtained by the agents, and the standard deviation (of the N=15 experiments), when equipped with several acceptance conditions. The "average utility of agreements" column represents the average utility obtained by the agent given the fact that they have reached an agreement. When they do not reach an agreement (due to reaching the deadline), they get zero utility. Thus, as a general observation, the following holds:

```
\begin{array}{rcl} (\textit{The acceptance dilemma}) \\ \text{Total average utility} &=& \text{Agreement percentage} \\ && \times \\ && \text{Average utility of agreements.} \end{array}
```

This formula captures the essence of the acceptance dilemma: accepting bad to mediocre offers yields more agreements of relatively low utility; while accepting only the best offers produces less agreements, but of higher utility.

Our first hypothesis is about the simplest condition,  $\mathbf{AC}_{\text{const}}(\alpha)$ , and reads as follows:

#### Hypothesis 4.1

There is no single choice for  $\alpha$  that makes  $\mathbf{AC}_{\mathrm{const}}(\alpha)$  an effective acceptance condition; this is mainly because the optimal choice of  $\alpha$  is very domain-dependent.

First, consider  $\mathbf{AC}_{\mathrm{const}}(0.9)$  and  $\mathbf{AC}_{\mathrm{const}}(0.8)$  by consulting Table 4.5. When they reach an agreement, they receive a very high utility (at least 0.9 or 0.8 respectively), but this happens so infrequently (resp. 60% and 36% of all negotiations), that they are ranked at the bottom when we consider total average utility. On the other hand, choosing a low value for  $\alpha$ , such as using  $\mathbf{AC}_{\mathrm{const}}(0.2)$ , will always result in an immediate agreement, but with one of the lowest possible scores of 0.492.

The best possible choice for  $\alpha$  should therefore be somewhere in the middle between zero and one, and is found to be 0.55 (see Figure 4.1), yielding a payoff of 0.619. Firstly, this is still a suboptimal outcome compared to other AC's, such as the  $\mathbf{AC}_{\text{next}}$  and  $\mathbf{AC}_{\text{combi}}$  variants.

Moreover, it is worth noting that this optimal value may be best on average, but in this case, averaging over all scenarios also hides a lot of information. When we break down our analysis and look at the four domains separately (see the four figures of Figure 4.2), we see that the optimal range of  $\alpha$  differs greatly per domain. For example, on *Itex vs. Cypress*, the optimal choice for  $\alpha$  is around 0.6, while on *Grocery*,

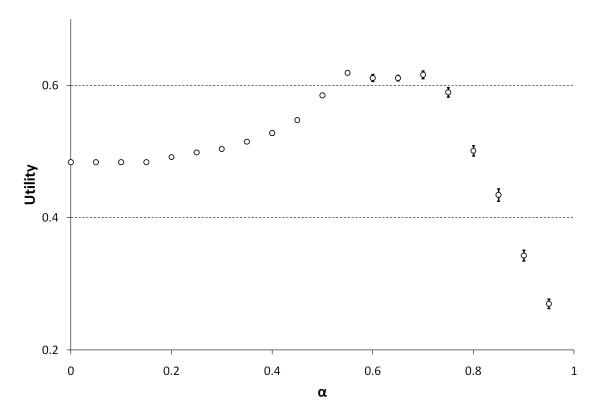


Figure 4.1: The average utility obtained by agents using  $\mathbf{AC}_{const}(\alpha)$ . The vertical error bars indicate one standard deviation to the mean.

the best performing value is in the range of [0.7, 0.8]. On the *Laptop* domain, any choice for  $\alpha \in [0, 0.8]$  is the best  $\mathbf{AC}_{\text{const}}(\alpha)$  can do in this scenario, and will cause the agent to instantly accept most offers.

We conclude that our hypothesis is confirmed: in isolation,  $\mathbf{AC}_{\text{const}}(\alpha)$  is not very advantageous to use. The main reason is that the choice of the constant  $\alpha$  is highly domain-dependent. A very cooperative scenario may have multiple win–win outcomes with utilities above  $\alpha$ .  $\mathbf{AC}_{\text{const}}(\alpha)$  would then accept an offer which is relatively bad, i.e. it could have done much better. On the other hand, in highly competitive domains, it may simply 'ask for too much' and may rarely obtain an agreement. Its value lies mostly in using it in combination with other acceptance conditions such as  $\mathbf{AC}_{\text{next}}$ . It can then benefit the agent by accepting an unexpectedly good offer or a mistake by the opponent.

As we discussed earlier in Section 4.2.3, the acceptance conditions  $\mathbf{AC}_{\text{prev}}(\alpha, \beta)$  and  $\mathbf{AC}_{\text{next}}(\alpha, \beta)$  are standard in literature for  $\alpha \in [1, 1.03]$  and  $\beta \in [0, 0.2]$ . Many agents tend to use these acceptance conditions, as they are well-known and easy to implement. We have formed Hypothesis 4.2 about them.

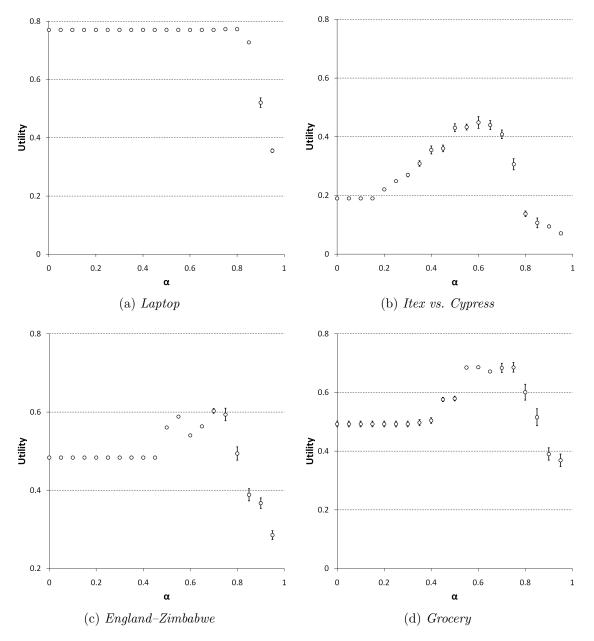


Figure 4.2: The average utility of  $\mathbf{AC}_{\text{const}}(\alpha)$  per negotiation scenario, for  $\alpha \in [0, 1)$ .

#### Hypothesis 4.2

 $\mathbf{AC}_{\mathrm{next}}(\alpha, \beta)$  will outperform  $\mathbf{AC}_{\mathrm{prev}}(\alpha, \beta)$  for all  $\alpha$  and  $\beta$ . However, both conditions will perform worse than combined acceptance conditions, which also take the remaining time into account.

To test this hypothesis, we considered many different values for  $\alpha$  and  $\beta$  in our experiments, with ranges chosen around the values we had found in existing agents

(cf. Table 4.2).

Consulting Table 4.5, the first observation is that  $\mathbf{AC}_{\text{prev}}(\alpha, \beta)$  as well as  $\mathbf{AC}_{\text{next}}(\alpha, \beta)$  already perform much better than  $\mathbf{AC}_{\text{const}}$  for all tested values of  $\alpha$  and  $\beta$ . Higher values for  $\alpha$  and  $\beta$  generally yield a better result, although the differences are quite small. However, given that we average the utility over 15 runs, we are able to statistically distinguish the performance for different values of  $\alpha$  and  $\beta$ . We have found  $\mathbf{AC}_{\text{next}}(\alpha, \beta)$  does indeed outperform  $\mathbf{AC}_{\text{prev}}(\alpha, \beta)$  for all tested values of  $\alpha$  and  $\beta$ , except for  $\beta = 0$  (two-tailed t-test, p < 0.01), thereby partially confirming the hypothesis.

As an example, we have plotted  $\mathbf{AC}_{\text{next}}(1,\beta) = \mathbf{AC}_{\text{gap}}(\beta)$  and  $\mathbf{AC}_{\text{next}}(1,\beta)$  for  $\beta \in [0,1)$  in Figure 4.3. We can confirm that  $\mathbf{AC}_{\text{next}}(1,\beta)$  obtains scores that are significantly higher (using p < 0.01) scores than  $\mathbf{AC}_{\text{prev}}(1,\beta)$ , for  $\beta \neq 0$ .

It makes sense that comparing the opponent's offer to our upcoming offer is more beneficial than comparing it to our previous offer, as  $\mathbf{AC}_{next}$  is always 'one step ahead' of  $\mathbf{AC}_{prev}$ . In general,  $\mathbf{AC}_{next}$  is never worse than  $\mathbf{AC}_{prev}$ , and therefore there seems no reason to use the latter.

One of the top choices for both  $\mathbf{AC}_{\text{next}}$  and  $\mathbf{AC}_{\text{prev}}$ , is setting  $\alpha = 1.02$ , and  $\beta = 0.04$  (interestingly, IAM(crazy)haggler makes the same choice for  $\alpha$ , cf. Table 4.2). However, even for this choice, the combined acceptance conditions  $\mathbf{AC}_{\text{combi}}(T, \text{MAX}^W)$  outperform both of them for all tested values of T (two-tailed t-test, p < 0.01). This also settles the second part of the hypothesis.

The reason for the relatively bad performance of  $AC_{next}$  and  $AC_{prev}$  is that many bidding strategies focus on the 'negotiation dance' [202]. That is, modeling the opponent, trying to make equal concessions and so on. When a strategy does not explicitly take time considerations into account when making an offer, this poses a problem for these two standard acceptance conditions: they rely completely on the bidding strategy to concede to the opponent before the deadline occurs. When the agent or the opponent does not concede enough near the deadline, the standard conditions lead to poor performance.

Our third hypothesis with respect to the time-dependent condition is as follows:

#### Hypothesis 4.3

 $\mathbf{AC}_{\text{time}}(T)$  always reaches an agreement, but of relatively low utility. This utility improves when T gets closer to the deadline.

To evaluate this hypothesis we tested  $\mathbf{AC}_{\text{time}}(T)$  for many possible values of  $T \in [0, 1)$ , a selection of which can be examined in Table 4.5. We have found that the obtained utility increases monotonously with larger T, i.e.: it is optimal to choose the value of T sufficiently close to the deadline, while still allowing enough time to reach a win-win

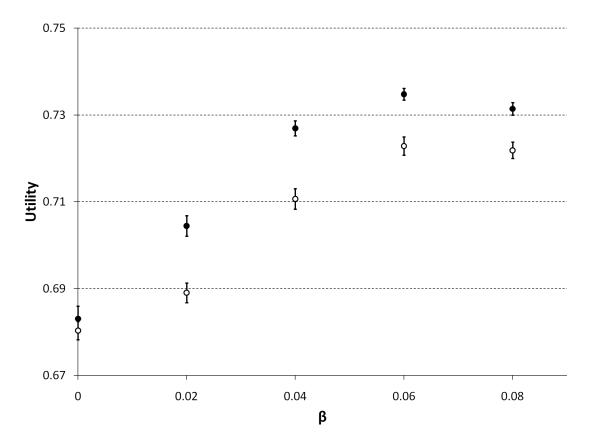


Figure 4.3: The average utility obtained by agents using  $\mathbf{AC}_{\text{next}}(1,\beta)$  (in black), and  $\mathbf{AC}_{\text{prev}}(1,\beta)$  (in white). The vertical error bars indicate one standard deviation to the average utility of N=15 different runs.

agreement. The fact that one has to accept as late as possible when using  $\mathbf{AC}_{\text{time}}(T)$  clearly stems from the fact that we are dealing with undiscounted domains only; see our overall conclusions (Section 11.3.4) for a discussion on possible extensions in this regard.

From observing the acceptance probability of  $\mathbf{AC}_{\text{time}}(T)$  in the experimental results, we see that the agent will always reach an agreement, therefore we consider this part of the hypothesis confirmed.

Regarding the utility of the agreement,  $\mathbf{AC}_{\text{time}}(T)$  with T < 1 is a sensible criterion to avoid a break off at all costs. It is rational to prefer any outcome over a break off of zero utility. However, the resulting deal can be anything. As we can see from the table, this is the reverse situation of  $\mathbf{AC}_{\text{const}}(0.9)$ :  $\mathbf{AC}_{\text{const}}(0.9)$  rarely gets a deal, but when it does, it is of high utility. Conversely,  $\mathbf{AC}_{\text{time}}(T)$  yields a low agreement score (0.648 for T=0.95), but with certainty of agreement. The overall score is the same (0.648), but it is interesting to note that this score is worse than all scores by either  $\mathbf{AC}_{\text{next}}$  or  $\mathbf{AC}_{\text{prev}}$  (two-tailed t-test, p < 0.01). This phenomenon can again be explained by the acceptance dilemma: by accepting any offer near the deadline, it

reaches more agreements, but of relatively low utility.

This insight led us to believe that more consideration has to be given to the remaining time when deciding to accept an offer. That is why we conclude our analysis with combined acceptance conditions, which expand upon the idea to get better deals near the deadline.

When evaluating  $\mathbf{AC}_{\text{combi}}(T, \alpha)$ , we expected the following characteristics. First,  $\mathbf{AC}_{\text{combi}}(T, \alpha)$  is an extension of  $\mathbf{AC}_{\text{next}}$  in the sense that it will accept under broader circumstances. It alleviates some of the mentioned drawbacks of  $\mathbf{AC}_{\text{next}}$  by also accepting when the utility gap between the parties is positive. Also note that in addition to the parameters that current acceptance conditions use, such as my previous bid  $x_{A\to B}^{t_{n-1}}$ , my next bid  $x_{A\to B}^{t'}$ , the remaining time, and the opponent's bid  $x_{B\to A}^{t}$ , this condition employs the entire bidding history  $H_{A\leftrightarrow B}^{t}$  to compute the acceptability of an offer. Therefore we expect better results than with  $\mathbf{AC}_{\text{next}}$ , with more agreements, and when it agrees, we expect a better deal than by using  $\mathbf{AC}_{\text{time}}(T)$ .

We capture this last statement in our final hypothesis:

#### Hypothesis 4.4

The combination  $\mathbf{AC}_{\text{combi}}(T, \alpha)$  outperform other acceptance conditions, such as  $\mathbf{AC}_{\text{time}}(T)$  and  $\mathbf{AC}_{\text{next}}(\alpha, \beta)$ , primarily by getting deals of higher utility.

As is evident from the experimental results, there are two acceptance conditions that dominate the others, namely  $\mathbf{AC}_{\text{combi}}(T, \text{MAX}^W)$ , as well as  $\mathbf{AC}_{\text{combi}}(T, \text{AVG}^W)$  with T close to the deadline. The results are not statistically different for the different values of T, but any of the tested values performs quite well. One of the best AC's of the test is  $\mathbf{AC}_{\text{combi}}(0.98, \text{MAX}^W)$  with a score of 0.762, which is even better than the built-in mechanisms of the agents, and also surpasses the performance of  $\mathbf{AC}_{\text{next}}(\alpha, \beta)$  for any  $\alpha$  and  $\beta$  (significantly so, using a two-tailed t-test, p < 0.01). In particular, it is at least 12% better than  $\mathbf{AC}_{\text{next}}$  (two-tailed t-test, p < 0.01).

Similar to  $AC_{time}$ , the combined conditions still get a deal almost every time, but with a higher payoff. However, the average utility of an agreement is not the highest: the built-in mechanisms and several  $AC_{const}(\alpha)$  conditions get better agreements. But again, we can observe that their agreement rate is also lower, resulting in a higher overall score for the combined conditions. This settles our last hypothesis.

Finally, aiming for the highest utility that has been offered so far (i.e., using  $\mathbf{AC}_{\text{combi}}(T, \text{MAX}^{\mathcal{T}})$ ) is not as successful, mostly due to a big decrease in agreements. The higher utility that is obtained with this condition does not compensate for the loss of utility that is caused by a break off.

## 4.5 Conclusion

In this chapter, we aimed to classify current approaches to generic acceptance conditions and to compare a selection of acceptance conditions in a real-time setting. We presented the challenges and proposed new solutions for accepting offers in current state-of-the-art automated negotiations. The focus of this chapter is on decoupled acceptance conditions (i.e.: general conditions that do not depend on a particular bidding strategy), for which we have defined a formal negotiation model.

Designing an effective acceptance condition is challenging because of the acceptance dilemma: better offers may arrive in the future, but waiting for too long can result in a break off of the negotiation, which is undesirable for both parties.

We have presented and classified many of the standard acceptance conditions that are currently used by negotiating agents, including  $\mathbf{AC}_{\text{next}}$ ,  $\mathbf{AC}_{\text{prev}}$ , and  $\mathbf{AC}_{\text{const}}$ . From our results, it is apparent that they do not always yield optimal agreements, and we established that they perform worse than more sophisticated acceptance conditions.

In addition to classifying and comparing existing acceptance conditions, we have devised three new acceptance conditions by combining existing ones. This included two acceptance conditions that estimate whether a better offer might occur in the future based on recent bidding behavior. These conditions obtained the highest utility in our experiments and hence performed better than the other conditions we investigated. In particular, they outperform the acceptance mechanisms that are used by the top ANAC 2010 agents, and even the winner,  $Agent\ K$ , performs better when equipped with our combined acceptance conditions than with its built-in mechanism.

# 5

# ACCEPTING OPTIMALLY WITH INCOMPLETE INFORMATION

In the previous chapter we classified generic acceptance conditions, and we formulated new ones that performed better in an experimental setting. This chapter takes a different approach by devising theoretically *optimal* solutions. We approach the decision of whether to accept as a *sequential decision problem*, by modeling the bids received as a stochastic process. We argue that this is a natural choice in the context of a negotiation with incomplete information, where the future behavior of the opponent is uncertain. We determine the *optimal acceptance policies* for particular opponent classes and we present an approach to estimate the expected range of offers when the type of opponent is unknown. We apply our method against a wide range of opponents, and compare its performance with acceptance mechanisms of state-of-the-art negotiation strategies. The experiments show that the proposed approach is able to find the optimal time to accept, and improves upon widely used existing acceptance mechanisms.

This chapter is based on the following publication:	
Tim Baarslag and Koen V. Hindriks. Accepting optimally in automated negotiation with incomplete information. In <i>Proceedings of the 2013 International Conference on Autonomous Agents and Multi-agent Systems</i> , AAMAS '13, pages 715–722, Richland, SC, 2013. International Foundation for Autonomous Agents and Multiagent Systems	,

## 5.1 Introduction

Suppose two parties A and B are conducting a negotiation, and B has just proposed an offer to A. A is now faced with a decision: she must decide whether to continue, or to accept the offer that is currently on the table. On the one hand, accepting the offer and ending the negotiation means running the risk of missing out on a better deal in the future. On the other hand, carrying on with the negotiation involves a risk as well, as this gives up the possibility of accepting one of the previous offers. How then, should A decide whether to end or to continue the negotiation?

Of course, A's decision making process will depend on the current offer, as well as the offers that A can expect to receive from B in the future. However, in most realistic cases, agents have only incomplete information about each other [60, 78, 151]. In this chapter, we explore in particular the setting where the opponent has only limited or no knowledge of A's preferences, and the proposals that A receives will therefore be necessarily uncertain. This makes A's task of predicting B's future offers by no means an easy one.

Moreover, predicting B's future offers is only part of the solution: even when A can predict B's moves reasonably well, A still has to decide how to put this information to good use. In other words, even when a probability distribution over the opponent's actions is known, it is not straightforward to translate this into effective negotiation behavior. As an extreme example, consider an opponent R (for Random) who will make random offers with utility uniformly distributed in [0,1]. Suppose furthermore that we can expect to receive two more bids from R until the deadline occurs. R currently makes an offer of utility  $x \in [0,1]$ ; for what x should we accept? Of course, an even better bid than x might come up in one of the two remaining rounds; on the other hand, it might be safer to settle for this bid if x is large enough. For this particular case, we will prove that there is an optimal acceptance strategy, and we show exactly for what x to accept (see Section 5.3).

The main contribution of this chapter is that we address both of A's problems: first, at every stage of the negotiation, we provide a technique to estimate the bidding behavior of various opponent classes by modeling A's dilemma as a stochastic decision problem. For particular opponent classes we are able to provide precise models, and to formulate exact mathematical solutions to our problem. For the second step, using the ranges found earlier, we borrow techniques from optimal stopping theory to find generic, optimal rules for when to accept against a variety of opponents in a bilateral negotiation setting with incomplete information. The solutions proposed are optimal in the sense that there can be no better strategy in terms of utility.

We begin by introducing our approach in Section 5.2, and we apply our methods to find optimal rules in the specific case of opponents that bid randomly in Section 5.3. We then build upon these cases and subsequently work out more realistic scenarios in the following sections. In Section 5.4, we explore opponents that change their

behavior over time, and we determine optimal stopping rules when good estimates of their bidding behavior are known. We extend these results by combining our approach with a state-of-the-art prediction mechanism, and we demonstrate that our approach outperforms existing accepting mechanisms, even when the opponent's behavior is unknown.

# 5.2 Decision Making in Negotiation under Uncertainty

As defined in Section 2.2.2, we focus on a bilateral negotiation, wherein two agents try to reach an agreement while maximizing their own utility using the alternating-offers protocol. However, instead of a real time line, the negotiating parties take turns in exchanging offers for a fixed number of rounds N. In case this deadline is reached before both parties come to an agreement, both receive zero utility. A preference profile is described by a utility function u(x), which maps each possible outcome x in the negotiation domain to a utility in the range [0,1]. If an agent receives an offer x, its acceptance mechanism has to decide whether u(x) is high enough to be acceptable.

## 5.2.1 Stochastic Behavior in Negotiation

Suppose player B is involved in a bilateral negotiation with private preference information, and at some point in time, he has decided that he is satisfied with a utility around u, called his  $target\ utility$ . However, there are many possible bids with approximately this utility for player B. As usual, we call this set of bids X the iso-level bids with utility u. As player B is indifferent between these bids, B may attempt to optimize player A's utility in order to maximize the chance of an agreement. But this is difficult for B to achieve, as he does not know A's preferences. When using the alternating offers protocol, player B cannot simply send out all considered offers as one bundle, but instead, he can only offer them sequentially. Player B typically continues to select different bids from X until his target utility changes; then a new set of iso-level bids is generated, and the process starts again. The order in which player B picks bids from the set of equally preferred bids X will differ per player, but due to incomplete information, he can only select a bid with a particular opponent utility with limited certainty. Therefore, we can reasonably model the offers that are presented to A as a  $stochastic\ process$ .

This kind of stochastic behavior can be observed in practice in the Automated Negotiating Agents Competition (Appendix B). ANAC is a yearly international competition in which negotiation agents compete in an incomplete information setting. Half of the participants of ANAC 2011 [17, 35, 67, 132, 260] were not designed to

explicitly optimize opponent utility and therefore, with the limited information available, simply selected a random element from X; others used opponent modeling techniques that estimate the opponent's preferences in order to select bids closer to the Pareto optimal frontier. However, opponent modeling is seldom capable of making perfect estimates [181]. Consequently, even when player B employs an opponent modeling technique, A will still receive bids of varying utility. Moreover, the agents usually already anticipated the limitations of their opponent model, and therefore randomly chose among the estimated top bids for the opponent [88, 250], adding even further to the random appearance of the utility of their bids. As a result, the negotiation traces of ANAC 2011 showed to a very large extent the stochastic behavior discussed above (see also Figure 5.1). Only 25% of the negotiation moves were an improvement for the opponent over the previous bid; the other 75% of the moves could be classified as selfish, unfortunate, or silent [38].

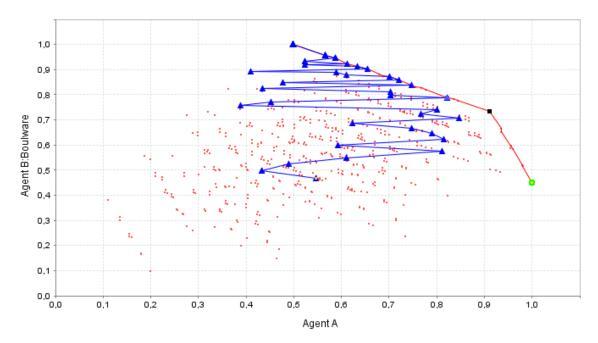


Figure 5.1: Despite the fact that Side B concedes predictably over time, the utility of the offers seem to be randomly distributed around the [0.4, 0.8] interval for Side A, and as a result, the best bids for A occur during the middle of the negotiation.

In the next paragraph, we present our model of bid reception as a stochastic process, and then present optimal stopping techniques to optimize A's expected utility.

# 5.2.2 Optimal Stopping in Negotiation

In 1613, the celebrated astronomer Johannes Kepler wrote a long letter to Strahlendorf in which he describes a great problem that he faced [84, 87]. Kepler had lost his wife and set about finding a new wife through a series of interviews among eleven

candidates. In order not to hurt the feelings of his potential wives, he would have to interview them sequentially and make a decision to marry them before moving on to the next candidate. His problem was: how do I decide to stop looking and settle for one of the candidates? Kepler's problem is now known as an instance of an *optimal stopping problem*: a stochastic decision problem of determining whether to accept among offers appearing sequentially and randomly.

We can frame the problem of accepting a bid as an optimal stopping problem [61], in which an agent is faced with the dilemma of choosing when to take a particular action, in order to maximize an expected reward or minimize an expected cost. In such problems, observations are taken sequentially, and at each stage, one either chooses to stop to collect, or to continue and take the next observation (usually at some specified sampling cost).

The model of bid reception is as follows: at each of a total of N rounds, we receive a bid, which has an associated utility, or value, drawn from a random variable over the unit interval. At this point, we must decide whether to accept the bid, or not. Once we accept, the deal is settled and the negotiation ends. If we continue, then there is no possibility of recalling passed-up offers; i.e., previous offers are unavailable unless they are presented to us again. Hence, at each round, we must decide to either continue or to stop participating in the negotiation, and we wish to act so as to maximize the expected net gain. Once an offer is turned down, and we decide to wait for another bid (at a cost C), the total number of remaining observations decreases by one. We will develop the theory here for arbitrary sampling cost C, but in the remainder of the thesis, we will assume the cost to be zero.

At every stage, the current situation may be described by a state (j, x), which is characterized by two parameters: the number of remaining observations  $j \in \mathbb{N}$ , and the latest received offer  $x \in [0, 1]$ . Let the utility distribution with j rounds remaining be given by a random variable  $X_j$ , with associated distribution function  $F_j$ . We can think of  $X_j$  as the possible utilities we receive when the opponent makes iso-level bids, and  $F_j(u)$  represents the probability of receiving a bid with utility less than or equal to u. The expected payoff is then given by

$$V(j,x) = \max(x, E(V(j-1, X_{j-1})) - C), \tag{5.1}$$

where we abbreviate the second term  $E(V(j-1,X_{j-1}))-C$  as  $v_j$ . This represents the expected value of rejecting the offer at (j,x), and going on for (at least) one more period. Note that  $v_j$  does not depend on x. Thus, using the substitution, we get

$$v_i = E(\max(X_{i-1}, E(V(j-2, X_{i-2})) - C) - C,$$

which leads to the following recurrence relation:

$$\begin{cases} v_0 = 0, \\ v_j = E(\max(X_{j-1}, v_{j-1})) - C. \end{cases}$$
 (5.2)

In [61, 155] it is proven that for any  $s \in \mathbb{R}$ , and for any random variable X with distribution function F for which E(X) is finite, the following holds:

$$E(\max(X, s)) = s + T_F(s),$$

with

$$T_F(s) = \int_0^\infty (1 - F(t)) dt.$$

And therefore the recurrence relation describing  $v_j$  can be written as

$$v_j = v_{j-1} + \int_{v_{j-1}}^{\infty} (1 - F_{j-1}(t)) dt - C.$$
 (5.3)

Thus, if we know the distribution  $F_j$  for every j, we can compute the values  $v_j$  using the above recurrence relation. Then, deciding whether to accept an offer x is simple: if  $x \geq v_j$  we accept, otherwise we reject the offer (see Algorithm 1).

There is however, a serious impediment to using our stochastic decision model in practice: we do not know the distributions of the utility that the opponent will present to us in the upcoming rounds; furthermore, the distributions are highly influenced by the specifics of the negotiation scenario.

However, against specific classes of opponents, we are able to establish these probabilities, and in an exact way. We will first focus our attention on theoretical cases that resemble the relevant cases encountered in practice. In order to develop the theory, we will first take on the extreme case of random opponent behavior, and gradually add complexity as we proceed.

Of course, in a general setting we do not know the opponent's behavior, and in that case we require a method to determine the distributions  $X_j$  for every remaining round j. This means that for every round, we need to estimate the probability of receiving certain utility in *our* utility space. This is the most difficult case, which we will cover at the end of the chapter.

All in all, we consider three different opponent classes:

- 1. Random behavior: fixed and known uniform  $X_j$  in every round; this is solved mathematically in Section 5.3.
- 2. Known time-dependent behavior: changing, but known uniform  $X_j$ ; this is optimally solved in Section 5.4.1.
- 3. Unknown time-dependent behavior: changing and unknown arbitrary  $X_j$ ; covered in Section 5.4.2.

We will start with the first case, where we consider random opponent behavior.

# 5.3 Accepting Random Offers

Suppose an agent A is negotiating with its opponent, and the deadline is approaching, so both agents have only a few more offers to exchange. As argued above, the opponent will often offer bids with varying utility for A, due to its incomplete information of what A exactly wants. This means that from A's point of view, the utility of the presented offers will have a particular stochastic distribution. The aim of A is then to pick the best one given the limited time that is left.

We start by studying the extreme case of a maximally unpredictable opponent, or *Random Walker* (see Section 2.3.3), who makes random bids at every stage of the negotiation. We first solve this case analytically, before moving on to more complicated settings.

There are two crucial properties of Random Walker that make it a simplified case: first, it picks random bids uniformly from the bid space; second, it is stateless; i.e., it uses the same decision function in every round of the negotiation, regardless of the behavior of the other party or the time that has passed. We will weaken both constraints in later stages of this chapter.

# 5.3.1 Uniformly Random Behavior

Using equation (5.2), we can determine the optimal solution against Random Walker, using the added knowledge that every  $X_j$  does not depend on the number of rounds left, and assuming every  $X_j$  is uniformly distributed:

#### Proposition 5.1

Against an opponent who makes random bids of utility uniformly distributed in [0,1], and with j offers still to be observed, one should accept an offer of utility x exactly when  $x \geq v_j$ , where  $v_j$  satisfies the following equation:

$$\begin{cases} v_0 = 0, \\ v_j = \frac{1}{2} + \frac{1}{2}v_{j-1}^2, \end{cases}$$
 (5.4)

This recurrence relation has the following properties:  $v_j$  is monotonically increasing, and

$$\lim_{j \to \infty} v_j = 1.$$

#### Proof.

Let X be the uniform distribution over [0,1] with distribution function F. Playing against R and W alker, all  $X_j$ 's are uniform distributions over [0,1] and hence equal to X. This yields:

$$T_F(s) = \int_s^\infty (1 - F(t)) dt \qquad (5.5)$$

$$= \begin{cases} \frac{1}{2} - s, & s < 0. \\ \frac{1}{2} (1 - s)^2, & 0 \le s \le 1. \\ 0, & s > 1. \end{cases}$$
 (5.6)

Since we are in the case  $0 \le s \le 1$ , we get:

$$v_j = v_{j-1} + \frac{1}{2}(1 - v_{j-1})^2 = \frac{1}{2} + \frac{1}{2}v_{j-1}^2.$$

It is easy to show with recursion that

$$1 - \frac{2}{i} < v_{j-1} < v_j < 1,$$

and therefore,

$$\lim_{j \to \infty} v_j = 1.$$

When we substitute  $v_j = 1 - 2x_j$  in equation (5.4), we get the equivalent relation of the logistic map  $x_j = x_{j-1}(1 - x_{j-1})$  at r = 1, which due to its chaotic behavior does not in general have an analytical solution. However, we have visualized its behavior for  $j \in [0, 200]$  in Figure 5.3 (uniform case). From this, we see that the answer to the question posed in the introduction is as follows: with two rounds to go, one should accept an offer x exactly when  $x \ge v_2 = 0.625$ .

Note that  $\lim_{j\to\infty} v_j = 1$  means we can expect to receive utility arbitrarily close to the maximum given enough time, and that this limit v = 1 is also the fixpoint of recurrence relation (5.4).

#### 5.3.2 Non-Uniform Random Behavior

In Proposition 5.1, we consider random behavior by the opponent in a uniform way; i.e., a scenario where every received utility is equally likely. However, in practice such situations rarely occur. Negotiation scenarios usually enable agents to make trade-offs between multiple issues, resulting in clustering of potential outcomes. Hence, in a typical scenario, even when the opponent chooses bids randomly, the utilities of those bids are *not* distributed uniformly.

A typical example of such a multi-issue negotiation scenario is depicted in Figure 5.2a, and involves a case where *England* and *Zimbabwe* negotiate an agreement on tobacco control (see Section C.2 of the Appendix). The leaders of both countries have contradictory preferences for two issues, but three other issues have options that are jointly preferred by both sides. We will use it as a running example, but the outlined technique can be applied to any negotiation scenario.

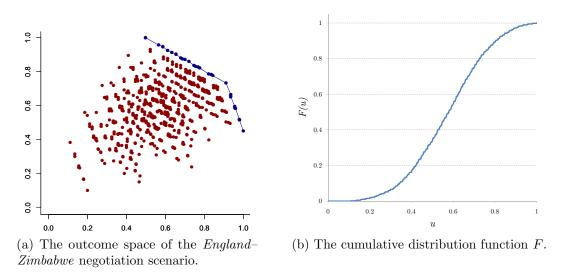


Figure 5.2: The outcome space for player A and B, and the resulting cumulative distribution function for player A.

For such an outcome space, we cannot simplify equation (5.5) any further, so instead, we need to integrate the cumulative distribution function F(x) directly (see Figure 5.2b). Note that F(x) can be computed by the agent, simply by considering the distribution of the utilities of all possible outcomes. Using equation (5.3), we can now compute the values  $v_j$  for a scenario such as England-Zimbabwe; see Figure 5.3.

Note that the value of  $v_j$  for England-Zimbabwe increases faster than in the uniform case, but at the same time it also tends to 1 more slowly. This can be explained by the fact that this outcome space is more sparse in both extremes: since there are less bids of very low utility, it should aim higher at the end of the negotiation, and as there are also less bids of high utility, it should be satisfied more easily at the start of the negotiation.

# 5.3.3 Experiments

In order to test the efficacy of the optimal stopping condition, we first integrated it into a functional negotiating agent. This requires care, as normally, the behavior (and thus the performance) of a negotiating agent is determined by many factors outside of the acceptance mechanism, particularly its bidding strategy. Note however,

j	$\displaystyle egin{aligned} \mathbf{Unif.} \ v_j \end{aligned}$	$egin{aligned} \mathbf{E} ext{-}\mathbf{Z} \ v_j \end{aligned}$
0	0	0
1	0.5	0.5734
2	0.625	0.6449
3	0.6953	0.6855
4	0.7417	0.7134
5	0.7751	0.7344
10	0.8611	0.7953
100	0.9812	0.9338
200	0.9903	0.9586

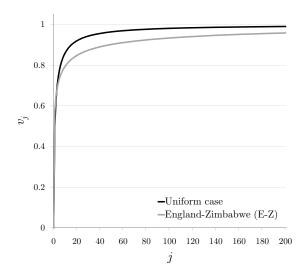


Figure 5.3: The optimal stopping values  $v_j$  for different rounds j versus uniformly random (*Uniform case*) and non-uniformly random (*E-Z*) behavior.

that against Random Walker, bidding strategies with the same acceptance policy perform equally, as it does not matter which offers are sent out. This holds because of three properties:

- 1. Random Walker's offers do not depend on the opponent's behavior; hence, it is not sensitive to the other's bidding strategy;
- 2. Random Walker does not accept any offers; in our experiments, opponents are not allowed to accept, as this could prematurely end the negotiation, without revealing anything about the performance of the acceptance strategies.
- 3. The optimal stopping condition works independently of bids that are sent out.

Taking this into account in our experiments, we opted for an accompanying bidding strategy that is as simple as possible, namely *Hardliner* (see Section 2.3.3). This strategy simply makes a bid of maximum utility for itself and never concedes. Clearly, in a real negotiation setting, this is not a viable bidding tactic as it generally negatively influences the opponent's behavior, but this is of no concern against a non-behavior-based opponent.

Using the BOA framework described in Chapter 3, we combined the Hardliner bidding strategy (using no opponent model) with the optimal stopping condition as the acceptance strategy. We then compared its performance with the strategies of other state-of-the-art agents currently available for our setting. We selected all agents from the ANAC 2010 and 2011 editions (cf. Section C.1 and D.1). We also included the time-dependent tactics (TDT's) as described in Section 2.3.3, such as Hardliner (with concession factor e = 0), Boulware ( $e = \frac{1}{2}$ ), Conceder Linear (e = 1), and Conceder (e = 2) taken from [75]. To analyze the performance of different agents, we employed our GENIUS environment [163] (cf. Appendix A).

#### **Algorithm 1:** Optimal Stopping main decision body

**Input**: The number of remaining rounds j, and the last received bid x by the opponent.

Output: Acceptance or rejection of x. begin

```
offeredUtility \leftarrow getUtility(x);

target \leftarrow determine(v_j);

if offeredUtility \geq target then

\perp return ACCEPT

else

| return Reject // And send a counter-offer
```

For our negotiation scenarios, we opted for the England-Zimbabwe domain described in Section C.2 of the Appendix, and a discretized version of Split the Pie [217, 237], where two players have to reach an agreement on the partition of a pie of size 1. The pie will be partitioned only after the players reach an agreement, in which case one gets  $x \in [0, 1]$ , and the other gets 1 - x. In this scenario,  $Random\ Walker\ makes$  bids of utility uniformly distributed in [0, 1], since it proposes random partitions of the pie.

The results of our experiment in the uniform case and on England-Zimbabwe are plotted in Figure 5.4 and Figure 5.5 respectively, both for N=10 and N=100 negotiation rounds. The optimal stopping condition significantly outperforms all agents (one-tailed t-test, p < 0.01) in all cases.

In the uniform case (cf. Figure 5.4), it obtains the highest score possible both in 10 and in 100 rounds, getting respectively 86% and 98% of the pie on average. Note that this is exactly equal to the theoretical values  $v_{10}$  and  $v_{100}$  shown in the uniform case of Figure 5.3.

On England-Zimbabwe (cf. Figure 5.5), the optimal stopper obtains less utility for N=10 in an absolute sense compared to the uniform case, but the results are even more pronounced relative to the other agents. A moment of reflection makes clear why: given the clustering of bids of medium utility (see Figure 5.2a), there is less chance for  $Random\ Walker$  to propose a very fortunate bid for the opponent. This explains why the acceptance strategies of the other agents perform relatively worse. Note that the end result obtained by the optimal stopper is approximately 0.79 and 0.93 for N=10 and N=100 respectively, which is again equal to the optimal values  $v_{10}$  and  $v_{100}$  shown in the E-Z case of Figure 5.3.

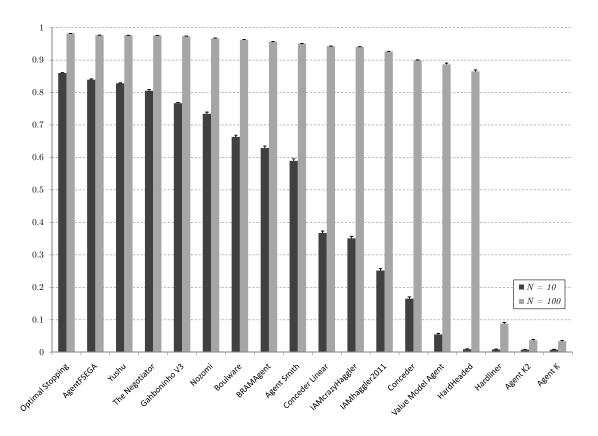


Figure 5.4: The optimal stopping condition outperforms all ANAC agents against uniform *Random Walker* for 10 and 100 rounds. Average utility plotted over 5000 runs; the errors bars indicate one standard deviation to the mean.

#### 5.3.4 When Optimal Stopping Is Most Effective

As is evident from the results, optimal stopping performs better than the other agents against  $Random\ Walker$ . This is to be expected given the fact that no agent could possibly do better; however, the difference with the current state-of-the-art is surprisingly big in some cases, for example compared to the ANAC 2010 winner,  $Agent\ K\ [132]$ , and even more so when the number of rounds is limited. The reason is that many of the currently used acceptance mechanisms are rather straightforward, and only become successful against  $Random\ Walker$  when enough time is available.

This can be illustrated by considering the baseline acceptance condition where an agent accepts if and only if the offered utility is above a fixed threshold  $\alpha$ , as is done by various agents [132, 249, 260, 261]. In the uniform case, its expected utility obtained over N rounds equals the probability it will obtain an offer above  $\alpha$  multiplied by the expected utility above  $\alpha$ :

$$(1 - \alpha^N) \cdot \frac{\alpha + 1}{2} \tag{5.7}$$

This is not a very efficient acceptance condition for small N; for example, for N=2,

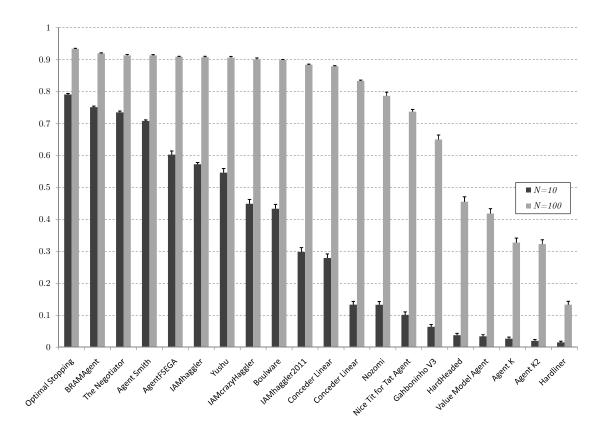


Figure 5.5: The optimal stopping condition outperforms all ANAC agents against Random Walker on England–Zimbabwe for N=10 and N=100 rounds; utility averaged over 5000 runs.

the optimal value of  $\alpha$  (i.e., the value of  $\alpha$  that maximizes formula (5.7)) is  $\frac{1}{3}$ , with expected utility of 0.593, while the optimal value that can be obtained is  $v_2 = 0.625$ . However, for large N, choosing  $\alpha$  close to one is already surprisingly efficient. For example, for N=100, the optimal value of  $\alpha$  is 0.948, with expected utility of 0.969. This is already quite close to the optimal value of  $v_{100}=0.981$ ; this indicates that in case bids are randomly distributed, the added value of our solution lies primarily in negotiations with a limited amount of total rounds, or when only limited time is left in a negotiation. Therefore, in the next sections, we extend our results in order to tackle more generic circumstances. Some earlier solutions can be derived from the more general ones treated later; however, we have elected to go from simple to the more complicated.

#### 5.4 Time Dependent Offers

One of the most restrictive assumptions so far was to assume the opponent plays completely randomly. As we argued, this is a sensible assumption when modeling

an opponent that is extremely unpredictable due to imperfect information, but the general case is more complicated. Almost all negotiation agents change their range of offers over time; i.e., they are *time dependent strategies*.<sup>1</sup> Hence, we require optimal stopping policies for these cases as well.

The challenge of the more general case is that we have to account for the fact that not only the presented utilities may fluctuate, but also the range of future offers may be different at different times. Establishing this range is not easy, because the strategy used by the opponent is of course unknown to us. The offers of any time dependent opponent with incomplete information can again be modeled by a stochastic distribution, but this time the distribution will change over time. In terms of optimal stopping, this means that the bid distribution  $X_j$  can be different for every j.

#### 5.4.1 Uniformly Unpredictable Offers

If we assume that the opponent's offers are uniformly distributed, we only need to know the *interval* of utilities we can expect in every round. If this is the case, then we are able to compute the optimal time to accept, as is stated in the following proposition.

#### Proposition 5.2

Against a time-dependent opponent who, with j rounds still to be observed, makes bids uniformly distributed in  $X_j = [a_j, b_j]$ , the optimal stopping cut-off is  $v_j$ , where  $v_j$  satisfies the following equation:

$$v_{j} = \begin{cases} 0, & \text{if } j = 0\\ v_{j-1}, & \text{if } v_{j-1} \ge b_{j-1}\\ \frac{b_{j-1} + a_{j-1}}{2}, & \text{if } v_{j-1} \le a_{j-1}\\ v_{j-1} + \frac{1}{2} \cdot \frac{(b_{j-1} - v_{j-1})^{2}}{b_{j-1} - a_{j-1}}, & \text{if } a_{j-1} < v_{j-1} < b_{j-1}. \end{cases}$$

<sup>&</sup>lt;sup>1</sup>Note that these should not be confused with the well-known time-dependent *tactics* as described in Section 2.3.3, which are particular kinds of time dependent strategies.

#### Proof.

From equation (5.2), we have

$$v_i = E(\max(X_{i-1}, v_{i-1})),$$

so immediately, if  $v_{j-1} \ge b_{j-1}$ , then  $v_{j-1} \ge X_{j-1}$ , and thus  $v_j = v_{j-1}$ . On the other hand, if  $v_{j-1} \le a_{j-1}$ , then  $v_j = E(X) = \frac{b_{j-1} + a_{j-1}}{2}$ . So therefore, the only case left is  $a_{j-1} < v_{j-1} < b_{j-1}$ , in which case we derive the following:

$$v_{j} = P(X_{j-1} \leq v_{j-1}) \cdot v_{j-1} + P(X_{j-1} > v_{j-1}) \cdot P(X_{j-1} | X_{j-1} > v_{j-1})$$

$$= \frac{v_{j-1} - a_{j-1}}{b_{j-1} - a_{j-1}} \cdot v_{j-1} + \frac{1}{2} \cdot \frac{b_{j-1} - v_{j-1}}{b_{j-1} - a_{j-1}} \cdot (v_{j-1} + b_{j-1})$$

$$= v_{j-1} + \frac{1}{2} \cdot \frac{(b_{j-1} - v_{j-1})^{2}}{b_{j-1} - a_{j-1}}.$$

Note how this proposition is an extension of Proposition 5.1: if we set  $X_j = [0, 1]$  for every j, the equation simplifies to  $v_j = \frac{1}{2} + \frac{1}{2}v_{j-1}^2$  again.

Also, we observe that in the special case of perfect information, the distributions would be singletons of the form  $X_j = \{x_j\}$ , with probability 1 for the outcome  $x_j$ . The equation of Proposition 5.2 then simplifies to

$$v_j = \begin{cases} 0, & \text{if } j = 0\\ \max(x_{j-1}, v_{j-1}), & \text{otherwise.} \end{cases}$$
$$= \max_{0 \le k \le j} x_k.$$

This means that the optimal stopping procedure has the desirable property that when it gets perfect estimates as input, it will also produce perfect output.

#### 5.4.2 Arbitrarily Unpredictable Offers

Proposition 5.2 is useful to gain insight into the optimal acceptance policy, but in practice, the distributions  $X_j$  are neither known, nor uniformly distributed, and therefore an estimation method is required against arbitrary opponents. Of course, the success of the optimal stopping rules will greatly depend on the fidelity of the estimating technique used to predict the opponent's behavior. Therefore, we first examine the case of a perfect estimator, to see how our method performs in the ideal case. After that, we will move our focus to an estimator that can be used in practice.

#### Opponent Prediction Using Perfect Estimates

The perfect estimation method that we employ divides the number of rounds N into a number of time slots S. Then, by momentarily using perfect information, it gets the minimum and maximum utility that will be offered by the opponent during that time slot. This allows us to control exactly the precision of the estimate, where using more slots emulates having more information about the opponent's behavior. If we set the number of slots equal to the total number of rounds, we are in a full information state and the performance should be theoretically optimal. If we use only one slot, we have less information, knowing only the opponent's utility range over the entire N rounds.

#### Opponent Prediction Using Gaussian Process Regression

Finally, we consider an estimation method that uses as input only the information that can be observed during the negotiation, namely the utility of the offers made by the opponent. For this, we opted for a Gaussian process regression (GPR) technique as described in [260]. We selected the GPR technique because it can be computed in real time during the negotiation, and it is specifically designed to be robust with respect to significantly varying observations. It works as follows: for each offer made by the opponent, the round at which the offer was made is recorded, along with the offered utility. From this, the future concessions of the opponent are estimated using regression with a Gaussian process. To reduce the effect of noise, the offers received are aggregated in a number of time windows, and only the maximum value that is received in each time window is used as input for the Gaussian process.

The output of the Gaussian process regression is a normal distribution for every upcoming round k, with mean  $\mu_k$  and standard deviation  $\sigma_k$ . The mean  $\mu_k$  gives a prediction of the most likely offered utility value in round k, whilst the standard deviation  $\sigma_k$  gives an indication of how accurate the prediction is. When using GPR, the opponent bid distribution is estimated in real-time by a *normal* distribution, truncated to fit in the range [0, 1].

#### 5.4.3 Experiments

To analyze the performance of optimal stopping (OS) against time dependent negotiation strategies, we adopted the same experimental setup as before, this time testing it with both perfect estimates and the GPR technique. We set the number of Gaussian process regressions to 10, and we set the number of samples equal to the number of rounds (for details, see [260]).

We used two versions of perfect estimation: the full information state by setting S = N (called "perfect estimation with full slots"), and a version with S = 1 (called

#### **Algorithm 2:** Determining $v_i$

"perfect estimation with one slot"). We also tested two variants of the GPR technique: in one, we simply set  $X_j$  equal to the truncated Gaussian distribution with mean  $\mu_j$  and standard deviation  $\sigma_j$  as predicted by the GPR technique (called "Gaussian GPR prediction"). These predictions turned out to be overly optimistic in most cases, since the GPR technique uses as input the maximum utility received in each time slot. Therefore, we opted to include a simplified second version, which produces a uniform distribution between zero and the estimated maximum offered utility, which we set to  $\mu + 2\sigma$  (called "uniform GPR prediction"). See also Algorithm 2.

As the specifics of the negotiation scenario influences the behavior of the opponent, we picked a total of six negotiation scenarios from ANAC 2010 and 2011 (see Appendix C and D), aiming for a large spread of negotiation characteristics (see Table 5.1).

Scenario	Size	Opposition
-Car	15625	Low
Amsterdam	3024	Medium
England– $Zimbabwe$ [165]	527	Medium
Nice Or Die [35]	3	High
Itex vs. Cypress [137]	180	High
Travel	188160	Medium

Table 5.1: Characteristics of the negotiation scenarios used in the experiments.

For the opponents, we selected various TDT's from [75], as defined in Section 2.3.3. Our optimal stopping policy works against *any* type of time dependent negotiation strategy, but we selected TDT's because they are typical, well-known examples of strategies that change their range of bids over time. Additionally, as in the case of *Random Walker*, TDT's are non-adaptive and hence it is not important what counter-offers are sent out to them.

We selected the same TDT's used earlier, namely: Hardliner, Boulware, Conceder

Linear, and Conceder. We generated many variants of each opponent by choosing the values 0.7, 0.8, and 0.9 for the min parameter (which controls the utility threshold up to where the agent will concede [75]). Note that this creates quite a competitive opponent pool, as the opponents will never fully concede. This leads to only small utility differences between the different acceptance strategies, but this should be regarded an artifact of our competitive setup. The average score of all agents is shown in Figure 5.6.

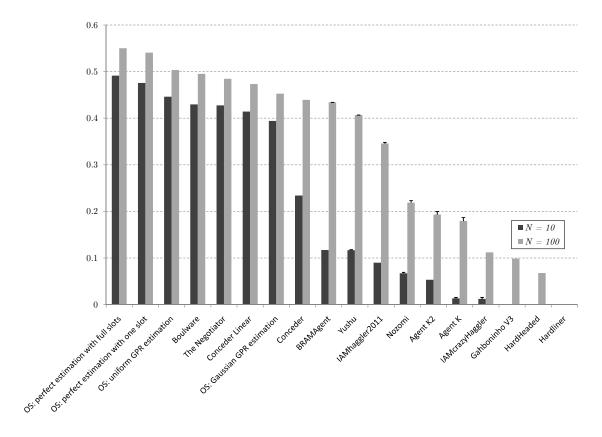


Figure 5.6: The utilities obtained by ANAC agents and optimal stopping conditions with different estimation methods against time dependent opponents for 10 and 100 rounds.

Optimal stopping with perfect estimation with full slots should be considered the theoretical upper bound here; and indeed, it outperforms all other methods. Among the agents that act with *incomplete* information, the *Boulware* agent obtains a surprisingly good score. Its strategy turns out to be particularly successful against TDT's since it waits for a long time to let the opponent concede as much as possible, until it quickly concedes in the end to obtain an agreement. However, because it waits for so long, it misses out on good offers that are offered earlier.

Gaussian GPR prediction is not as successful, mainly because it was found to overestimate the opponent's willingness to concede, and hence it aimed for too much during the negotiation. It is optimal stopping with uniform GPR that performs

significantly best (one-tailed t-test, p < 0.01), which shows that the optimal stopping policy is indeed a robust mechanism that can still perform well in an incomplete information setting.

#### 5.5 Conclusion

This chapter deals with the question of when to accept in a bilateral negotiation with incomplete information. Our approach has been to model the opponent's bids as a stochastic process, and to regard the decision of when to accept as a sequential decision problem. We first determined the optimal acceptance policies for particular opponent classes of which we were able to predict the behavior well. Of course, in the general case of unknown opponents, the solutions are only as good as the estimation of the opponent's behavior. We have shown however, that our techniques are robust, in the sense that they also perform well in practice. This demonstrates that our optimal stopping mechanism is a valuable element of a negotiating agent's strategy, whether in a complete or incomplete information setting.

# 6

## MEASURING THE PERFORMANCE OF ONLINE OPPONENT MODELS

Decoupling agents as we have done in Chapter 3 helps us to focus on the individual components of a negotiating agent's design. One principal component of a negotiating agent's strategy is its ability to take the *opponent's preferences* into account. Every year, new negotiation agents are introduced with better learning techniques to model the opponent's preferences. Our main goal in this chapter is to *evaluate* and *compare* the performance of a selection of state-of-the-art online opponent modeling techniques in negotiation, and to determine under which circumstances they are beneficial in a real-time, online negotiation setting. Towards this end, we provide an overview of the factors influencing the quality of a model and we analyze how the performance of opponent models depends on the negotiation setting. This results in better insight into the performance of opponent models, and allows us to pinpoint a class of simple and surprisingly effective opponent modeling techniques that did not receive much previous attention in literature.

This chapter is based on the following publication:  Tim Baarslag Mark Hendriky Koen Hindriks and Catholin Jonker Measuring the
Tim Baarslag, Mark Hendrikx, Koen Hindriks, and Catholijn Jonker. Measuring the performance of online opponent models in automated bilateral negotiation. In Michael Thielscher and Dongmo Zhang, editors, AI 2012: Advances in Artificial Intelligence, volume 7691 of Lecture Notes in Computer Science, pages 1–14. Springer Berlin Heidelberg, 2012

#### 6.1 Introduction

Negotiating agents often keep their preferences private during the negotiation in order to avoid exploitation [60]; however, if an agent has no knowledge about the opponent's preferences, then this can result in a suboptimal outcome [112]. A common technique to counter this is *learning* the opponent's preference profile during the negotiation, which aids in increasing the quality of the negotiation outcome by identifying bids that are more likely to be accepted by the opponent [60, 112, 270].

If there have been previous negotiations with a similar opponent, the opponent model can be prepared *before* the start of the negotiation; we will refer to these models as *offline* models (for example [60]). Contrastingly, if the agent has to learn the preferences *during* the negotiation it performs *online* modeling (for example [249, 112, 250]).

We focus on online opponent models in a single-shot negotiation with private preference profiles; i.e., a setting in which an agent has no knowledge about the opponent's preference profile and no history of previous negotiations is available. There are opponent modeling techniques available for such settings, for example in the Automated Negotiating Agents Competition (ANAC) described in Appendix B. Despite ongoing research in this area, it is not yet clear how different approaches compare, and empirical evidence has raised the question whether using an opponent model is beneficial at all in such a setting. To illustrate: state-of-the-art agents, such as the top three agents of both ANAC 2010 (Appendix C) and ANAC 2011 (Appendix D) do not model the opponent, yet outperformed agents that do. One reason that opponent modeling does not guarantee a better outcome for an agent is that the model can be a poor representation of the opponent's preferences. If the model consistently suggests unattractive bids for the opponent, it may even be preferable to not employ one at all. Secondly, a time-based deadline introduces an additional challenge for online opponent modeling, as learning the model can be computationally expensive and can therefore influence the amount of bids that can be explored. More precisely, the gain in using the model should be higher than the loss in utility due to decreased exploration of the outcome space. We will refer to this as the time/exploration trade-off.

Apart from the inherent trade-off in opponent modeling, we are interested whether opponent models are accurate enough to provide gains at all, even when ignoring computational costs. To this end, we evaluate opponent models in two settings: a time-based and round-based negotiation protocol. This chapter compares a large set of opponent modeling techniques, which were isolated from state-of-the-art negotiation strategies. We measure their performance in various negotiation settings, and we provide a detailed overview of how the different factors influence the final negotiation outcome.

We introduce the negotiation setting and consider the difficulties in evaluating

opponent models in Section 6.2. In Section 6.3 we introduce a method to quantify opponent model performance, after which we apply it to a set of models in Section 6.4. We formulate hypotheses and analyze the results in Section 6.5, and our chapter conclusions are outlined in Section 6.6.

#### 6.2 Evaluating Opponent Models

We focus on a bilateral negotiations governed by the alternating-offers protocol, consistent with our definitions in Chapter 2. Recall from Section 2.2.3 that a negotiation scenario consists of the negotiation domain, which is common knowledge, together with a privately-known preference profile for each party. A preference profile is described by a utility function u(x), which maps each possible outcome x in the negotiation domain to a utility in the range [0,1]. We discuss opponent models that attempt to estimate the opponent's utility function u'(x) during the negotiation.

The main goal of this chapter is to answer the following research question: "Under what circumstances is it beneficial to use an online opponent model in a real-time negotiation setting?". An answer to this question is not straightforward due to the time/exploration trade-off and potentially poor accuracy of a model. In particular, we want to answer the following:

- 1. Assuming *perfect* knowledge about the opponent's preferences, is there a significant performance gain in using this information compared with ignoring it?
- 2. Is there a significant performance gain from using an *online opponent model* in comparison to *not using a model*, assuming no prior knowledge is available?

The main difficulty in finding a conclusive answer to these questions, is that the performance of an opponent model depends on the negotiation setting. Therefore, we study an third, overarching research question:

3. How does the performance of using an opponent model depend on the negotiation setting?

#### 6.2.1 Influence of the Agent's Strategy

Different agents apply their opponent model in different ways. There are two main factors in which the application of an opponent model by a bidding strategy can differ:

• Type of information gained from the opponent model. A bidding strategy can employ an opponent model for different reasons: for example, it can be employed to select the best bid for the opponent out of a set of similarly

preferred bids [29, 261]; to select a bid that optimizes a weighted combination of both utility functions [249]; or to help estimate the utility of a specific outcome, such as the Nash-point [29].

• Selecting a bid using an opponent model. When a model is used to select a bid from a set of similarly preferred bids, the question still remains which one to choose. One can select the best bid for the opponent, but this may be suboptimal, as models may be inaccurate. An alternative is to select a bid from the set of n best bids [29].

Even when the factors above are taken into account, still care has to be taken to properly compare different models. We can only be fairly compare opponent models if the other components, such as bidding strategy and acceptance strategy are fixed.

#### 6.2.2 Influence of the Opponent's Strategy

All opponent modeling techniques make certain assumptions about the opponent, so as to assign meaning to the observed behavior. If the opponent does not adhere to these assumptions, the model may not reflect reality well. The set of strategies against which a model is tested is a decisive factor when measuring its performance. Therefore, a set of opponents should contain both agents that fulfill the model's assumptions to determine its efficacy in optimal conditions; and agents that test the model's robustness by violating its assumptions.

The following assumptions were found by analyzing the models in Section 6.4.2:

- 1. The concession of the opponent follows a particular function. Some opponent modeling techniques assume that the opponent uses a given time-based bidding strategy. Modeling the opponent then reduces to estimating all issue weights such that the predicted utility by the modeled preference profile is close to the assumed utility. This assumption is violated when the utility of the opponent's bids strongly deviate from what is assumed.
- 2. The first bid made by the opponent is the most preferred bid. The best bid is the selection of the most preferred value for each issue, and thereby immediately reveals which values are the best for each issue. Many agents start with the best bid. This assumption is violated when the opponent's first bid is not the best; for example when an agent offers random bids with a utility above a constant.
- 3. There is a direct relation between the preference of an issue and the times its value is significantly changed. To learn the issue weights, some models assume that the amount of times the value of an issue is changed is an indicator for the importance of the issue. The validity of this assumption depends on the distribution of the issue and value weights of the opponent's preference profile and its bidding strategy.

4. There is a direct relation between the preference of a value and the frequency it is offered. A common assumption to learn the value weights is to assume that values that are more preferred are offered more often. Similar to the issue weights assumption, this assumption strongly depends on the agent's strategy and domain.

To summarize, to construct an opponent model a set of assumptions about the opponent's preference profile are required. The assumptions introduced above vary in validity and robustness depending on the opponent and negotiation scenario.

#### 6.2.3 Influence of the Negotiation Scenario

We distinguish three main factors of a scenario that can influence the quality of an opponent model (see also Section 2.2.4):

- 1. Domain size. In general, the larger the domain, the less likely a bid is a Pareto-bid. Furthermore, domains with more bids are likely more computationally expensive to model. Therefore, the influence of the time/exploration trade-off is higher.
- 2. Bid distribution. The bid distribution quantifies how bids are distributed. We define bid distribution as the average distance of all bids to the nearest Pareto-bid. The bid distribution directly influences the performance gain attainable by a model.
- 3. Opposition. We define opposition as the distance from the Kalai-point to complete satisfaction (1,1). The opposition of a domain influences the number of possible agreements, and opponent models may be help in locating them more easily.

### 6.3 Measuring the Performance of Opponent Models

As we noted in the previous section, the effectiveness of an agent's opponent model is heavily influenced by the negotiation setting. In this chapter, we propose a careful measurement method of opponent modeling performance that can be interpreted as a first step towards creating a generic performance benchmark for the type of opponent models that we study here. The following sections discuss the four components of the method.

#### 6.3.1 Negotiation Strategies of the Agents

We tested the performance of the opponent models by coupling them with a variety of negotiation strategies using our BOA architecture (Chapter 3). For the negotiation strategies of the agents in which the opponent models are embedded, we elected a variant of the standard time-dependent tactic [75] as defined in Section 2.3.3. This strategy is chosen for its simple behavior, which elicits regular behavior from its opponents; furthermore, adding a model may significantly increase its performance. Given a target utility, the adapted agent generates a set of similarly preferred bids and then selects one using the opponent model. We focus on selecting a bid from a set of similarly preferred bids, as this usage is commonly applied, for example in [261] and [250]. We embedded the models in four time-dependent agents (e = 0.1; 0.2; 1.0; 2.0). We opted for multiple agents as we believed that the concession speed can influence the performance gain.

The remaining issue in using an opponent model is which bid to select for the opponent given a set of similarly preferred bids. Given the approaches in Section 6.2.1, we opted to have the models select the best bid for the opponent, as this approach is most differentiating: it leads to better performance of the more accurate opponent models.

#### 6.3.2 Negotiation Strategies of the Opponents

This section discusses the opponents selected using the guidelines outlined in Section 6.2.2. The set of opponent strategies consists of three cooperative agents, which should be easy to model as their concession speed is high, and five competitive agents. The set of conceding agents consists of two *time-dependent agents* with high concession speeds  $e \in \{1, 2\}$ , and the Offer Decreasing agent, which offers the set of all possible bids in decreasing order of utility. The set of competitive agents contains two *time-dependent agents* with low concession speeds  $e \in \{0.0, 0.2\}$ , and the ANAC agents Gahboninho, HardHeaded, and IAMcrazyHaggler.

Given the five opponent modeling assumptions introduced in Section 6.2.2, the first assumption about the opponent's decision function fails in general, as an opponent in practice never completely adheres to the assumed decision function. The second assumption holds for all agents except *IAMcrazyHaggler*, whose first bid is randomly picked. The other three assumptions are typical for the frequency models. It is not possible to adhere to or violate these assumptions completely, as they depend both on the negotiation scenario structure and opponents.

Scenario name	Size		Bid d	istrib.	Oppo	$\overline{\text{sition}}$
Car [17]	15625	(med.)	0.136	(low)	0.095	(low)
Grocery [17]	1600	(med.)	0.492	(high)	0.191	(med.)
Company Acquisition [17]	384	(low)	0.121	(low)	0.125	(low)
Itex vs. Cypress [137]	180	(low)	0.222	(med.)	0.431	(high)
Laptop [17]	27	(low)	0.295	(med.)	0.178	(med.)
Employment contract [245]	3125	(med.)	0.267	(med.)	0.325	(high)
Travel [31]	188160	(high)	0.416	(high)	0.230	(med.)

Table 6.1: Characteristics of the negotiation scenarios.

#### 6.3.3 Negotiation Scenarios

As we stated in Section 6.2.3, the domain size, bid distribution, and opposition of a negotiation scenario are all expected to influence an opponent model's performance, and therefore we aimed for a large spread of the characteristics of the scenarios. In total seven negotiation scenarios were selected, as depicted in Table 6.1. Full details on the scenarios can be found in the references provided in Table 6.1, and in Appendix C and D.

#### **6.3.4** Quality Measures for Opponent Models

The quality of an opponent model can be measured in two ways: a black box approach, in which *performance measures* evaluate the quality of the outcome; and a white box view, which uses *accuracy measures* capable of considering the internal design of a strategy and revealing the accuracy of the estimation of the opponent's preferences.

The work in this chapter focuses on the performance measures shown in Table 6.2 (for more information on performance measures we refer to Section 2.4.3). We will compare models using a white box approach in Chapter 7.

We employ six different performance measures. First, we keep track of the *utility* performance of an individual opponent model, which is measured as the average score of the agents employing it against the selected opponents on all negotiation scenarios. We also measure the average time of agreement and the average amount of rounds that the negotiation takes. Finally, we test the average distance from the outcome to the Pareto-frontier, Kalai-point, and Nash-point of all negotiations that result in an agreement.

Performance measure	Description
Average utility [17, 141, 112]	Average score of the agents against selected opponents on all negotiation scenarios.
Average time of agreement [22]	Average time required to reach an agreement.
Average rounds [141, 270]	Average rounds a negotiation lasts. In a rounds-based setting, less means more accurate.
Average Pareto distance of agreement [17, 113]	Average minimal distance to the Pareto-frontier. Lower is better.
Average Kalai distance of agreement [113]	Average distance to the Kalai-point. Lower means more fair.
Average Nash distance of agreement [113]	Average distance to the Nash-point. Lower means more fair.

Table 6.2: Overview of the performance measures.

#### 6.4 Experiments

We applied the method described in the previous section to our experimental setup below in order to answer the research questions introduced in Section 6.2.

#### 6.4.1 Experimental Setup

To analyze the performance of different opponent models, we employed Genius to evaluate the automated negotiators' strategies and their components. The experiments are subdivided into two categories: we use a standard *time-based protocol*, as well as a *round-based protocol*. In total, we ran 17920 matches, which on a single computer takes nearly two months.

Our main interest goes out to the real-time setting, as this protocol features the time/exploration trade-off. We applied our benchmark to the set of models using the time-based protocol. Each match features a real-time deadline set at three minutes. The full tournament consists of 17920 matches, which takes more than an month to run on a single computer.

In the round-based protocol the same approach is applied, but in this case, time does not pass within a round, giving the agent infinite time to update its model. This provides valuable insights into the best *theoretical* result an opponent model can achieve.

#### 6.4.2 Opponent Models

We compare the performance of the opponent models used in ANAC (Appendix B), which is a yearly international competition in which negotiating agents compete on multiple domains. Each year, the competition leads to the introduction of new negotiation strategies with novel opponent models, as the utility function of each player is private information and hence has to be learned. The utility functions of the agents are *linearly additive*; that is, the overall utility consists of a weighted sum of the utility for each individual issue. The setting of ANAC is consistent with the preliminaries in this chapter; i.e., the negotiation setting consists of an alternating offers protocol with discrete negotiation scenarios and real-time deadlines.

We specifically opted to use agents that participated in ANAC for the following reasons: the agents are designed for one consistent negotiation setting, which makes it possible to compare them fairly; their implementation is publicly available; and finally, we believe that the agents and opponent models represent the current state-of-the-art. We used modeling techniques from ANAC 2010, ANAC 2011, and a selection of opponent models designed for ANAC 2012.

We isolated the opponent models from the agents and reimplemented them as separate generic components to be compatible with all other agents using our BOA framework (Chapter 3). As discussed in Section 6.2.1, this setup allows us to equip a single negotiation strategy with various opponent models, which makes it straightforward to fairly compare the different modeling techniques.

Table 6.3 provides a summary of the online opponent models used in our experiments, with references to the work in which they are described. We did not include the *Bayesian Model* from [112] and the *FSEGA Bayesian Model* [226], even though they fitted our setup, as both models were not designed to handle domains containing more than a 1000 bids. We are aware that many alternative opponent modeling techniques exist [46, 112, 165, 270]; however, for our negotiation setting, this was the largest set available of comparable opponent modeling techniques.

Based on our analysis, we found that in our selection two approaches to opponent modeling are prominent: Bayesian opponent models and Frequency models.

Bayesian opponent models generate hypotheses about the opponent's preferences [112]. The models presuppose that the opponent's strategy adheres to a specific decision function; for example a time-dependent strategy with a linear concession speed. This is then used to update the hypotheses using Bayesian learning.

Frequency models learn the issue and value weights separately. The issue weights are usually calculated based on the frequency that an issue *changes* between two offers. The value weights are often calculated based on the frequency of *appearance* in offers.

Both modeling approaches are prone to failure as they rely on a subset of the assumptions introduced in Section 6.2.2. More specifically, Bayesian models make

strong assumptions about the opponent's strategy, whereas frequency models assume knowledge about the value distribution of the issues of a preference profile and place weak restrictions on the opponent's negotiation strategy. Generally, the Bayesian models are far more computationally expensive; however, it is unknown if they are more accurate.

Model	Description	M
No Model	No knowledge about the preference profile.	-
Perfect Model	Perfect knowledge about the preference profile.	-
Bayesian Scalable Model [112]	This model learns the issue and value weights separately using Bayesian learning. Each round, the hypotheses about the preference profile are updated based assuming that the opponent conceded a constant amount.	1
IAMhaggler Bay. Model [261]	Efficient implementation of the <i>Bayesian Scalable Model</i> in which the opponent is assumed to use a particular time-dependent decision function.	1
HardHeaded Freq. Model [250]	This model learns the issue weights based on how often the value of an issue changes between turns. The value weights are determined based on the frequency in which they have been offered.	3, 4
Smith Freq. Model [249]	Similar to the <i>HardHeaded Frequency Model</i> , but less efficient. The issue weights depends on the relative frequency of the most offered values.	3, 5
Agent X Freq. Model	This model is a more complex variant of the <i>HardHeaded Frequency Model</i> that also takes the opponent's tendency to repeat bids into account.	3, 4
N.A.S.H. Freq. Model	In contrast to <i>HardHeaded Frequency Model</i> , this model learns the issue weights based on the frequency that the assumed best value is offered.	2, 4

Table 6.3: Overview of the online opponent models and their modeling assumptions (M).

#### 6.5 Results

Below we analyze the outcomes of the experiment to provide an answer to the research questions in the form of Hypotheses 1 through 6. We first discuss the overall gain in performance when using perfect knowledge versus online opponent modeling.

Quality Measures	Perfect	HH. FM	Ag.X FM	Nash FM	IAH. BM	Smith FM	None	Scal. BM
Time-based								
Avg. utility	<u>.7285</u>	.7260	.7257	.7257	.7178	.7156	.7125	.7077
Avg. time of agr.	.4834	.4865	.4867	.4865	.4958	.4937	.5022	<u>.5055</u>
Avg. rounds	7220	7218	7231	7198	7004	4745	7352	4836
Avg. Pareto dist.	.0007	.0017	.0015	.0018	.0069	.0068	.0059	<u>.0071</u>
of agr.								
Avg. Kalai dist.	.2408	.2434	.2447	.2428	.2515	.2474	<u>.2683</u>	.2561
of agr.								
Avg. Nash dist.	.2442	.2471	.2481	.2483	.2541	.2500	<u>.2721</u>	.2594
of agr.								
Rounds-based								
Avg. utility	<u>.7235</u>	.7196	.7191	.7192	.7111	.7199	.7050	.7124
Avg. time of agr.	.4928	.4975	.4978	.4977	.5058	.4974	<u>.5136</u>	.5038
Avg. rounds	2508	2531	2533	2533	2572	2531	2567	2562
Avg. Pareto dist.	.0010	.0029	.0023	.0028	<u>.0073</u>	.0026	.0066	.0063
of agr.								
Avg. Kalai dist.	.2332	.2380	.2395	.2380	.2456	.2369	<u>.2614</u>	.2445
of agr.								
Avg. Nash dist.	.2370	.2403	.2437	.2404	.2516	.2403	<u>.2644</u>	.2472
of agr.								

Table 6.4: Performance of all models on a set of quality measures for both protocols. A bold item indicates the lowest value for a quality measure, a underlined item the highest.

Section 6.5.2 provides an answer to the final research question on how the negotiation setting influences the performance of an opponent model.

#### 6.5.1 Overall Performance of Opponent Models

Our experimental results for a selection of the quality measures described in Section 6.3.4 are shown in Table 6.4 for both the time-based and round-based protocol. Before we analyze the performance gain of online opponent models, we first answer the question whether perfect knowledge aids in improving the negotiation outcome at all:

#### Hypothesis 6.1

Usage of the perfect model by a negotiation strategy leads to a significant performance gain in comparison to not using an opponent model.

We expected that perfect knowledge about the opponent's preferences would significantly improve performance of an agent. Our main aim here was not to reconfirm the already widely acknowledged benefits of integrative bargaining, but to analyze whether our experimental setup is a valid instrument for measuring the learning effect in other types of settings. Our expectation is confirmed by the experiment, as the Perfect Model yields a significant performance increase on all quality measures (except average rounds) for both protocols. For the real-time protocol, the difference between the best online opponent model (HardHeaded Frequency Model) and No Model is 0.0135; for the round-based protocol it is 0.0144 (Smith Frequency Model). Note that while the gains are small, there are three small domains where opponent modeling does not result in significant gains. If we solely focus on the large Travel negotiation scenario, then the gain relative to No Model becomes 0.0413 for the Perfect Model. Especially note the improvement in distance between the outcome and Pareto-frontier, and the earlier agreements, in Table 6.4. This leads us to conclude that using an opponent model leads to better performance as it aids in increasing the quality of the outcome.

#### Hypothesis 6.2

Usage of an online opponent model leads to a significant performance gain when time is not an issue. Online opponent modeling does not yield the same benefit in a real-time setting because of the time/exploration trade-off.

We noted previously that in some cases, ANAC agents that do not model the opponent can outperform agents that do, and such agents have even won the competition (see Table C.2 and D.2). This led us to believe that online modeling does not benefit the agents, either because it misrepresents the preferences, or by taking too much time in a time-sensitive setting.

This is why it came as a surprise that in *both* the time- and round-based protocol, online opponent models performed significantly better on all quality measures. For the time-based protocol the best online opponent models are the frequency models, except for the *Smith Frequency Model* who scores badly in this case. However, for the round-based protocol, the *Smith Frequency Model* is actually best. This is caused by the time/exploration trade-off, because the model is computationally expensive as indicated by the small amount of bids offered in the time-based protocol.

Surprisingly the worst performance on a quality measure is not always made by using No Model. For example in the time-based experiment the Bayesian Scalable Model has the worst performance. The Bayesian model of IAMhaggler however, performs much better, but disappoints in the round-based protocol. We believe this can be attributed to its updating mechanism: only unique bids are used to update the model, which speeds-up updating but can result in poor performance against slowly conceding agents that offer the same bid multiple times.

		Agents				
Opponent model	e=0.1	e = 0.2	e = 1	e = 2		
Perfect Model	0.0180	0.0164	0.0152	0.0144		
HardHeaded Freq. Model	0.0156	0.0137	0.0118	0.0128		
$Agent\ X\ Freq.\ Model$	0.0161	0.0137	0.0116	0.0113		
N.A.S.H. Freq. Model	0.0166	0.0129	0.0108	0.0121		
IAMhaggler Bay. Model	0.0084	0.0055	0.0033	0.0039		
Smith Freq. Model	-0.0031	0.0020	0.0071	0.0063		
Bayesian Scalable Model	-0.0050	-0.0058	-0.0032	-0.0053		

Table 6.5: Utility of each opponent model relative to using *No Model* for each agent.

In conclusion, online opponent model can result in significant gains and surprisingly, frequency models lead to the largest gains, outperforming the Bayesian models. We believe that the winners of ANAC could have performed even better by learning the opponent's preferences with a frequency model. The success of the frequency model can be attributed to its simplicity and hence faster performance, and to the fact that it is more robust by making weaker assumptions about the strategy of the opponent in comparison to the Bayesian modeling approaches.

#### 6.5.2 Influence of the Negotiation Setting

We will now discuss the influence of each of the three components of the negotiation setting on the quality of an opponent model, following the structure of Section 6.2.

#### 6.5.3 Influence of the Agent's Strategy

The performance gain of using an opponent model necessarily depends on the strategy in which it is embedded (cf. Chapter 3). Table 6.5 provides an overview of the relative gain in comparison to *No Model* for all opponent models in the time-based experiment. Based on the results, we have tested the following hypothesis:

#### Hypothesis 6.3

The more competitive an agent, the more it benefits from using an opponent model.

At each turn of a negotiation session, a set of possible agreements can be defined. This is the intersection of two sets: the set of bids that an agent considers for offering, and the set of all bids acceptable to the opponent. The more competitive the agent,

	Opponent agents							
Opponent model	$\overline{\mathrm{TDT}}_{0.0}$	$_{0.2}^{\mathrm{TDT}}$	TDT 1.0	$_{2.0}^{\mathrm{TDT}}$	OD	Gah.	нн.	IcH.
Perfect	.0085	.0015	.0008	.0022	.0060	.0676	.0015	.0399
HH. Freq. Model	<u>.0085</u>	.0013	0002	.0019	.0060	.0515	.0000	.0388
Agent X Freq. Model	<u>.0085</u>	<u>.0019</u>	.0002	<u>.0036</u>	.0058	.0561	.0009	.0285
N.A.S.H. Freq. Model	<u>.0085</u>	.0005	0005	.0020	<u>.0065</u>	.0507	.0037	.0336
IAH. Bay. Model	.0000	.0003	0021	0001	0046	.0511	<u>.0039</u>	0066
Smith Frequency	0038	0023	0019	.0007	0113	.0357	0224	.0297
Bay. Scalable Model	.0000	0033	0055	0058	0535	.0458	0128	0036

Table 6.6: Utility of each opponent model relative to using *No Model* for each opponent. A bold item indicates the lowest value for a domain, a underlined item the highest.

the smaller the intersection between the two sets. When an agent concedes, the number of possible agreements increases at the cost of utility. An opponent model can help in finding possible agreements, preventing concession and therefore loss in utility. We therefore expected the gain for competitive agents to be higher, as the set of possible agreements each turn is smaller, and therefore an optimal bid is more easily missed by an agent not employing an opponent model. This is especially decisive in the last few seconds of the negotiation, when many agents concede rapidly to avoid non-agreement.

The hypothesis is confirmed by our experiments. In Table 6.5 there is a negative correlation between the concession speed and relative gain in performance. If we ignore the results of the three worst performing models, a small – albeit statistically significant – negative correlation of -0.508 is found.

#### 6.5.4 Influence of the Opponent's Strategy

The opponent's behavior also has an important impact on the performance of an opponent model. Based on the results shown in Table 6.6, we test the three hypotheses below.

#### Hypothesis 6.4

An agent benefits more from an opponent model against competitive agents.

Intuitively, the more competitive the opponent, the more useful the opponent model as the set of possible agreements is smaller, analogous to Hypothesis 6.3. Therefore, we expected the highest gain against the competitive agents *Gahboninho*, *HardHeaded*, and *IAMcrazyHaggler*. However, in Table 6.6 only the gain for *Gahboninho* and *IAMcrazyHaggler* is very high.

For HardHeaded, we believe this can be attributed to the agent using an opponent model itself. If the opponent uses a well-performing opponent model, then the performance gain of an opponent model can be expected to be lower, as the opponent is already able to make Pareto-optimal bids. Our experiment appears to the confirm this hypothesis in the case of playing against HardHeaded, whose well-performing opponent model seems to diminish the effect of opponent modeling by the other side.

Concluding, given the results of our experiment, we believe that the hypothesis holds, at least for consistently competitive opponents without an opponent model.

#### Hypothesis 6.5

Frequency models are more robust against opponents employing a random tactic than the Bayesian models.

In order to estimate the opponent's utility of a certain bid, both types of models make certain assumptions about the opponent. The Bayesian opponent models assume that the opponent follows a particular decision function through time (cf. modeling assumption 1 in Section 6.2.2), while the frequency models assume higher valued bids are offered more often (cf. modeling assumptions 3 and 4). Many opponent strategies do not adhere to these assumptions, which causes the learning models to make wrong predictions when playing against them. For example, opponents such as IAMcrazyHaggler who employ a random negotiation strategy, explicitly violate the assumptions of both models. For the Bayesian learning models, this means the opponent preferences will be estimated incorrectly, and more so through time. The frequency models however, are much more robust, not only in the sense that a negotiation tactic has a greater chance to satisfy its assumptions, but more significantly: it is less sensitive to a tactic violating its assumptions. For instance, in the case of IAMcrazyHaggler, it will deduce that it equally prefers any bid it has offered so far – which, in this case, is exactly right.

We therefore expected relatively poor performance from the Bayesian models. This hypothesis is confirmed by our experiment: the frequency models have a high performance gain against *IAMcrazyHaggler*, whereas using the Bayesian models is even worse than not using an opponent model at all.

#### 6.5.5 Influence of the Negotiation Scenario

The performance of an opponent model is influenced by the characteristics of the negotiation scenario, such as amount of bids, distribution of the bids, and the opposition of the domain. Table 6.7 provides an overview of the relative gain of all opponent models in comparison to *No Model* for in the time-based experiment. Based on these results, we formulate Hypothesis 6.6.

		Parameter value		
Parameter	Model	Low	Medium	High
Size	Perfect	0.001	0.022	0.041
	Best 4	0.002	0.018	0.039
Bid Distribution	Perfect	0.001	0.013	0.035
	Best 4	-0.001	0.010	0.034
Opposition	Perfect	0.001	0.023	0.020
	Best 4	-0.001	0.022	0.016

Table 6.7: Gain of each model relative to using *No Model* for each scenario parameter.

#### Hypothesis 6.6

The higher the amount of bids, bid distribution, or opposition of a scenario, the more an agent benefits from using an opponent model.

We anticipated the bid distribution to be the major factor determining the performance gain of an opponent model. If the bid distribution is high, then the Pareto-frontier is more sparse. This means a higher gain can be expected of utilizing an opponent model to locate bids close to the Pareto-frontier. This is confirmed by our experiments, as we found a strong Pearson correlation of 0.778 between the bid distribution and the performance gain of the best four models, and 0.701 if we solely focus on the perfect opponent model. Therefore we confirm this sub-hypothesis.

Another factor is the size of the negotiation domain. If a domain contains more bids, then there are relatively less bids that are Pareto-optimal, so an opponent model can aid more in identifying them. On the other hand, opponent models are more computationally expensive on the larger domains. Despite this effect, we found a strong Pearson correlation between the amount of bids and the performance gain: 0.631 for the best four models, and 0.596 when using the perfect model.

The final factor is the opposition of the scenario. Intuitively, if the opposition is higher, then there are less possible agreements. Opponent models can aid in identifying these rare acceptable bids, thereby preventing break-offs and unnecessary concessions. Nevertheless, if the opposition is high, then the bids are also relatively closer to the Pareto-optimal frontier, which renders it more difficult for an opponent model to make a significant impact on the negotiation outcome. Despite this effect, we expected that higher opposition would lead to higher performance gain. However, in our experiments we noted only a small positive Pearson correlation of 0.256 for the best four models and 0.262 for the perfect model. Based on these results we are unable to draw a conclusion, which leads us to believe the two mentioned effects cancel each other out, making the other two characteristics of the scenario decisive

in the effectiveness of a model.

#### 6.6 Conclusion

This chapter evaluates and compares the performance of a selection of state-of-theart online opponent models. Our main goal was to evaluate if, and under what circumstances, opponent modeling is beneficial.

Measuring the performance of an opponent model is not trivial, as the details of the negotiation setting affects the effectiveness of the model. Furthermore, while we know an opponent model improves the negotiation outcome in general, the role of time should be taken into account when considering *online* opponent modeling in a real-time negotiation because of the time/exploration trade-off: a computationally expensive model may produce predictions of better quality, but in a real-time setting it may lead to less bids being explored, which may harm the outcome of the negotiation.

Based on an analysis of the contributing factors to the quality of an opponent model, we formulated a measurement method to quantify the performance of online opponent models and applied it to a large set of state-of-the-art opponent models. We analyzed two main types of opponent models: frequency models and Bayesian models. We noted that the time/exploration trade-off is indeed an important factor to consider in opponent model design of both types. However, we found that the best performing models did not suffer from the trade-off, and that most – but not all – online opponent models result in a significant improvement in performance compared with not using a model; not only because the deals are made faster, but also because the outcomes are on average significantly closer to the Pareto-frontier. A main conclusion of our work is that we noted that frequency models consistently outperform Bayesian models. This is not only because they are faster, because the effect remains in a round-based setting. This suggests that frequency models combine the best of both worlds. Surprisingly, despite their performance, frequency models have not received much attention in literature.

Our other main conclusion concerns the effects of the negotiation setting on an opponent model's effectiveness. We found that the more competitive an agent, or its opponent, the more benefit an opponent model provides. In addition, we found that the higher the size or the bid distribution of a scenario, the higher the gain of using a model. In the next chapter, we investigate this more thoroughly, by studying the interaction between the performance of an opponent model and its accuracy through time.

# 7

### PREDICTING THE PERFORMANCE OF OPPONENT MODELS

The quality of an opponent model can be measured in two different ways. One, which we extensively covered in Chapter 6, is to use the agent's performance as a benchmark for the model's quality. The other is to directly evaluate its accuracy by using similarity measures. Both methods have been used extensively, and both have their distinct advantages and drawbacks. Our work in this chapter bridges the gap between the two approaches by investigating a large set of opponent modeling techniques in different negotiation settings, measuring both their accuracy through time and their performance. We review all ways to measure the accuracy of an opponent model and we then analyze how changes in accuracy translate into performance differences. Moreover, we pinpoint the best predictors for good performance. This leads us to new insights in how to construct an opponent model, and what we need to measure when optimizing performance.

This chapter is based on the following publication:
Tim Baarslag, Mark Hendrikx, Koen Hindriks, and Catholijn Jonker. Predicting the performance of opponent models in automated negotiation. In Web Intelligence (WI) and Intelligent Agent Technologies (IAT), 2013 IEEE/WIC/ACM International Joint Conferences on, volume 2, pages 59–66, 2013

#### 7.1 Introduction

A major challenge in automated negotiation is that agents usually keep their preference information private to avoid exploitation [60, 270]. When the agents have limited knowledge of the other's preferences, the agents may fail to reach an optimal outcome as they cannot take the opponent's desires into account [112].

In order to improve the efficiency of the negotiation and the quality of the outcome, agents may construct a *model* of the opponent's preferences, which aids them in estimating the information that is kept private [60, 112, 270]. Over time, a large number of such opponent models have been introduced, based on different learning techniques and underlying assumptions, and multiple methods have been used to compare their quality. The different evaluation methods for opponent models make it hard to compare different approaches, as each method has its unique scope of application, together with different advantages and drawbacks. From an engineering perspective, it still remains unclear which opponent model to choose in a particular negotiation setting.

As we outlined in Section 2.4.3 and 2.4.4, there are two popular ways to measure the quality of an opponent model:

- 1. Performance measures evaluate the quality of the outcome, usually measured in utility gain, or distance of the agreement to the Pareto frontier. With this method, the success of an opponent model is expressed in terms of the negotiation result (as opposed to the whole negotiation process).
- 2. Accuracy measures aim to determine the quality of a model in a more fundamental way, by quantifying how well the opponent model represents the real preferences of the opponent, using a certain similarity measure. An example is the correlation between the estimated and the real outcome space, or the percentage of correctly inferred Pareto optimal outcomes.

There are various authors that evaluate their opponent model with performance measures (e.g. [60, 112, 270]). Using a performance measure has one very important quality: it measures exactly what needs to optimized, namely the net effect an opponent model has on the negotiation result. On the other hand, because performance measures are only able to demonstrate improvement of the end result, they may not provide insight into why or how an opponent model works; that is, they measure the result obtained by the negotiation agent as a whole, of which the opponent model is only a single component. This makes the performance measure very sensitive to the specifics of the experimental setup. Moreover, there is usually no clear upper bound in performance gain, so it remains unclear what the highest attainable result is.

Other authors prefer to use *accuracy measures* to evaluate their model (for example [45, 49, 113, 120]). The main advantage of this approach is that it directly assesses the quality of a model, independent of other factors such as bidding strategy

or acceptance strategy. Secondly, it is easier to compare accuracy results between different experimental setups, and to track the accuracy of a model over the course of the negotiation. This, in turn, can reveal valuable information about the reasons for a model's success.

There are also drawbacks of using accuracy measures in negotiation, two of which we will address in this chapter. First, it is currently unclear what effect a more accurate opponent model has on the negotiation outcome. It could very well be that from some point, increased accuracy does not translate into better performance. An 80% accurate model for example, could perform just as well as a perfect model. Second, there are many accuracy measures to choose from, and it is currently unknown which accuracy measure should be selected to ensure a good overall end result; that is, we would like to know what accuracy measure best *predicts* an improvement in performance.

Our work in this chapter bridges the gap between both approaches by considering opponent models from both a performance and an accuracy perspective. We first test many current opponent modeling techniques in different negotiation settings, measuring both their accuracy through time and their performance. We then analyze how changes in accuracy translate into performance differences. Moreover, we review all ways to measure the accuracy of an opponent model, and we pinpoint the best predictors for good performance.

The remainder of this chapter is organized as follows. In Section 7.2 the setting and terminology used in this chapter and introduces our research questions and experiments, followed by a discussion of the results in Section 7.3. Finally, Section 7.4 outlines the conclusions of this chapter.

#### 7.2 Measuring the Quality of Opponent Models

The aim of this chapter is to answer three research questions:

- 1. How does the accuracy of opponent models depend on negotiation factors, such as domain size, or time?
- 2. What is the relationship between the accuracy of an opponent model and its expected performance gain?
- 3. What accuracy measures are the best predictors for performance gain?

To answer our three questions, we first outline our selection of opponent models (Section 7.2.2) and the accuracy measures incorporated in our method (Section 7.2.3). Next, we discuss the experimental setup (Section 7.2.4 and 7.2.5). We start with the preliminaries of this chapter.

#### 7.2.1 Preliminaries

We use the same negotiation setting as in Chapter 6; however, instead of a continuous time line, we use a *discrete* time line here, since we want to sample not only the performance, but also the quality of opponent models at regular time intervals. This means a deadline occurs after a specified number of rounds N, and both agents receive utility 0 if they do not succeed in reaching an agreement before this time.

Recall from Section 2.2.3 that the negotiation domain, which specifies all possible bids, is common knowledge, while the preferences for each party is private information. We discuss opponent models that attempt to estimate the opponent's utility function  $u_{op}(\omega)$  while relying solely on the information gathered during the negotiation. We restrict ourselves to linear additive preference profiles in this work, as there exists no large set of comparable models for non-linear preferences. The utility  $u(\omega)$  of an outcome  $\omega \in \Omega$  is therefore assumed to be computed as a weighted sum (as specified by the issue weights  $w_i$ ) of value weights  $e_i(\omega_i)$ :

$$u(\omega) = \sum_{i=1}^{n} w_i \cdot e_i(\omega_i). \tag{7.1}$$

#### 7.2.2 Selection of Opponent Models

We compare a large set of state of the art opponent models, which were applied in the Automated Negotiating Agents Competition (ANAC, Appendix B). ANAC is a yearly international competition in which negotiation agents compete on a set of scenarios that are unknown beforehand. As in Chapter 6, our reason for including this set of models is threefold: first, they represent the state of the art; second, to our knowledge, they are the largest set of techniques designed for one common setting consistent with ours; and finally, their code is publicly available. Table 7.1 gives an overview of all models we evaluated, including three theoretical baselines. We distinguish four types of opponent models:

- 1. Bayesian models estimate the opponent's preferences by first generating a set of candidate preference profiles. Next, Bayesian learning is used to continually update the model, based on certain assumptions about the opponent's concession function. For these models, we also include *Perfect* variants, which use perfect knowledge about the opponent's concessions, but are still unaware of the opponent's exact preferences.
- 2. Frequency models estimate both the issue and value weights separately. The issue weights are estimated based on how often their value is changed between sequential bids. The value weights are derived from the frequency they are offered.

- 3. Value models are similar to the frequency models, except that the issue weights are assumed to be equal.
- 4. Theoretical baselines are used to compare the quality of the models. The Perfect Model and Worst Model act as an upper and lower bound on quality respectively, while the Opposite Model functions as a baseline, since it serves as a good initial guess of the opponent's preferences.

Using the decoupling technique of our BOA architecture (Chapter 3), each model was isolated from existing negotiation agents (as indicated in Table 7.1), and then generalized to be compatible with any bidding strategy. The advantage of using the BOA framework is that we can interchange the opponent modeling component of each negotiation strategy, so that we can compare the performance of different opponent models while keeping the bidding and acceptance strategy fixed.

#### 7.2.3 Selection of Accuracy Measures

We compare the accuracy of opponent models by evaluating how well the models estimate the opponent's preferences when provided with various negotiation traces. In effect, we treat the opponent model as an isolated BOA component that receives offers as input, and yields an estimate of the opponent's preference profile as output, which (hopefully) gets increasingly accurate with every processed bid.

When we assess opponent model accuracy, we require an accuracy measure that quantifies the similarity between the opponent's actual preference profile  $u_{op}$  and the estimation  $u'_{op}$ . We employed all accuracy measures currently in use (see also Section 2.4.4), as shown in Table 7.2. The first two sets of measures are derived from literature, to which we have added a set of metrics based on the Pareto optimal frontier.

We briefly review the definitions of Section 2.4.4 of the accuracy measures for outcome spaces and issue weights. Many of the measures are formulated in terms of the combined properties of the opponent's utility space and the agent's own utility space – together called the *bid space*. The *real bid space* B is defined as

$$B = \{(u_{own}(\omega), u_{op}(\omega)) \mid \omega \in \Omega\}.$$

The estimated bid space B' is defined in terms of the estimated opponent utility function  $u'_{op}$ :

$$B' = \{ (u_{own}(\omega), u'_{op}(\omega)) \mid \omega \in \Omega \}.$$

To quantify how well  $u'_{op}$  approximates the opponent's preferences, we might consider the differences between  $u'_{op}$  and  $u_{op}$  directly. Alternatively, we can analyze the resulting bid spaces B and B', or we might concentrate on subsets.

Outcome space accuracy measures quantify the difference between  $u_{op}$  and  $u'_{op}$  by considering all bids in the outcome space  $\Omega$ . A straightforward measure is the average

Bayesian Models	
Bayesian Scalable Model [112]	Estimates the issue and value weights separately, using Bayesian learning. The opponent is assumed to concede a constant amount per round.
IAMhaggler Bayesian Model [261]	A Bayesian model in which the opponent is assumed to use a particular time-dependent strategy and only unique bids are used to update the model.
Frequency Models	
HardHeaded Frequency Model [250]	Learns the issue weights based on how often the value of an issue changes. The value weights are estimated based on the frequency they are offered.
Smith Frequency Model [249]	Learns the value weights based on frequency they are offered. The issue weights are estimated based on the distribution of the values.
Agent X Frequency Model	A variant of the <i>HardHeaded Frequency Model</i> that takes the opponent's tendency to repeat bids into account.
N.A.S.H. Frequency Model	Learns the issue weights based on how often the best value for each issue is offered. The value weights are estimated based on their frequency.
Value Models	
AgentLG Value Model	Estimates the value weights based on the frequency they are offered.
CUHK Agent Value Model	Counts how often each value is offered. The utility of a bid is the sum of the score of its values divided by the best possible score. The model only uses the first 100 unique bids for its estimation.
Theoretical Baselines	
Opposite Model	Defines the opponent's utility as one minus the agent's utility.
Perfect Model	Perfect knowledge of the opponent's preferences.
Worst Model	Defines the estimated utility as one minus the real utility.

Table 7.1: Overview of opponent models.

Outcome Space	
Pearson correlation of bids [113]	Pearson correlation coefficient between real and estimated preferences.
Ranking distance of bids [45, 113]	Ranking distance between real and estimated preference.
Average difference between bids	Average difference between the real and estimated utility of all bids.
Issue Weights	
Pearson correlation of issue weights [113]	Pearson correlation coefficient between real and estimated issue weights.
Ranking distance of issue weights [113]	Ranking distance between real and estimated issue weights.
Average difference between issue weights [120]	Average difference between the real and estimated issue weights.
Pareto Frontier	
Average difference of Pareto frontier	The average difference between the real and estimated utility of the Pareto bids.
Percentage of found Pareto bids	Percentage of real Pareto bids that are also estimated to be a Pareto bid.
Percentage of correct Pareto bids	Percentage of estimated Pareto bids that are also real Pareto bids.
Difference in Pareto frontier surface	Absolute difference in surface under the real and estimated Pareto frontier.

Table 7.2: Overview of accuracy measures.

distance between bids metric, which calculates the average absolute difference between  $u_{op}$  and  $u'_{op}$  over  $\Omega$ . However, as models are usually only concerned with the ranking of outcomes, a more suitable metric is the *Pearson correlation of bids* that measures the correlation between two outcome spaces, which is defined as follows:

$$d_{p}(u_{op}, u'_{op}) = \frac{\sum_{\omega \in \Omega} (u_{op}(\omega) - \overline{u_{op}})(u'_{op}(\omega) - \overline{u'_{op}})}{\sqrt{\sum_{\omega \in \Omega} (u_{op}(\omega) - \overline{u_{op}})^{2} \sum_{\omega \in \Omega} (u'_{op}(\omega) - \overline{u'_{op}})^{2}}},$$
(7.2)

where  $\overline{u_{op}}$  and  $\overline{u'_{op}}$  denote the real and estimated average utility over all outcomes.

Alternatively, the ranking distance of bids compares all pairwise preference orderings:

$$d_r(u_{op}, u'_{op}) = \frac{1}{|\Omega|^2} \sum_{\omega \in \Omega, \omega' \in \Omega} c_{\prec u, \prec u'}(\omega, \omega'), \tag{7.3}$$

where  $c_{\prec u, \prec u'}$  is the conflict indicator function, which is equal to one when the ranking of the outcomes  $\omega$  and  $\omega'$  differs between the two profiles, and zero otherwise.

Issue weight accuracy measures quantify the difference between the issue weights of  $u_{op}$  and  $u'_{op}$ . The underlying idea is that these variables are most important to estimate correctly. The metrics used are identical to the metrics above.

Pareto frontier accuracy measures focus only on the similarity between two Pareto frontiers. This is more challenging since their sizes can be different, so two sets of Pareto frontiers cannot be compared in the same way as outcome spaces or weight vectors. The average difference of Pareto frontier metric calculates the difference in utility over all Pareto bids of bid space B. The percentage of found Pareto bids measure gives the percentage of Pareto optimal bids of space B that are also in B'. Conversely, the percentage of correct Pareto bids metric yields the percentage of Pareto optimal bids in B' that are correct (i.e., in B).

Finally, we introduce the difference in Pareto frontier surface measure, which is defined as follows: we take all outcomes in  $\Omega$  that form the estimated Pareto frontier in B'; we then map these points onto B. Finally, we compute the absolute difference in surface below these points and the actual Pareto frontier, as shown in Figure 7.1.

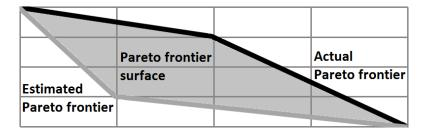


Figure 7.1: Visualization of the difference in Pareto frontier surface.

#### 7.2.4 Quantifying the Estimation Accuracy

The goal of our first experiment is to quantify the accuracy of opponent models, both in different domains and through time. We outline in detail below the factors of the experimental setup that we believe are important to consider.

#### Influence of the Opponent Model on the Opponent's Actions

When an agent uses an opponent model, it indirectly influences the opponent in two ways: first, a model may *influence the time of agreement*, as a more accurate model

may lead to better offers, resulting in earlier agreement; second, a model may cause changes in the *opponent's strategy*.

Both factors influence the bids presented by the opponent, and thus the information available for the model. To ensure every model learns from the same information, and therefore can be compared with the others, we selected non-adaptive opponents that never accept a bid.

#### Influence of the Opponent's Strategy on the Opponent Model

Opponents differ in how well their behavior corresponds to a model's assumptions. For instance, a model that assumes that the opponent concedes will likely have problems modeling a very competitive agent. Therefore, we should select a balanced set of opponents to avoid favoring any model. One of the defining factors here is how much information an opponent reveals over time. For example, a conceding opponent reveals more of its preferences than an agent who makes random bids. Furthermore, we should include agents that strongly violate the modeling assumptions as to evaluate the robustness of the models. Taking both factors into account, we selected the following agents:

- 1. Conceding agents are time-dependent agents (see Section 2.3.3 and Faratin et al. [75]) that select a bid depending on the current time  $t \in [0,1]$  according to a target utility of the form  $u_t = P_{max} \cdot (1 t^{1/e})$  [75]. We selected four agents with  $P_{max} = 1$  and different concession rates  $e \in \{0.1, 0.2, 1.0, 2.0\}$ . These agents make up the predictable opponents.
- 2. Random agents offer a random bid above a target utility m, where we selected  $m \in \{0, 0.25, 0.50, 0.75\}$ . This type of agent and the others below form the unpredictable opponents.
- 3. Conceding agents with an offset are time-dependent agents that do not start with their best bid. For this category we use a linear concession rate (e = 1) and starting point  $P_{max} \in \{0.7, 0.8, 0.9\}$ .
- 4. Non-conceding agents start with a minimum target utility that increases to the maximum over time. The target utility is calculated as follows:  $u_t = P_{min} + (1 P_{min}) \cdot t$ . We use four agents with parameters  $P_{min} \in \{0, 0.25, 0.50, 0.75\}$ .

#### Influence of the Scenario on the Opponent Model

We distinguish three features of the negotiation scenario that can significantly influence how well the opponent model is able to estimate the opponent's preferences:

1. *Domain size*. The total possible bids directly relates to the amount of parameters of the preference profile.

- 2. Bid distribution. The bid distribution is defined as the average distance to the nearest Pareto optimal bid. A high bid distribution indicates a high percentage of outcomes far from the Pareto frontier.
- 3. Opposition. The opposition is defined as the distance from the Kalai-Smorodinsky point to the point of perfect satisfaction (maximum utility for both parties). The higher the opposition is, the more competitive the domain.

We refer to Chapter 2.2.4 for the formal definitions. We made sure to select a balanced set of scenarios that display all characteristics. We chose five domains based on their size (see Table C.2 and D.2): *Itex vs. Cypress* (small: 180 bids), *Employment contract* [245] (small: 3125 bids), *Car* (medium: 15625 bids), *Supermarket* (large: 98784 bids), and *Travel* (large: 188160 bids). For each domain we created a set of scenarios varying in bid distribution and opposition. As we defined three levels of degree for both factors, 45 scenarios are used in total.

For the experiment, we ensured that each model processes exactly the same opponent traces, using a maximum amount of N=5000 rounds. For the three groups of deterministic agents we recorded their (unique) negotiation trace, amounting to a total of 495 unique traces. For the random agents we recorded five different traces per agent, thus 900 traces in total. Combined, this amounts to 1395 traces that were used to train every opponent model.

### 7.2.5 Quantifying the Accuracy/Performance Relationship

The goal of the second experiment is to investigate the relation between accuracy and performance measures, thereby answering our final two research questions. For this experiment, we used a realistic set of opponents whose acceptance strategies are enabled. With realistic opponents, every negotiation is unique, so for this investigation we had to scale down the experimental setup. We selected a set of bidding strategies and scenarios where using a good opponent model would have added value; i.e., tough bidding strategies with limited learning capabilities (i.e., no opponent model), and large, competitive negotiation scenarios. We selected four of the top bidding strategies from ANAC: Agent K2, HardHeaded, IAMhaggler2011, and The Negotiator; and four time-dependent agents with concession rate  $e \in \{0.1, 0.2, 1.0, 2.0\}$ . These eight bidding strategies were combined with all thirteen models (the models in Table 7.1 and the two Bayesian models with perfect strategy knowledge) and no model. Each agent competed five times against all opponents (the eight bidding strategies without model) on five scenarios: Grocery, Employment contract [245], Travel, Energy Small, and Supermarket. The first scenarios were used in ANAC 2010 and 2011 (see Table C.2 and D.2) and the last two scenarios were first used in ANAC 2012; see Section E.1.

Each agent played both sides of the five scenarios using a round-based protocol of 1000 rounds. Since 112 agents competed 5 times against 8 opponents on 5 scenarios

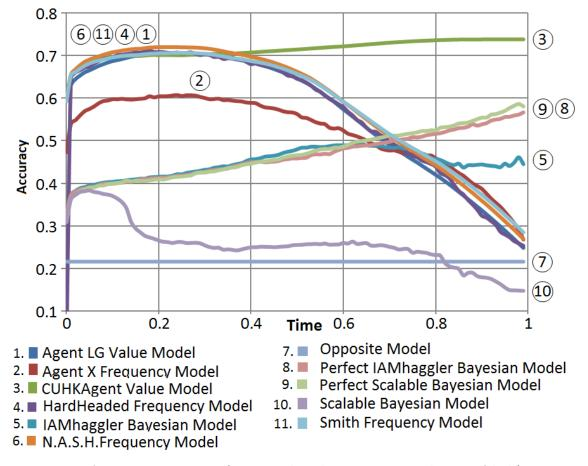


Figure 7.2: Accuracy over time (measured with *Pearson correlation of bids*) against predictable (i.e., conceding) opponents. The numbers next to a cluster of lines are ordered from high to low accuracy.

for both preference profiles, 44800 matches were ran in total.

### 7.3 Experimental Analysis

We will now answer our three research questions by analyzing the results of both experiments. Each section corresponds to one of the research questions.

### 7.3.1 Evaluating the Estimation Accuracy of Opponent Models

As outlined in Section 7.2.4, we measured the accuracy of a large set of opponent models to answer our first research question, the results of which are shown in Figure 7.2–7.6.

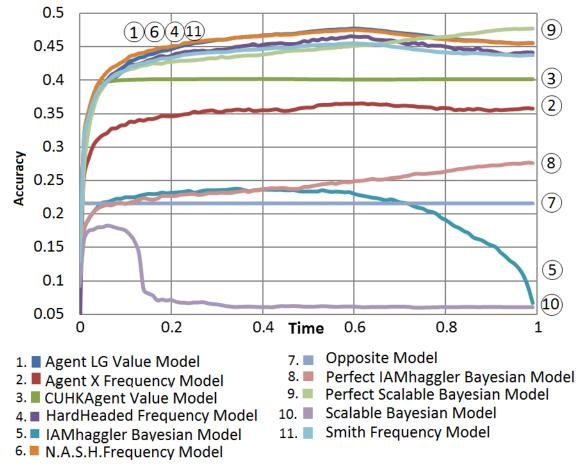


Figure 7.3: Accuracy over time (measured with *Pearson correlation of bids*) against the unpredictable opponents (i.e., non-conceding agents). The numbers next to a cluster of lines are ordered from high to low accuracy.

### Accuracy over Time

The graphs in Figure 7.2 and 7.3 show the average accuracy of the opponent models over time. Figure 7.2 shows the accuracy over time when playing against *predictable* opponents; Figure 7.3 shows the results again the *unpredictable* opponents.

First of all, it is surprising to see that many of the state of the art models actually become *less* accurate over time. The main cause of this phenomenon is that the bids presented later on in the negotiation are incorrectly handled. The value models and frequency models for example, treat every received bid the same way, independent of the time it is received. In effect, this means that when the opponent is conceding, the models increase the estimated utility of less preferred outcomes. This does not hold for the *CUHK Agent Value Model*, which incidentally also performs best, as this model only takes the first 100 unique bids into account. For Bayesian models, the problem is that they assume very particular opponent behavior, which is likely

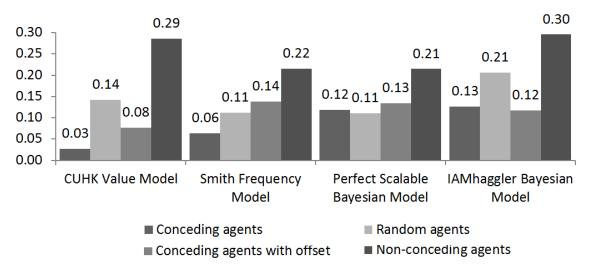


Figure 7.4: Accuracy of the best four opponent models against different types of opponents, measured using the average difference of Pareto surface measure.

to become increasingly invalid as time progresses, and they perform very poorly as a result. When we disregard this shortcoming by considering the *perfect* Bayesian models, they perform better, and their accuracy then increases monotonically over time. However, even in this case, they come second to the *CUHK Agent Value Model* by a large margin.

Another interesting result is that despite their simplicity, the frequency models and value models perform best against both types of opponents. We believe that this due to the small number of assumptions they make; i.e., only assuming that values with high utility are offered relatively more often. As the right graph illustrates, these models are rather robust, even though it is clear from the final accuracy that it is harder to model unpredictable agents.

The lesson to take away from this is that to be robust, opponent models need to minimize their assumptions about the opponent's behavior. Of course, every model needs to make certain educated guesses, but when it does, the model should at least be highly *adaptable*, paying close attention to the opponent's strategy. The predictions should be revised if, over time, the opponent behavior does not seem to fit the assumptions anymore.

### Accuracy per Opponent

We now analyze in more detail the accuracy of the best performing models in every category against different opponents; that is, the best value model (*CUHK Value Model*), the best frequency model (*Smith Frequency Model*), and the best performing Bayesian models (*Perfect Scalable Bayesian Model* and *IAMhaggler Bayesian Model*). The results are shown in Figure 7.4 and 7.5. While the best value model perform

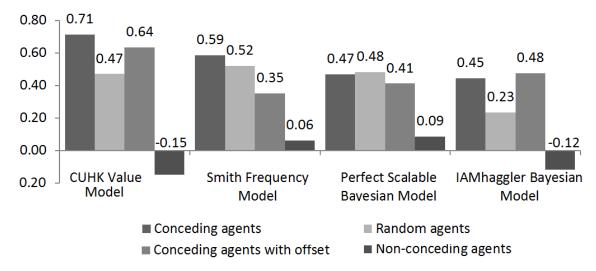


Figure 7.5: Accuracy of the best four opponent models against different types of opponents, measured using the *Pearson correlation of bids* measure.

best on average, there is no opponent model that dominates all others.

An interesting result is that the technique of the best value model to only take a limited amount of bids into account does not always pay off. The model performs poorly against the non-conceding agents, who show their most preferred values later in the negotiation. This means that the model can be fooled, which can be a concern in practice.

### Accuracy per Scenario

We are also interested in exactly how the specifics of the negotiation scenario influences accuracy. We focus on the same four opponent models as above, and evaluate their accuracy against predictable opponents. Figure 7.6 summarizes the results. Note that we consider the average accuracy over all four models here, but we have verified that our conclusions also hold for each model individually.

One of the first observations is that there is a high variance in accuracy over different scenarios, and each factor seems to be equally important to consider. This underlines the importance of using a balanced set of negotiation scenarios. Clearly, domain size is a significant factor, as the domain size relates directly to the amount of unknown variables to be learnt. But also for the bid distribution and opposition we find a strong correlation with learning accuracy. The reasons for both are very similar: when the bid distribution or opposition is low, there are many outcomes of similar utility because the average distance to the Pareto frontier is small. This in turn, entails that the values of an issue are relatively close to each other in utility, which is harder for the models to learn than more extreme preferences.

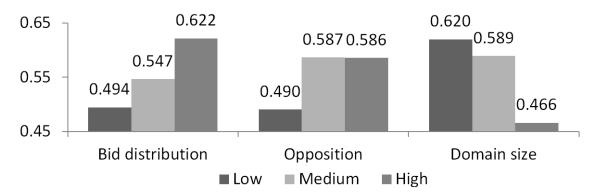


Figure 7.6: The average accuracy of the best four opponent models on varying scenarios.

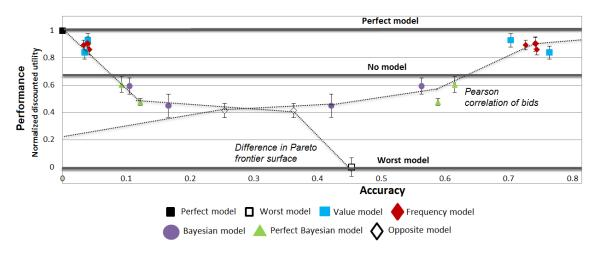


Figure 7.7: Accuracy versus performance for all opponent models. Accuracy is measured using the difference in Pareto frontier surface (range [0,1], where 0 is best) and Pearson correlation of bids (range [-1,1], where 1 is best).

### 7.3.2 Evaluating the Accuracy vs. Performance Relationship

Our second goal was to investigate the relationship between accuracy and performance of opponent models. Figure 7.7 visualizes the results for two accuracy measures: Pearson correlation of bids and difference in Pareto frontier surface. The performance is expressed in terms of obtained utility by the agents that employ the opponent models, normalized such that the Worst model's performance is zero, and the Perfect model's performance is 1. Using no model falls somewhere in between, since this is still better than using a wrong model.

The first thing to notice is the cluster of the best performers: the value and frequency models. The performance of these models is already quite close to that of the perfect model. To put it differently, we cannot anticipate a significant improvement from any

other preference modeling technique over what is already achieved by these rather simple techniques.

The other types of opponent models also form clusters in the diagram. The (Perfect) Bayesian Model perform even worse than not using an opponent model; and only slightly better than simply assuming opposite preferences.

The almost linear relationship between accuracy and performance is the second thing that stands out. This shows that there is always added value to increasing the accuracy of an opponent model, even when the accuracy is already high. Nevertheless, the added value will necessarily be small, as the performance is already at 90% of its upper limit when the accuracy is at 70%.

An interesting comparison can be made with the results of the previous experiment. Figure 7.2 clearly shows the decrease in accuracy over time of many of the frequency and value models. How is it that they still manage to perform close to optimally? The reason is that many negotiations end in agreement, and this occurs somewhere before the deadline by definition. In these cases, the models are updated with less bids of poor value for the opponent. Therefore, the deciding factor in the success of the value and frequency models lies in their higher initial accuracy.

Finally, it is interesting that the results for the *Pearson correlation of bids* and difference in *Pareto frontier surface* metrics are in fact very similar when we ignore their orientation. Despite that the latter only measures the quality of the Pareto optimal frontier instead of the full outcome space, it seems to be a suitable predictor for performance as well. We explore this idea further in the next paragraph.

### 7.3.3 Evaluating the Usefulness of Accuracy Measures

Our final goal was to find a strong predictor for performance of opponent models, since there are so many different accuracy measures to pick from. Towards this end, we applied all of the accuracy measures shown in Table 7.2 and analyzed their correlation with performance; see Figure 7.8.

The dark line represents the predictive power of each accuracy measure, which is defined by the absolute correlation coefficient  $|\rho|$  between the accuracy measure score and the model's performance. We take the absolute value because some accuracy measures are negatively correlated with performance, while others are positively correlated.

The light gray line indicates what portion of the bid space is learned by each accuracy measure. For this, we calculate the absolute correlation coefficient  $|\rho|$  between each accuracy measure and the *Pearson correlation of bids*. At the lower end of the scale we see the accuracy measures that only consider issue weights, which means they are not correlated at all with learning the space as a whole. These measures should not

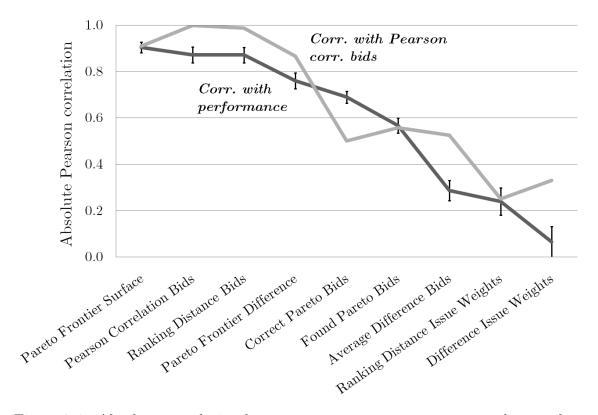


Figure 7.8: Absolute correlation between accuracy measure scores and two other measures: performance and *Pearson correlation of bids*.

be used to make predictions about performance because they do not convey enough information about the accuracy of a model.

We found three measures that correlate strongly with performance, as indicated by the dark gray line, and therefore are good performance predictors; these are: difference in Pareto frontier surface, Pearson correlation of bids, and Ranking distance of bids. These measures codify sufficient information about the relationship between the real preferences and the learned preferences, and therefore, we can translate these notions to statements about performance. The performance of the top three measures are significantly better than the other measures (one-tailed t-test, p < 0.01).

Even though it only quantifies the similarity of the Pareto frontier, the difference in Pareto frontier surface metric performs best of all (one-tailed t-test, p < 0.02). This means that for an opponent model, it is sufficient to predict which bids are Pareto optimal. The reason being that the Pareto frontier is a crucial component of the outcome space, and that many bidding strategies seek Pareto optimal agreements. It is less computationally expensive to calculate than the ranking distance of bids, and it has the lowest standard deviation between the runs. Furthermore, it is defined for all inputs, in contrast to the Pearson correlation measures, whose results are undefined when all bids are estimated to have the same utility. Therefore, we recommend the difference in Pareto frontier surface as a suitable measure for accuracy.

### 7.4 Conclusion

In this chapter we evaluated a large set of accuracy measures to identify the best method to predict the performance of opponent modeling techniques in negotiation. We introduced a procedure to quantify the accuracy of state of the art opponent models and we identified their strengths and weaknesses. One of our main conclusions is that there is an almost linear correspondence between accuracy and performance of models when we employ the proper accuracy measures. Moreover, the best models are close to being perfectly accurate, which means there is only limited room for improvement with regard to performance.

Surprisingly, the accuracy of most opponent models decays over time due to the incorrect handling of the opponent's less preferred bids, which are usually offered at a later stage of the negotiation. Especially then, good strategy prediction is needed in order to be effective at preference modeling.

Finally, we analyzed how well accuracy measures can predict the performance of an opponent model. Three measures in particular are useful predictors of performance, and this can be best achieved by limiting the analysis to difference in Pareto frontier surface between the real and the learned bid space.

# 8

# A QUANTITATIVE CONCESSION-BASED CLASSIFICATION METHOD OF BIDDING STRATEGIES

In this chapter, we cover the last agent strategy component of the BOA architecture of Chapter 3, namely the *bidding strategy*; i.e., the strategy component that decides the *concessions* to be made during the negotiation. Every negotiator needs to make concessions to successfully reach an agreement, and the willingness to do so depends in large part on the opponent. A concession by the opponent may be reciprocated, but the negotiation process may also be frustrated if the opponent does not concede at all.

This process of concession making is a central theme in many automated negotiation strategies. In this chapter, we present a quantitative classification method of negotiation strategies that measures the willingness of an agent to concede against different types of opponents. We classify some well-known negotiating strategies with respect to their concession behavior, including the ANAC agents we described in Appendix B. We show that our technique makes it easy to identify the main characteristics of negotiation agents, and that it can be used to group negotiation strategies into four categories with common negotiation characteristics, namely Inverter, Conceder, Competitor, and Matcher. We are able to conclude, among other things, that different kinds of opponents call for adopting a different negotiation orientation. Our analysis allows us to highlight several interesting insights for the broader automated negotiation community. In particular, we show that the most adaptive negotiation strategies are not necessarily the ones that win the competition.

This chapter is based on the following publications:

Tim Baarslag, Koen Hindriks, and Catholijn Jonker. Towards a quantitative concession-based classification method of negotiation strategies. In D. Kinny, J.Y.-j. Hsu, G. Governatori, and A. Ghose, editors, *Agents in Principle, Agents in Practice*, volume 7047 of *Lecture Notes in Computer Science*, pages 143–158, Berlin, Heidelberg, 2011. Springer Berlin Heidelberg

Tim Baarslag, Katsuhide Fujita, Enrico H. Gerding, Koen Hindriks, Takayuki Ito, Nicholas R. Jennings, Catholijn Jonker, Sarit Kraus, Raz Lin, Valentin Robu, and Colin R. Williams. Evaluating practical negotiating agents: Results and analysis of the 2011 international competition. *Artificial Intelligence*, 198(0):73 – 103, May 2013

### 8.1 Introduction

When two agents are conducting a negotiation, the opening offer and first counteroffer define the initial bargaining range [156] of the negotiation. Sometimes the other party will immediately accept the offer, or will state that the set of demands is unacceptable, breaking off the negotiation. But usually, after the first round of offers, the question is: what concession is to be made next? One can choose to signal a position of firmness and stick to the original offer. Or one can take a more cooperative stance, and choose to make a concession. If one side is not prepared to make concessions, the other side must capitulate, or more commonly, the negotiation will end up in a break off. Making concessions is key to a successful negotiation: without them, negotiations would not exist [156].

Negotiation can even be defined in terms of making concessions: Pruitt [198] defines it as a process by which a joint decision is made by two or more parties that first verbalize contradictory demands and then move towards agreement by a process of concession making or search for new alternatives.

Many of the classic negotiation strategies are characterized by the way they make concessions throughout the negotiation. For example, the time-dependent tactics such as *Boulware* and *Conceder* [75] are characterized by the fact that they steadily concede throughout the negotiation process. Concessions made by such tactics depend on various factors, such as the opening bid, the reservation value, and the remaining time. Where possible, it can be beneficial to use prior information about the negotiation setting in selecting a suitable concession strategy. However, when there is no such prior information available to the agents, deciding what concessions to make depends in large part on the opponent. One can either choose to signal a position of firmness and stick to an offer. Alternatively, one can take a more cooperative stance, and choose to make a concession. Such a concession may, in turn, be reciprocated by the opponent, leading to a progression of concessions. On the other hand, the negotiation process can easily be frustrated if the opponent adopts a take-it-or-leave-it approach.

Against this background, we study the ANAC negotiation strategies according to the way they concede towards different types of opponents. The competition results of ANAC (Table C.2 and D.2 of the Appendix) only give a fairly narrow view of the performance of the agents. In order to consider their behavior in more detail, and also to explore the interactions between different strategies in a tournament setting, we use a more sophisticated evaluation method in this chapter. As will become evident, the performance of an agent depends heavily on the opponent.

The work in this chapter advances the state-of-the-art in automated negotiation in the following ways. We present a new classification method for negotiation strategies, based on their pattern of concession making when faced with different kinds of opponents. We introduce a definition of Concession Rate (CR) which

measures the cooperativeness of an agent. We present a technique to quantitatively measure the CR against two extreme types of strategies: a take-it-or-leave-it strategy, and a conceding tactic. We then apply this technique to classify some well-known negotiating strategies, including the agents of ANAC. We present an in-depth analysis of the strategies from the finalists of ANAC and the techniques employed by the different agents. This provides, for the first time, insight into the negotiation strategy space of the ANAC agents and what type of behavior (e.g. being adaptive or hardheaded) is more likely to do well in different situations. It also aids our understanding of what concession making strategies are effective in settings such as ANAC.

Analyzing the competition results yields some interesting insights into the properties exhibited by agents which successfully negotiate in realistic negotiation environments. We compare, for each strategy, the correlation between the total amount of concession made during the negotiation, and the utility it achieves. Among other things, we observe that different kinds of opponents call for a different approach in making concessions. For instance, a successful negotiating agent should behave competitively, especially against very cooperative strategies. We find that there is a direct correlation between the performance of a strategy and its concession rate against a simple Conceder Linear strategy, but there is less correlation between performance and concession against a non-concessive Hardliner strategy. This shows that the best strategies try to exploit concessive opponents, but against a non-concessive opponent, some aim to reach any agreement (even with a low utility) while others prefer not to concede and may therefore may receive the disagreement payoff (which is zero). Moreover, we conclude that our technique has the desirable property of grouping negotiation strategies into categories with common negotiation characteristics.

The remainder of this chapter is organized as follows. Section 8.2 provides an overview of concession making in negotiation, including our adopted model of negotiation. In Section 8.3 we give the definition of concession rate, and we outline a method it. This is followed by Section 8.4 that presents our experimental results, and collects the insights gathered by this analysis. Finally, Section 8.5 presents this chapter's conclusions.

### 8.2 Concession Making in Negotiation

In earlier work on conflict management through negotiation, the negotiation stance is characterized by two orientations: cooperative and competitive [63]. The theory relates to two basic types of goal interdependence that negotiators might have. It is either positive, where the negotiators' goals are linked in such a way that their goal attainments are positively correlated ('sink or swim together'), or the interdependence is negative, namely when the goal attainments are negatively correlated ('when one swims, one sinks').

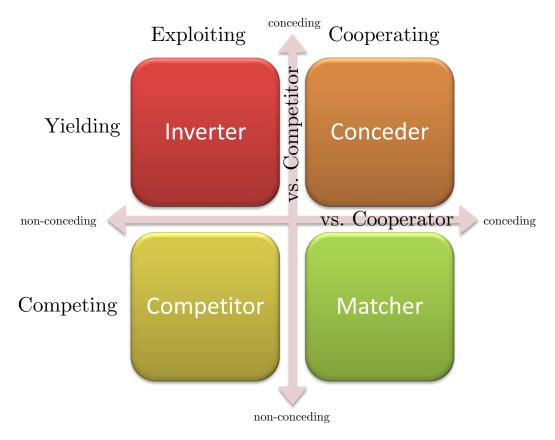


Figure 8.1: The diagram of conceding behavior against cooperative and competitive opponents.

However, a negotiator's stance is usually not limited to one of the two orientations, because negotiation is a dynamic process and the position of the negotiators can change in response to the other party's information or behavior [156]. In this chapter, we take the stance that negotiators can exhibit a mixture of the two orientations, mainly depending on the type of opponent (see Figure 8.1). For example, a negotiator may cooperate with a cooperative opponent, but the same negotiator may be very competitive when facing competition. That is, in this case it *matches* the behavior of the opponent.

Conversely, a negotiator can be cooperative towards a competitive opponent and at the same time exploit cooperative opponents by playing competitive against them. In that case, it *inverts* the opponent's behavior.

This way, we distinguish four types of negotiation orientations depending on the behavior against the opponent (see Table 8.1): *Inverter*, *Conceder*, *Competitor*, and *Matcher*. Every negotiation orientation corresponds to a different stance towards either of the two types of opponents. One of the main contributions of this chapter is to define a formal, mathematical procedure for classifying agents into one of the four categories.

Orientation	vs. Conceder	vs. Hardliner
Inverter	Exploiting	Yielding
Conceder	Cooperating	Yielding
Competitor	Exploiting	Competing
Matcher	Cooperating	Competing

Table 8.1: Four types of negotiation orientations.

### 8.3 Concession Rate

In this section we introduce the notion of concession rate, which quantifies the amount an agent has conceded towards the opponent during a negotiation. We will define the concession rate of an agent A as a normalized measure  $CR_A^t \in [0,1]$  with the following meaning: if  $CR_A^t = 0$ , then A did not concede at all up to time point t, while  $CR_A^t = 1$  means that player A yielded completely to the opponent by offering the opponent its best offer.

Note that it is generally not enough to simply consider the utility of the agreement as a measure for the concession rate. For instance, a negotiator may not get an agreement before the deadline. In that case, both parties receive zero utility, but this gives no information about the concessions that were made. Also, the last offer made by a negotiator is not necessarily the offer to which he was ultimately willing to concede. To capture the notion of concession rate, we define it in terms of the minimum utility m a negotiator has demanded during the negotiation, as this is a measure of the total amount the negotiator was willing to concede.

We define the concession rate  $CR_A^t$  for arbitrary time t, but our work only deals with the concession rate of a player A at the end of the negotiation thread. We shall denote this simply by  $CR_A$ . We also omit the subscript A when it is clear from the context.

### 8.3.1 An Example

We illustrate the concept of CR by considering the *Nice or Die* scenario as described in Section D.2 of the Appendix. *Nice or Die* has only three possible outcomes:  $\omega_1 = \langle 0.16; 1 \rangle$ ,  $\omega_2 = \langle 0.3; 0.3 \rangle$ , and  $\omega_3 = \langle 1; 0.16 \rangle$  (see Figure 8.2).

Let us first consider the case where agent A sticks to the same offer  $\omega_3$  throughout the negotiation, demanding the highest possible utility for itself. In this case, the minimum utility m that player A has demanded is equal to 1, so A has not conceded anything, therefore the corresponding concession rate of agent A should be equal to zero:

$$CR_A = 0$$
, for  $m = 1$ . (8.1)

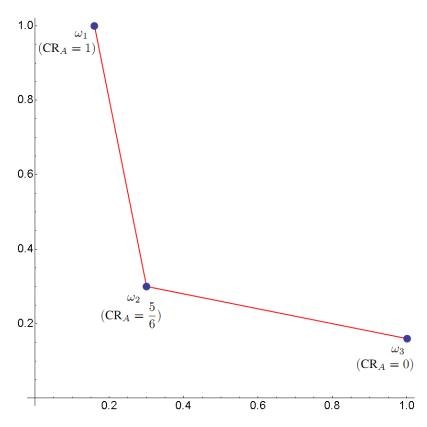


Figure 8.2: The three possible outcomes of the  $Nice\ or\ Die\ scenario$ , with the utility of agent A plotted on the horizontal axis.

On the other hand, when A concedes all the way to the opponent's best option (which is  $\omega_1$ ),  $CR_A$  should be equal to 1. Note however, that conceding all the way does not necessarily mean demanding zero utility, or the lowest possible utility. For instance in this example, A would still receive 0.16 utility when bidding  $\omega_1$  (see Figure 8.2). In general, there may also be bids with even lower utility for A that are, for example, also bad for its opponent. However, player A should be able to always obtain at least an agreement that is the best outcome for the opponent, as any rational player B will accept it. We shall refer to this utility as the full yield utility (FYU<sub>A</sub>) of player A. Intuitively, it is the worst score player A can expect to obtain in the negotiation. Player A's concession rate is therefore maximal if he makes a bid on or below the full yield utility:

$$CR_A = 1$$
, for  $m \le FYU_A$ . (8.2)

Between the two extremes, we define  $CR_A$  to decrease linearly from 1 to 0. There is only one function that satisfies this constraint, along with the equations (8.1) and (8.2) above, namely:

$$CR_A(m) = \begin{cases} 1 & \text{if } m \leq FYU_A, \\ \frac{1-m}{1-FYU_A} & \text{otherwise.} \end{cases}$$

By using normalization, it is guaranteed that if  $CR_A = 0$ , then A has not conceded

at all, while for  $CR_A = 1$ , player A has conceded fully (i.e., up to its full yield utility). Normalizing has the added benefit of reducing bias in the scenarios: in a typical scenario with strong opposition such as Energy, players may obtain utilities anywhere between 0.1 and 1, while in scenarios with weak opposition such as Company Acquisition, utility ranges are much more narrow. Normalization ensures that the concession rate can be compared over such different scenarios.

Note that CR is a measure of the bidding strategy, so in particular it does not take into account the conditions under which an agent accepts an offer.

### Example

Suppose player A has made the following bids:  $\langle \omega_3, \omega_3, \omega_2, \omega_3 \rangle$  (see Figure 8.2). Then its minimum demanded utility m is equal to the utility of  $\omega_2$ , which is 0.3. The full yield utility  $FYU_A$  is equal to the utility of  $\omega_1$ , which is 0.16. Therefore,

$$CR_A = \frac{1 - 0.3}{1 - 0.16} = \frac{5}{6}.$$

### 8.3.2 Formal Definition

Suppose a player A has a utility function  $u_A$ , mapping any outcome in  $\Omega$  into the range [0,1]. As we have assumed that the utility function is normalized in our setting, there will exist an optimal outcome  $\overline{\omega}_A \in \Omega^1$  for which  $u_A(\overline{\omega}_A) = 1$  (see Section 2.2.4). In typical negotiation domains, the corresponding utility  $u_B(\overline{\omega}_A)$  of this outcome is far from optimal for player B, because the best outcome for A is typically not the best outcome for B. Player B should be able to always obtain at least this outcome in a negotiation, as A will always be inclined to accept it. We shall refer to this utility as the full yield utility (FYU<sub>B</sub>) of player B (see Fig. 8.3). Intuitively, it is equal to his bottom line utility.

As defined in Section 2.2.2, we use the alternating-offers protocol supplemented with a real time line  $\mathcal{T}$  with a deadline. We represent by  $x_{A\to B}^t$  the negotiation outcome proposed by agent A to agent B at time t. Recall from Section 2.2.2 that a negotiation thread (cf. [75, 229]) between two agents A and B at time  $t \in \mathcal{T}$  is defined as a finite sequence

$$H_{A \leftrightarrow B}^t := \left(x_{p_1 \to p_2}^{t_1}, x_{p_2 \to p_3}^{t_2}, x_{p_3 \to p_4}^{t_3}, \dots, x_{p_n \to p_{n+1}}^{t_n}\right),$$

where

1. The offers are ordered over time:  $t_k \leq t_l$  for  $k \leq l$ .

<sup>&</sup>lt;sup>1</sup>Note that an optimal outcome  $\overline{\omega}_A$  is not necessarily unique, but typical domains (including those considered in ANAC and hence, in this chapter) all have unique optimal outcomes for both players, so that the full yield utility is well-defined.

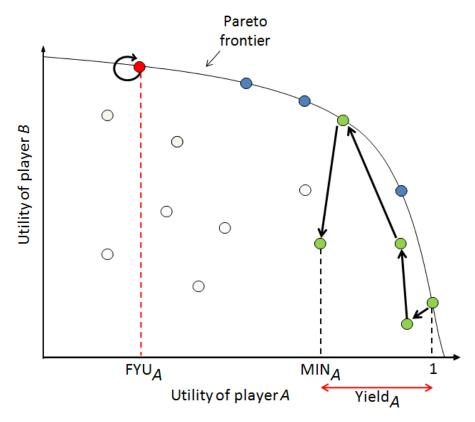


Figure 8.3: The yield of player A is determined by  $MIN_A^t$ .

- 2. The offers are alternating between the agents:  $p_k = p_{k+2} \in \{A, B\}$  for all k.
- 3. All  $t_i$  represent instances of time  $\mathcal{T}$ , with  $t_n \leq t$ ,
- 4. The agents exchange complete offers:  $x_{p_k \to p_{k+1}}^{t_k} \in \Omega$  for  $k \in \{1, \dots, n\}$ .

For any  $t \in \mathcal{T}$ , let

$$H_{A \to B}^t = \left\{ x_{A \to B}^s \in H_{A \leftrightarrow B}^t \mid s \le t \right\}$$

denote all bids offered by A to B until time t in an active negotiation thread. We can now formulate the minimum utility that agent A demanded during the negotiation thread  $H_{A\to B}^t$ . That is to say, we consider the largest concession the player has made so far:

$$MIN_A^t = \min\{ u_A(x) \mid x \in H_{A \to B}^t \}$$

Informally,  $MIN_A^t$  denotes the lowest that A is willing to bid up until time t. The inverse of this is called the *yield* of player A. The lower player B is willing to go, the larger the yield. A yield of zero means the player has made no concession whatsoever (and therefore his demanded utility remains equal to one); A yield of 1 - FYU means the player has yielded fully (see Fig. 8.3). That is, it is defined as:

$$Yield_A^t = 1 - \max(MIN_A^t, FYU_A).$$

The Concession Rate  $CR_A^t \in [0,1]$  of player A up until time t is then simply the normalized yield:

$$CR_A^t = \frac{Yield_A^t}{1 - FYU_A}.$$

### 8.3.3 Classifying the Agents According to their Concession Rates

In order to classify agents according to their concession rate, we must consider a number of characteristics of the negotiation setup. To be able to compare the results, we need to fix the set of opponents that are used to measure the CR. This raises the question which agents can be used for this purpose. To test both sides of the spectrum, we let the finalists negotiate against both a very cooperative and a very competitive opponent. The opponent tactics that we use to measure concession rates are simple, non-adaptive negotiation tactics. We do so because we want to ensure that the concession rate results depend as much as possible on the agent's own negotiating tactic, and not on the opponent's. To be more precise, we aim for three opponent characteristics when measuring the concession rate:

- 1. **Simplicity:** The concession rate results of an agent are less sensitive to the opponent, and hence easier to interpret, if the opponent negotiation tactic is simple and easy to understand.
- 2. **Regularity:** We want to give the agent sufficient time to show its bidding behavior; therefore, the opponent should not end the negotiation prematurely by either reaching an agreement too fast or breaking off the negotiation. Another issue here is that the opponent should generate sufficient bids. This requires computationally efficient agents that respond within a reasonable amount of time and excludes extreme agents that only make a limited number of offers.
- 3. **Deterministic behavior:** In order to reduce variance in experimental results, we prefer deterministic agents to those that demonstrate random bidding behavior.

For the *competitive opponent*, we chose *Hardliner* (also known as take-it-or-leave-it, or *Hardball* [156]). This strategy simply makes a bid of maximum utility for itself and never concedes. This is the most simple competitive strategy that can be implemented and it fits the other two criteria as well: it is deterministic and it gives the agent the full negotiation time to make concessions.

For the cooperative opponent, we selected Conceder Linear; i.e., the time-dependent tactic adapted from [75, 82] with parameter e = 1 (see also Section 2.3.3). Both strategies accept if and only if their planned offer has already been proposed by the opponent in the previous round.

There exist even simpler conceding tactics such as Random Walker<sup>2</sup> (which generates random bids), or an agent that accepts immediately. However, both opponent strategies are not regular in the sense that they do not give the agent enough time to show its bidding behavior. Random Walker has the additional disadvantage of not being deterministic. Therefore, we believe Random Walker can serve as a useful baseline strategy to test the efficacy of a negotiation strategy, but not as a useful opponent strategy to measure an agent's willingness to concede. Consequently, we selected Conceder Linear as the cooperative opponent, as it fulfills the three requirements listed above.

### 8.4 Experiments

When looking at the results of the ANAC 2010 and 2011 competitions listed in Table C.2 and D.2, it is natural to ask which agent characteristics were decisive factors in the final ranking of the agents. Which agents behaved very competitively and which ones were more cooperative? Were they successful because of it, and if so, against whom? In order to answer such questions, we characterize the ANAC agents by analyzing their bidding behavior and utility gain against different types of opponents. In particular, we focus on the amount they are willing to concede to the opponent, as this is a key determinant of an agent's bidding behavior.

### 8.4.1 Experimental Setup

For our experimental setup we employed Genius to simulate tournaments between negotiating agents, using the same negotiation parameters as described in ANAC (see Appendix B). In our experimental setup we included all the negotiation tactics that were submitted to ANAC 2010 and 2011, which we analyze separately.

In addition to the ANAC agents, we included some well-known agents to explore some extreme cases. First, we included the *Hardliner* strategy described in Section 2.3.3, which consistently makes the maximum bid for itself. We also studied three members of the time-dependent-tactics family [75] as defined in Section 2.3.3, namely: Boulware (e = 0.2), Conceder Linear (e = 1), and Conceder (e = 2). Finally, we included the Random Walker strategy, which randomly jumps through the negotiation space. We shall refer to these five strategies as our benchmark strategies. For the ANAC 2010 experiment, we also included a variant of the Relative Tit for Tat agent from [75]. This strategy, called Simple Nice Tit for Tat, tries to reproduce the behavior that its opponent performed in the previous step.

We measured the concession rate of an agent A playing against  $Conceder\ Linear$  and Hardliner. The two parties attain a certain outcome, or reach the deadline. In

<sup>&</sup>lt;sup>2</sup>The Random Walker strategy is also known as the Zero Intelligence strategy [96]

Agent	CR vs. Conceder	CR vs. Hardliner
Agent K	0.12	0.18
$Agent \ Smith$	0.46	1.00
Boulware	0.14	1.00
Conceder Linear	0.43	1.00
Conceder	0.63	1.00
FSEGA	0.33	0.76
Hardliner	0.00	0.00
IAMcrazy $Haggler$	0.05	0.05
IAMhaggler	0.02	0.27
Nozomi	0.20	0.22
Random Walker	0.97	1.00
Simple Nice Tit for Tat Agent	0.42	0.01
Yushu	0.11	0.95

Table 8.2: An overview of the concession rate of every agent in the ANAC 2010 experiments.

both cases, at the end of the negotiation, A has reached a certain concession rate as defined in Section 8.3.2. The concession rate is then averaged over all trials on all scenarios, alternating between the two preference profiles defined as part of that scenario. For example, in the Energy scenario, A will play both as the electricity distribution company and as the consumer. We then repeated every negotiation 30 times to increase the statistical significance of our results. We have taken the averages and standard deviations over these 30 data points, where each data point is the average taken over all scenarios.

For the ANAC 2010 agents, we picked two out of the three domains that were used in ANAC 2010 (see Table C.2). We omitted the third domain (*Travel*) as some of the ANAC agents did not scale well and had too many difficulties with it to make it a reliable testing domain. For the ANAC 2011 agents, we used all eight scenarios of the finals (see Table D.2).

### 8.4.2 Experimental Results for ANAC 2010

We present the results of the experiments for ANAC 2010 in Table 8.2 and its graphical representation is depicted in Fig. 8.4.

#### General Observations

We start with the general observations (which also hold for the ANAC 2011 results) regarding the clustering of different strategies in Figure 8.4. In particular, the

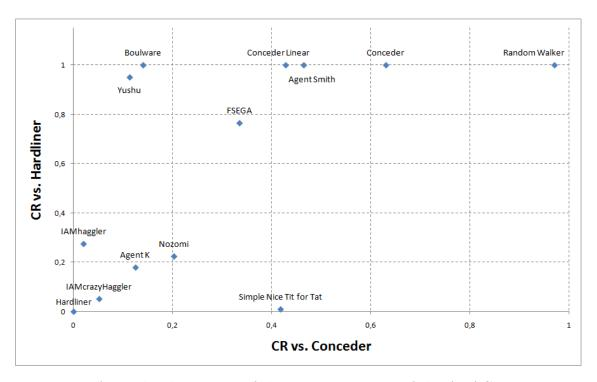


Figure 8.4: A graphical overview of the concession rates of the ANAC 2010 agents.

Hardliner strategy and the Random Walker strategy are at the opposite sides of the concession rate spectrum. Hardliner will not concede to any type of strategy, so by definition it has CR = 0 against both Hardliner and Conceder Linear. Consequently, Hardliner is the least conceding strategy possible.

On the other hand, Random Walker will make arbitrary concessions given enough time. This makes Random Walker one of the most concessive strategies possible. Against Hardliner, it is just a matter of time for Random Walker to randomly produce a bid with which it fully concedes, so Random Walker has CR = 1 against Hardliner when it manages to reach an agreement. In large domains, however, it may not be able to produce such a bid in time, as we will see when we discuss the results of ANAC 2011, which featured larger domains. Against Conceder, it may not have as much time to fully concede, but it generally will produce offers of very low utility in this case as well, resulting in a CR of 0.97.

We included three members of the time-dependent tactics family in our experiments: Boulware (e = 0.2), Conceder Linear (e = 1), and Conceder (e = 2). They are all located in the top of the chart because they all share the same concession rate of 1 when playing against Hardliner. This is to be expected, as any agent from the time-dependent family will offer the reservation value when the deadline is reached [82], resulting in full concession to the opponent. In general, all time-dependent tactics will lie on the line CR = 1 against Hardliner.

In addition to the time-dependent tactics, at the top of the chart we see two more

strategies: Agent Smith and Random Walker. All the strategies that lie on the line CR = 1 give in fully to Hardliner and are thus fully exploited by a strategy that does not give in at all. All of these four strategies have a very simple bidding strategy and are clearly not optimized to deal with minimally conceding strategies or strategies that do not concede at all.

Against Conceder Linear, the results are also intuitively clear: concessions of the agents get bigger when the parameter  $e \in (0, \infty)$  gets bigger, so Boulware concedes the least, while Conceder concedes the most. More generally, when  $e \to 0$ , then  $CR \to 0$ . Conversely, when  $e \to \infty$ , then  $CR \to 1$ . An agent that has CR = 1 against both Hardliner and Conceder Linear is an agent that would jump to the opponent's best bid immediately.

### Observations for ANAC 2010 Agents

Agent Smith and Conceder Linear are very close in the chart and this is no coincidence: Agent Smith uses essentially the same strategy as Conceder Linear, by first making a proposal of maximum utility and subsequently conceding linearly towards the opponent.

The same holds for Yushu and Boulware: the strategies are very similar, as is indicated by their close vicinity in the chart. Like Boulware, Yushu adopts a very competitive time dependent strategy, making larger concessions when the negotiation deadline approaches. Both adopt a conservative concession making strategy and are not willing to make large concession at the beginning, but prefer to wait for their opponent to make concessions. These two examples show that this chart can be useful to cluster strategy types, as similar strategies have similar concession characteristics.

Finally, there is a big cluster of strategies in the left part of the chart, which is populated by the top four strategies in ANAC 2010: Agent K, IAMhaggler, Nozomi and Yushu. The better performing strategies of ANAC 2010 have different approaches towards the Hardliner, but they seem to have one trait in common: they all concede very little to the Conceder. In other words: they exploit the Conceder by waiting for even bigger concessions. The fact that these strategies did very well in ANAC 2010 seems to indicate that in order to be successful in an automated negotiation competition, an agent should behave competitively, especially against very cooperative strategies. We explore this theme more deeply in our ANAC 2011 experiment.

#### Four Negotiation Orientations

This section makes observations regarding the clustering of different strategies in Fig. 8.4, and then classifies them into the four negotiation orientations of Fig. 8.1. This procedure is necessarily arbitrary; nevertheless, we propose the following grouping.

The top left agents in the diagram can be considered to be *Inverters*: Yushu, Boulware, and FSEGA. The remaining agents in the top right are then Conceders, namely: Conceder Linear, Agent Smith, Conceder, and Random Walker.

The Simple Nice Tit for Tat strategy is the only strategy that can be considered a Matcher, i.e.: it does not concede to a Hardliner, but it does concede to the Conceder. Clearly, this is to be expected from a Tit for Tat strategy, as it is based on cooperation through reciprocity: it matches whatever the other player did on the preceding move. The fact that this type of strategy does not occur naturally in ANAC 2010 can be explained by our previous comments on clustering: following a Tit for Tat strategy is not as successful in negotiation, because it does not exploit the conceding strategies.

All of the remaining strategies are *Competitors*, i.e. they do not concede much, whether it is against a cooperative or a competitive agent. The majority of strategies that performed well during ANAC are located in this region. Again, we observe that the successful strategies are very competitive.

### 8.4.3 Experimental Results for ANAC 2011

We present the results of the concession rate experiments for ANAC 2011 in Table 8.3, and its graphical representation is depicted in Figure 8.5. In Figure 8.6 to Figure 8.9, we present the connection between the concession rate of the agents and their average negotiation results against *Conceder Linear* and *Hardliner*. In all figures, the error bars represent one standard deviation from the mean.

### Observations for ANAC 2011 Agents

If we consider the agents submitted, most of them were indeed adaptive to some degree, in that they take into account the strategy of their opponent. Several of these (such as IAMHaggler2011, Gahboninho, Nice Tit for Tat Agent or ValueModelAgent) make use of machine learning techniques to try and predict the concession or preferences of the opponent. Another important impact of a bidding strategy is how it affects subsequent offers by the negotiating counterpart. For example, Nice Tit for Tat Agent tries to entice the opponent into cooperative behavior by reciprocating the opponent's concessions. Such behavior is a form of second-level adaptivity, in the sense that it not only adapts to the opponent, but also attempts to influence the opponent's behavior.

All ANAC 2011 strategies reside in the left part of the chart, which means they play quite competitively against a conceding strategy. The top left of the chart is populated by the four 'nicer' strategies of ANAC 2011: The Negotiator, Nice Tit for Tat, Gahboninho, and IAMhaggler2011. Note that in addition to the time-dependent tactics, The Negotiator is located in the top of the chart, which indicates it is very

	CR vs Conceder Linear		CR vs Hardliner	
Agent	Mean	Standard Deviation	Mean	Standard Deviation
Agent K2	0.232	0.029	0.435	0.019
BRAMAgent	0.141	0.042	0.642	0.002
Gahboninho	0.219	0.041	0.907	0.032
HardHeaded	0.041	0.027	0.622	0.039
IAMhaggler 2011	0.419	0.058	0.987	0.005
Nice Tit for Tat Agent	0.169	0.033	0.876	0.031
$The\ Negotiator$	0.071	0.011	1.000	0.000
Value Model Agent	0.239	0.013	0.667	0.030
Random Walker	0.848	0.040	0.904	0.030
Hardliner	0.000	0.002	0.000	0.002
Boulware	0.162	0.009	1.000	0.000
Conceder Linear	0.414	0.034	1.000	0.000
Conceder	0.571	0.043	1.000	0.000

Table 8.3: An overview of the concession rate and standard deviation of every ANAC 2011 agent in the experiments against *Conceder Linear* and *Hardliner*.

similar to a Boulware strategy. The other four finalists: HardHeaded, BRAMAgent, ValueModelAgent, and Agent K2 are more competitive. It is interesting to note that HardHeaded, the winner of ANAC 2011, concedes the least against a cooperating strategy. The fact that these strategies did very well in the competition seems to indicate that in order to be successful in such circumstances, an agent should behave competitively, especially against very cooperative strategies.

Now, it is interesting to see that, while the environment encourages flexibility, being adaptive does not necessarily benefit the agents in terms of winning the competition. In particular, it may come as a surprise that HardHeaded, a relatively simple and inflexible strategy, relying heavily on hard-coded parameters, achieved first place in ANAC 2011. There are several reasons for this. First of all, such a strategy relies on the opponent strategies to eventually adapt to its demands. Thus, if there are sufficient adaptive strategies, being competitive is a good strategy to use.

Indeed, it seems reasonable to conjecture that the nicer we play against a conceding opponent (meaning the higher our CR is against a conceding opponent), the less utility we make in the negotiation. To test this hypothesis, we selected *Conceder Linear* as the opponent, and then compared the CR of every agent against the average utility of the agreements being reached. The results are plotted in Figure 8.6. It is readily observable that against this type of opponent, it pays to concede as little as possible. For example, HardHeaded has the lowest CR after Hardliner, which results in a very high score against  $Conceder\ Linear$ . In general, the correlation is very high (coefficient of determination of  $R^2 = 0.86$ ) between the CR and utility

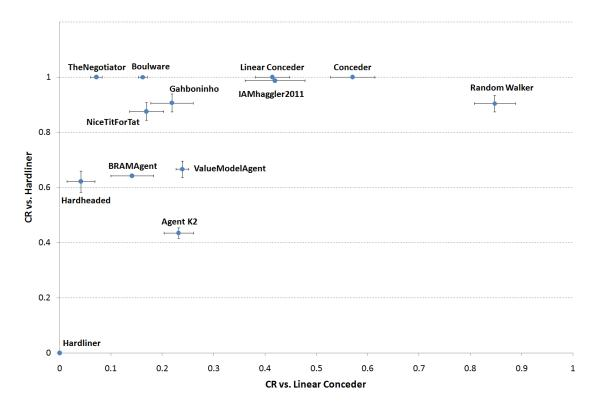


Figure 8.5: A scatter plot of the concession rate and standard deviation of every ANAC 2011 agent in the experiments against *Conceder Linear* and *Hardliner*. The error bars represent one standard deviation from the mean.

obtained against Conceder Linear (see Figure 8.9). This means that CR is a good predictor of how an agent fares against a cooperative agent. As noted, the CR is a measure of the bidding strategy. Therefore, against such a cooperative opponent, the decisive factors in the success of an agent are the circumstances and timing under which the bidding strategy makes its concessions.

In contrast, we cannot make similar statements about how to play against a very competitive agent such as Hardliner. As can be seen in Figures 8.6 and 8.7, there is a positive correlation between the CR and the average utility obtained when playing Hardliner. This means that the nicer an agent plays, the more utility is obtained against Hardliner. This makes sense, as competitive play against Hardliner is sure to result in a break off. However, the correlation is very weak, with a coefficient of determination of  $R^2 = 0.20$ . Therefore in this case the CR is not a good predictor of the negotiation success. Because a break off of the negotiation is more likely against a very competitive opponent, the acceptance conditions of an agent play a much more important role than in the previous case.

Clearly, the only way to receive any utility in a negotiation against *Hardliner* is for an agent to give in fully. But in a tournament setting, an agent should not only take into account its own utility, but it should also make sure not to give away too much utility

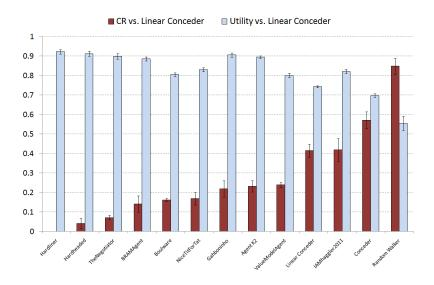


Figure 8.6: Comparing the results versus the concession rate against the Conceder Linear opponent.

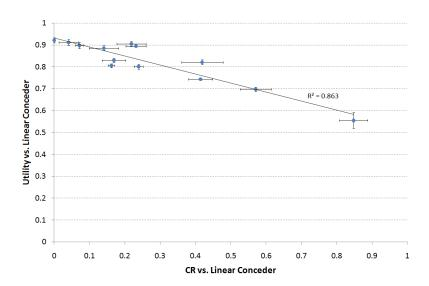


Figure 8.7: The correlation between the concession rate and utility obtained against the *Conceder Linear* opponent of all ANAC 2011 and benchmark agents.

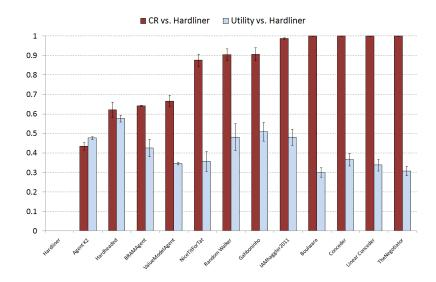


Figure 8.8: Comparing the results versus the concession rate against the *Hardliner* opponent.

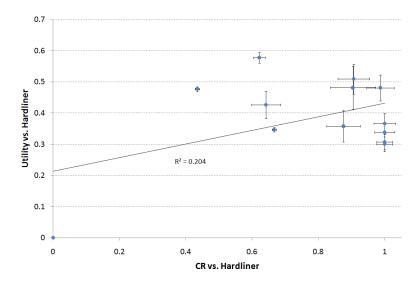


Figure 8.9: The correlation between the concession rate and utility obtained against Hardliner of all ANAC 2011 and benchmark agents.

to the other contestants. Indeed, it is not entirely clear how one should successfully negotiate against the *Hardliner* (or similar strategies such as *HardHeaded*) without getting exploited in terms of tournament score. As a consequence, there exists a tension between the short-term negotiation incentives of a negotiating agent and its goal to get a high overall tournament ranking. Such considerations are related to the composition of the tournament pool [17], which we cover more deeply in Section 11.3.6 of our overall conclusions.

### 8.5 Conclusion and Discussion

Making concessions during a negotiation is vital for getting an agreement. Successful negotiations are only possible when both parties employ an effective conceding strategy. Designing a good strategy of when and how much to concede is challenging, and that is why there are many current negotiation implementations that concede in very different ways.

In this chapter, we characterized negotiation strategies by how they concede throughout the negotiation, and we did so by using a quantitative measure called the concession rate of an agent. We first formally defined the notion of concession rate as a normalized measure of the largest concession that was made during the negotiation. This formalizes the concept of an agent's willingness to concede against different opponents.

We then presented an empirical method to effectively compute the concession rate of agents, and then applied our approach to a selection of well-known agents (including all participants of ANAC 2010 and 2011) in an experimental setting. For the first time, this gives insight into the strategy space of negotiation tactics employed in ANAC. We subsequently used our method to classify the agents into four categories of concession behavior.

In addition to classifying agent strategies, various conclusions can be drawn based on charting the experimental results. Indeed, there is a wide spread in concession rates of current agents, and our classification chart is a useful method to cluster strategy types. The concession rate diagram shows that similar strategies have similar concession characteristics, and makes it easy to understand the agent's main negotiation characteristics at a glance.

Some extreme agents are located in the extreme regions of the chart, while the stronger agents form a cluster in the competitive corner. The results indicate that in order to be successful in an automated negotiation competition, an agent should not concede much, especially not to very cooperative strategies.

In general, the correlation is very high between the concession rate and utility obtained against such a conceding strategy. This means that a low concession rate is a good predictor for high performance against a conceding agent. The same behavior

would be inappropriate against a very competitive agent that does not concede at all during the negotiation. We have also demonstrated that, in general, the nicer an agent plays against this type of opponent, the more utility it obtains. This is because, against such a hard-headed opponent, there is a high chance the negotiation would break down if no concessions are made.

This then leads to a dilemma for the agents to be either a teacher (who tries to entice their opponent to adapt by employing a tough strategy) or a learner (who tries to adapt to maximize its own utility, given the behavior of the opponent), which lies at the heart of many bilateral negotiation problems. If the opponent is flexible and adapting to one's demands, there is little point in conceding. However, if the opponent is being strictly hard-headed (even appearing irrationally so), reaching some agreement is typically preferable to no agreement. The importance of learning strategies that try first to detect the adaptivity of the opponent (such as *Gahboninho*, which proved very robust in ANAC 2011) is an important insight which could be taken up in further research in bilateral negotiations beyond the competition.

# 9

## OPTIMAL NON-ADAPTIVE CONCESSION STRATEGIES

In the previous chapter we presented an empirical method to classify agents into four broad categories of concession behavior, and we formulated guidelines on how agents should bid against each category. This chapter follows an alternative approach by devising *optimal concession strategies* against specific classes of acceptance strategies.

Many time-based concession strategies have already been proposed, but they are typically heuristic in nature, and therefore, it is still unclear what is the right way to concede toward the opponent. We provide a theoretical model in which a bidder makes a series of offers to an acceptor with unknown preferences. We apply sequential decision techniques as we did in Chapter 5, but this time to find analytical solutions that optimize the expected utility of the bidder, given certain strategy sets of the opponent. We then compare our solution to state of the art concession techniques in a negotiation simulation. Our solutions turn out to significantly outperform current approaches in terms of obtained utility. Our results open the way for a new and general concession strategy that can be combined with various existing learning and accepting techniques to yield a fully-fledged negotiation strategy for the alternating offers setting.

This chapter is based on the following publications:  Tim Baarslag, Rafik Hadfi, Koen Hindriks, Takayuki Ito, and Catholijn Jonker. Optimal non-adaptive concession strategies with incomplete information. In <i>Proceedings of The Seventh International Workshop on Agent-based Complex Automated Negotiations (ACAN 2014)</i> , 2014	

### 9.1 Introduction

A key insight of negotiation research is that making concessions is crucial to conducting a successful negotiation. There are important reasons to make concessions during the negotiation [216]: it is often used to elicit cooperation from the other, in the hope that the other will reciprocate in kind. Second, it conveys information to the opponent, both about the negotiator's preferences and about the perceptions of the opponent. But most importantly, it is the time pressure of the negotiation itself (typically in the form a deadline or a perceived maximum number of bidding rounds) that operates as a force on the parties to concede [51]. An approaching deadline puts important pressure on the parties to reduce their aspirations, especially when the time pressure heightens, which is referred to as the "eleventh hour effect".

Given the paramount importance of time in bargaining, it is not surprising that many negotiating agents adjust their level of aspiration based on the time that is left in the negotiation. There is a clear rationale behind the design of such agents, given their aim to maximize the chance of reaching an agreement in a limited amount of time. For example, well-known time dependent tactics (see Section 2.3.3), such as Boulware and Conceder, are characterized by the fact that they consistently concede throughout the negotiation process as a function of time. The same kind of time-based concession curves can also be observed in practice in ANAC (see Appendix B). However, in the TDT's, as well as in some very effective agents, such  $Agent\ K$  (winner of ANAC 2010) and HardHeaded (winner of ANAC 2011), the specific concession curve is selected rather arbitrarily, and is not informed by any other insights; therefore, they make largely unfounded choices on how much to concede at each time interval.

Alternatively, behavior dependent tactics such as Tit for Tat (cf. Section 2.3.3) base their decision to make concessions on the actions of the other negotiating party. However, such *adaptive* approaches do not give us any information on how to concede based on time alone.

Work that presents optimal choices of how much to concede includes game theoretic work (e.g. [217]) and single-shot bargaining, also known as the *ultimatum game* [202]. However, these approaches usually assume a complete information setting, or a game where the deal is struck immediately, which we cannot apply to a typical concession-based negotiation. Furthermore, this type of work typically revolves around equilibrium strategies, which assumes full rationality on the part of both agents. We are more interested in optimal solutions for one negotiating party, playing against various classes of acceptance strategies.

This chapter aims to find out how time pressure alone, in the form of a deadline, should influence the concession behavior of a negotiator against specific opponent classes. To do so, we employ methods from sequential decision theory to devise negotiation strategies that make *optimal* concessions at each negotiation round. Finally, we show that an agent making these optimal concessions performs better

than any other in our experimental setup.

We begin with an example in Section 9.2 that sets the stage for our time-based concession model in Section 9.3. We apply our methods to find optimal concessions against opponents that accept according to acceptance thresholds in Section 9.4 and 9.5. We subsequently compare the optimal bidding strategy with state of the art bidding strategies in a series of tests (Section 9.6). We conclude our chapter with a discussion of the contributions of this chapter, as well as its implications (Section 9.7).

### 9.2 An Example

The following example serves as an illustration of the basic insights that have motivated our approach.

Suppose agent B is negotiating the purchase of a house with a buyer, agent A. As in the rest of this chapter, we will only focus on one of the two parties; in this case B.

B has set the opening price at \$300,000, but is (secretly) willing to go down to \$250,000 if necessary. B has to strike a balance between the probability that A buys the house, and getting as much utility out of the agreement as possible (i.e., not conceding too much). Our main question is: what offers or concessions should B make towards A in order to perform optimally and maximize his own outcome? That is, what is the right way to lower the price of the house depending on the remaining time and the acceptance policy of A?

Let us consider the easiest case where B has only *one* offer to make to A, which A can either accept or reject. If B makes an offer  $x \in [\$250,000;\$300,000]$  to A, then this will yield him the following utility:

$$U(x) = \begin{cases} \frac{x - \$250,000}{\$50,000}, & \text{if } A \text{ decides to accept,} \\ 0, & \text{when } A \text{ rejects the offer.} \end{cases}$$

Now suppose A is prepared to pay up to \$280,000 for the house. Of course, B does not know this, but instead presumes that A's acceptance threshold could be anywhere between \$200,000 and \$300,000 with equal probability. It follows that B believes the chance that A accepts decreases linearly in terms of the price offered. Then, B's strategy is simple: he should set the price to

$$\underset{x}{\operatorname{arg\,max}} U(x) \cdot P(A \text{ accepts } x), \tag{9.1}$$

which is equal to

$$\underset{x}{\arg\max} \left( \frac{x - \$250,000}{\$50,000} \right) \cdot \left( 1 - \frac{x - \$200,000}{\$100,000} \right). \tag{9.2}$$

We can readily compute that the maximum is reached for x = \$275,000, and so with only one offer to make, B should pick this price in order to optimize his utility. Note how B's offer falls exactly in between his reservation price and his opening price. Fortunately for both, the price x is also actually lower than the maximum A was willing to pay, and therefore, she will buy the house.

This simple case serves as a good intuition to proceed to the more general setting we consider below.

## 9.3 Making Non-adaptive Concessions

Our negotiation model builds upon our definitions in Section 2.2.2: two agents A and B exchange offers in turns on a negotiation domain  $\Omega$ . A and B have utility functions  $U_A: \Omega \to [0,1]$  and  $U_B: \Omega \to [0,1]$  and reservation values  $\mathrm{rv}_A, \mathrm{rv}_B \in [0,1]$  respectively. The agents will only propose offers that they deem acceptable, namely bids with higher utility than their reservation value. Likewise, the reservation values acts as the lowest utility they are willing to accept.

The process is illustrated in Figure 9.1. With n rounds remaining, B starts by making an offer  $B_n \in \Omega$ , which A can either respond to with an accept or a counteroffer. If A accepts, the negotiation ends in agreement, and both sides obtain their respective utility. If A rejects the offer, she replies with a counteroffer  $A_n$ , the number of remaining rounds decreases by one, and B can make a second offer,  $B_{n-1}$ . This process continues until B makes his last offer  $B_1$ . If A also turns down this last offer, A and B receive their respective reservation values A and A receive the respective reservation values A and A receive the respective reservation values A and A receive A receive A receive A receive A respective A receive A

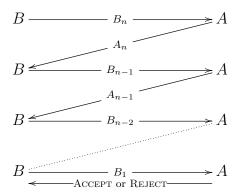


Figure 9.1: Sequential diagram of the negotiation process. B starts the negotiation with bid  $B_n$ , and after every proposal, the other responds with a counteroffer or an ACCEPT.

We are concerned with finding optimal concessions for one of the parties, given certain strategies used by the opponent. As in Chapter 5, we focus on agent B for his Bidding role, and on A for her Accepting role. In particular, we do not focus on what offers A should generate, or what acceptance policy B should employ.

There is an important class of strategies that allows us to make some further simplifications. In line with our aim to find concession curves that depend only on the time remaining, we will assume B's strategy is not adaptive (i.e., B does not change his behavior according to the bids that have been exchanged). This means B can completely ignore A's bids, and we can code them by ACCEPT or REJECT instead. Other examples of such agents include the family of time-dependent tactics, the sit-and-wait agent, and IAMcrazyHaggler (cf. Appendix C). Note that this then effectively defines an one-sided bidding protocol in which B submits n bids to A in a sequential manner, which is equivalent to a repeated ultimatum game with reservation values [233].

The fact that B does not adapt to his opponent puts him in a significantly more difficult epistemic position than in a typical negotiation, since B could normally gather valuable information from A's counter offers. This holds in a very fundamental sense: apart from the incoming offers, B can only distinguish n different possible states, namely the number of rejects that he received. This means that we can already compute the appropriate  $concession\ curve$  before the start of the negotiation; i.e., the bids or utilities that need to be sent out at every round.

Also note that as time moves forward, the indexing of the offers by B runs backward, just as in Chapter 5. This has the advantage that it simplifies the calculations of certain recurrence relations we encounter in this chapter, as the expected utility with j+1 rounds remaining depends on the expected utility in the future (i.e., with j rounds remaining). Secondly, it allows us to define our model without a preset deadline, as we do not need to specify the maximum number of rounds beforehand.

## 9.4 Conceding and Accepting

The aim of this chapter is to find the right concession behavior for B given that he only has n offers to try out. B will only propose offers that he himself deems acceptable, namely bids in the following set:

$$O_B = \{ \omega \in \Omega \mid U_B(\omega) \ge \text{rv}_B \}. \tag{9.3}$$

B can make his bids in many ways. A well-known method using concession curves are the time-dependent tactics such as Boulware and Conceder, as defined in Section 2.3.3. When there are j rounds remaining (out of a total of n rounds), such strategies make a bid with utility closest to

$$P_{\min} + (P_{\max} - P_{\min}) \cdot \left(1 - k - (1 - k) \cdot \left(1 - \frac{j}{n}\right)^{\frac{1}{e}}\right),$$

for certain choices of k, e,  $P_{\min}$  and  $P_{\max}$ , which control the concession rate and the minimum and maximum target utilities. These tactics form the basis of many

successful negotiation strategies [17, 82, 131, 250], in which variants of the above formula are used to decide the appropriate concessions, combined with advanced techniques such as preference modeling and strategy prediction. In this chapter, we will propose a different kind of concession curve that is also able to provide the groundwork for designing an advanced negotiation agent.

B's optimal strategy of course depends on how A chooses to accept or reject. While B makes his offers, A has to solve some kind of stopping problem to decide when the offer is sufficient.

Player A will have to either accept or reject a bid  $\omega \in \Omega$  in every round j. A may update her beliefs in round j based on  $\omega$  and the bidding history of the opponent, which is an element  $h_j$  from the set of offers  $\mathcal{H}_j = \Omega^{n-j}$  made by B. Note that we only need to consider the bids made by B, since the rejects of A are already implicitly represented. For example, for n = 8 and j = 5, the information set of A is a history of rejected offers  $h_5 = (B_6, B_7, B_8) \in \mathcal{H}_5$ , adjoined with the bid  $B_5$  of the current round.

Hence, we can represent A's acceptance strategy in round j as a function

$$\alpha: \mathcal{H}_i \times \Omega \to \{\text{ACCEPT}, \text{REJECT}\}.$$
 (9.4)

We will focus on a specific set of strategies that accept according to acceptance thresholds. That is, A's acceptance strategy in round j is specified by a utility constant  $\alpha_j$  (possibly dependent on rv<sub>A</sub>) such that

$$\alpha(h_j, \omega) = \begin{cases} \text{ACCEPT if } U_A(\omega) \ge \alpha_j, \\ \text{REJECT otherwise.} \end{cases}$$
 (9.5)

We believe acceptance thresholds are a natural set of acceptance strategies to consider, since it is reasonable to assume that if A finds a bid acceptable, then so is any bid with higher utility.

One of the simplest acceptance strategies for A is satisficing: accepting any offer with a utility above her reservation value by setting all  $\alpha_j$  equal to  $rv_A$ . This is done, for example, when a negotiator is more concerned with getting any deal at all than reaching the best possible deal (e.g., [186]). Needless to say, this is a very simple acceptance strategy, as A normally wants to get as much out of the negotiation as possible. In other applications, illustrated in Figure 9.2, A's threshold would be higher at the beginning of the negotiation, and would slowly decrease towards  $rv_A$ . However, as we shall see in the next section, the case of a satisficing acceptor already requires highly effective conceding behavior by B.

A might also employ a more fundamental approach by trying to optimize her own utility, taking into account the number of rounds remaining. Optimal stopping theory provides optimal solutions for A for the case that A has incomplete information about B's offers. We repeat Proposition 5.1 from Chapter 5 p. 96, which expresses the optimal solution against a bidder B with completely unknown utility goals:

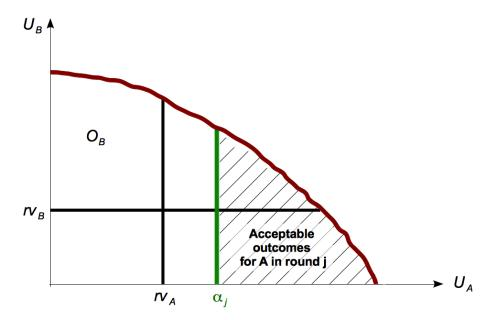


Figure 9.2: A's acceptable offers for round j consist of all bids  $\omega$  with  $U_A(\omega) \ge \text{rv}_A$ , while B's possible offers  $O_B$  consist of all bids  $\omega$  such that  $U_B(\omega) \ge \text{rv}_B$ .

#### Proposition 9.1

When B makes random bids of utility uniformly distributed in [0, 1], and with j offers still to be observed, A's optimal acceptance strategy is to accept an offer of utility x exactly when  $x \geq v_j$ , where  $v_j$  satisfies the following equation:

$$\begin{cases} v_0 = \text{rv}_A, \\ v_j = \frac{1}{2} + \frac{1}{2}v_{j-1}^2. \end{cases}$$
 (9.6)

As it will turn out, this strategy is closely related to the strategy B should follow against satisficing acceptors.

## 9.5 Making Optimal Offers

We will now outline our general method to make optimal offers, which extends our running example from Section 9.2 to a general domain with an arbitrary number of remaining rounds.

Suppose A uses an acceptance strategy based on acceptance thresholds  $(\alpha_0, \alpha_1, \ldots)$ , with  $\alpha_j \geq \operatorname{rv}_A$ ; that is, A accepts an offer  $\omega \in \Omega$  with j remaining rounds exactly when  $U_A(\omega) \geq \alpha_j$ . Suppose we have j+1 rounds to go, and B has to decide the optimal bid  $B_{j+1}$  to make.

The general formula for the expected utility  $U_{j+1}(\omega)$  for B of offering  $\omega \in O_B$  is as follows:

$$U_{j+1}(\omega) = \begin{cases} U_B(\omega), & \text{if } A \text{ accepts,} \\ & \text{the expected utility} \\ & \text{with } j \text{ remaining rounds,} & \text{if } A \text{ rejects.} \end{cases}$$

When there are no more rounds remaining, B will get  $rv_B$ , hence  $U_0(\omega) = rv_B$ . The recursive nature of this equation allows us to employ techniques from sequential decision theory to formulate the optimal way to make concessions.

We will write  $U_{j+1}$  for the highest expected utility B can obtain in round j+1, which is thus given by the following equations:

$$\begin{array}{rcl} U_0 &=& \operatorname{rv}_B, & \operatorname{and} \\ U_{j+1} &=& \displaystyle \max_{\omega \in O_B} U_B(\omega) \cdot P(U_A(\omega) \geq \alpha_{j+1}) \\ &+& U_j \cdot P(U_A(\omega) < \alpha_{j+1}) \\ &=& U_j + \displaystyle \max_{\omega \in O_B} \left( U_B(\omega) - U_j \right) \cdot P(U_A(\omega) \geq \alpha_{j+1}). \end{array}$$

The corresponding optimal bid that B should make is given by the  $\omega$  that maximizes the above equation, and therefore,

$$B_{j+1} = \underset{\omega \in O_B}{\operatorname{arg max}} (U_B(\omega) - U_j) \cdot P(U_A(\omega) \ge \alpha_{j+1}).$$

Solving this equation would be straightforward, if it were not for the fact that B in general does not have full knowledge of a number of aspects in this equation:  $U_A$  is of course unknown to B, and so are the acceptance thresholds  $\alpha_j$ . To make matters worse, the acceptance thresholds generally depend on the reservation value of A, which is also unknown to B.

B will therefore have to make some assumptions about  $U_A$  and her concession thresholds. Assume that B has an estimation of the reservation value of A, which does not change according to A's behavior. As in [158], the estimation is characterized by a probability distribution  $F_j(x)$  for every remaining round j, where  $F_j(x)$  denotes the probability that A's reservation value is no greater than x.

We will now analytically solve the specific case of an opponent with a satisficing accepting strategy. To get concrete examples of concession curves, we will consider the same classical buyer-seller scenario as in Chapter 5 to evaluate our solutions. We study the negotiation scenario of *Split the Pie* [217, 237], where two players have to reach an agreement  $x \in [0, 1]$  on the partition of a pie of size 1. The pie will be partitioned only after the players reach an agreement. In this setting, we instantiate  $\Omega = [0, 1]$  to represent a pie of size 1, with A and B having opposing preferences on them:  $U_B(x) = x$  and  $U_A(x) = 1 - x$ .

We assume that A's acceptance strategy is limited to the class where she accepts any offer that is better than her reservation value; i.e.,  $\forall_j \alpha_j = \text{rv}_A$ , where we assume

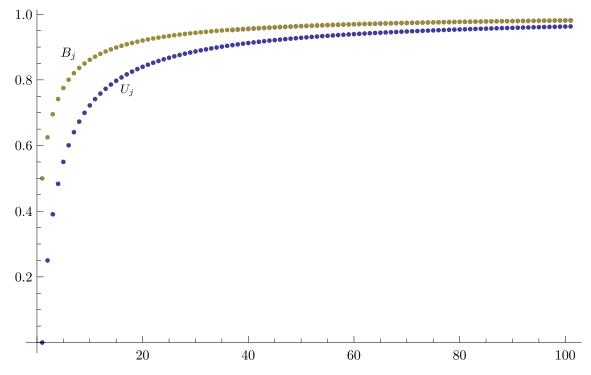


Figure 9.3: Graph of  $B_j$  and  $U_j$  for remaining rounds  $j \in \{0, 100\}$ .

 $rv_A$  is uniformly distributed. The probability that A accepts in round j is now:

$$P(U_A(\omega) \ge \alpha_j) = P(U_A(\omega) \ge \text{rv}_A) = F_j(U_A(\omega)).$$
 (9.7)

The general formula now simplifies to

$$U_{j+1} = U_j + \max_{x \ge \text{rv}_B} (x - U_j) \cdot (1 - x). \tag{9.8}$$

Note that the following holds, even for the general setting:

#### Proposition 9.2

When B has more rounds remaining, B can expect to get more utility out of the negotiation. That is, for every remaining round j, we have  $U_{j+1} \geq U_j$ .

#### Proof.

B can always make the bid  $\omega_{\text{max}} = \arg \max_{\omega} U_B(\omega)$  with j+1 rounds remaining, to get at least as much utility as in the next round.

With the help of Prop. 9.2, we can show the maximum in equation (9.8) is attained for  $x = B_j$ , where  $B_j$  satisfies the following relationship:

$$\begin{cases}
B_1 = \frac{\text{rv}_B + 1}{2}, \\
B_{j+1} = \frac{1 + U_j}{2}.
\end{cases}$$
(9.9)

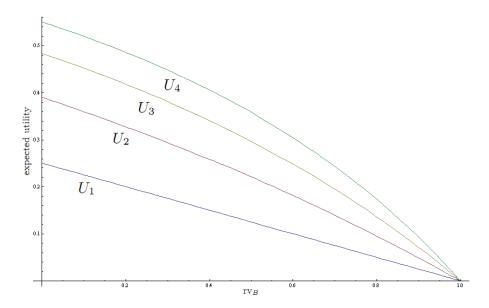


Figure 9.4: Expected utility  $U_j$  for B with  $j \in \{1, 2, 3, 4\}$  rounds to go, depending on B's reservation value  $rv_B$ .

This yields the following recurrence relation for  $U_j$ :

$$\begin{cases}
U_0 = \text{rv}_B, \\
U_{j+1} = \frac{1}{4} (U_j + 1)^2.
\end{cases}$$
(9.10)

With these equations, we can now compute the expected value of the optimal bids B has to make in terms of his own reservation value (see Figure 9.4). For example:

$$U_1 = \frac{1}{4} (1 + \text{rv}_B)^2,$$
  
 $U_2 = \frac{1}{64} (5 + \text{rv}_B (2 + \text{rv}_B))^2,$   
:

The corresponding optimal concessions by B are as follows:

$$B_1 = \frac{1 + \operatorname{rv}_B}{2},$$

$$B_2 = \frac{1}{8} \cdot (5 + \operatorname{rv}_B \cdot (\operatorname{rv}_B + 2)),$$
:

Note that both equations (9.9) and (9.10) are expressed in terms of the value  $U_j$ . We obtain a much more elegant formulation when we express them in terms of  $B_j$ :

#### Proposition 9.3

For all  $j \geq 1$ ,

$$B_{j+1} = \frac{1}{2} + \frac{1}{2}B_j^2,$$

and

$$U_j = B_j^2$$
.

#### Proof.

Both statements follow from rewriting equations (9.9) and (9.10).

This also means that equation (9.10) is related to the logistic map, as was the case in equation (5.4) of Chapter 9: if we substitute  $U_j = 1 - 4x_j$  in equation (9.10) we get the equivalent relation of the logistic map  $x_j = x_{j-1}(1 - x_{j-1})$  at r = 1, so we cannot expect to solve the recurrence relation.

#### Proposition 9.4

For  $rv_B = 0$ , there exists the following connection between  $B_j$ ,  $U_j$ , and the optimal stopping cut-off values  $v_j$  from equation (9.6):

$$B_j = v_j,$$

and

$$U_j = v_j^2.$$

#### Proof.

When  $\text{rv}_B = 0$ , then  $B_1 = \frac{1}{2}$ , and consequently, the  $B_j$  sequence has the same starting value and definition as the optimal stopping sequence  $v_j$ .

Corollary 9.4 shows that optimal bidding against a satisficing acceptor with unknown reservation value is the mirrored version of Proposition 5.1 about optimal accepting against a bidder that makes unknown offers. In both cases, the idea is the same, but with switched roles: both the optimal bidder and the optimal stopper aim to pick the optimal utility threshold that simultaneously maximizes the expected utility of an agreement and the chance of acceptance, given stochastic behavior by the opponent.

We conclude this section with an example that relates our results to the housing example of Section 9.2.

Remaining rounds	Optimal offer	Expected utility
1	\$275,000	0.25
2	\$281,250	0.39
3	\$284,766	0.48
4	\$287,086	0.55
5	\$288,754	0.60
10	\$293,055	0.74
100	\$299,060	0.96

Table 9.1: The optimal offers to make and their expected utility in the housing example, given the remaining amount of bidding rounds.

#### Example

Our assumptions in this section are consistent with our housing example when we scale the pie  $\Omega$  to [\$250,000; \$300,000], and when  $rv_B = 0$  corresponds to the utility of selling the house for \$250,000.

Our results indicate that the seller of the house should act as follows: we see that indeed,  $B_1 = \frac{1}{2}$ , so with one bid remaining, B should make a bid halfway between \$250,000 and \$300,000, as we had calculated before, with an expected utility of  $U_1 = \frac{1}{4}$ .

Also,  $B_2 = \frac{5}{8}$ , which means with two bids remaining, B should offer

$$$250,000 + \frac{5}{8} \cdot $50,000 = $281,250.$$

See Table 9.1 for other entries.

Note that since B does not learn anything about A, B actually overestimates the expected utility, and more so when the number of rounds increases (as can be seen in Table 9.1). This is because B is not able to deduce, from A's rejects, that high utility values for B are simply not attainable.

## 9.6 Experiments

In order to test the efficacy of the optimal bidding technique given by Prop. 9.3, we integrated it into a fully functional negotiating agent. Given j remaining rounds it makes an offer with utility target  $B_j$  as defined by equation (9.9). It does not accept any offers and it does not model the opponent in any way.

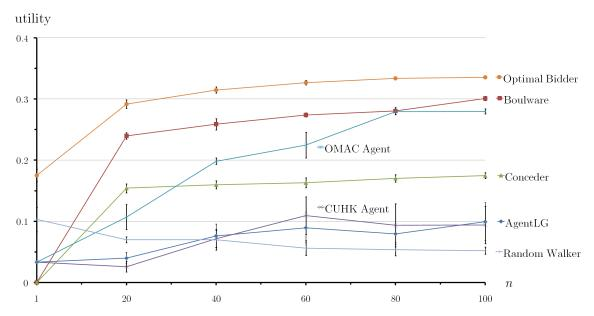


Figure 9.5: The utility obtained by the bidding strategies in our experiments for different values of the total number of rounds n. The vertical bars indicate one standard deviation from the mean.

For the opponents (side A), we selected various well-known negotiation agents available for our setting, including the top three agents of ANAC 2012, namely  $CUHK\ Agent$ , AgentLG, and  $OMAC\ Agent$  (see Appendix E). We also included the time dependent tactics Boulware (with concession factor e=0.2), and  $Conceder\ (e=2)$ , and as a baseline, we included the  $Random\ Walker$  strategy. We then compared the optimal bidder's performance with the same set of strategies on side B. To analyze the performance of different agents, we employed GENIUS (Appendix A).

Note that some of the agents in our setup are originally designed to work with the alternating offers protocol, while we essentially employ a one-sided bidding protocol; however, since our model is a simplified alternating offers protocol, it is easy to adjust the agents to work in our setting: for the opponents, we ignore any bids that are sent out; i.e., when side A accepts, the negotiation ends in agreement, while A's counter-offers count as rejects and are ignored. In effect, this means only A's acceptance mechanisms are used.

For our negotiation scenario we use a discretized version of *Split the Pie*. We set  $rv_B = 0$ , and we selected varying reservation values for  $A: rv_A \in \{0, 0.1, 0.2, \dots, 0.9\}$ . We ran our experiments using varying total number of rounds  $n \in \{1, 20, 40, \dots, 100\}$ , and we repeated every negotiation session 5 times for statistical significance.

The results of our experiment are plotted in Figure 9.5, with the total amount of rounds n varying between 1 and 100. As is evident from the results, the optimal bidder significantly outperforms all agents in all cases (one-tailed t-test, p < 0.01 for every n). The good relative performance of the optimal bidder is even more

pronounced for n=1, and it is easy to see why. Many of the other strategies will persist in aiming for a high utility, even with only few bids to send out. This results in many break-offs, while optimal bidder will settle for a much lower value in the last rounds with more potential agreements. For example, for n=1, optimal bidder sets his utility target halfway between his reservation value and the maximum attainable; i.e.,  $B_1 = \frac{\text{rv}_B + 1}{2}$ . On the other hand, with more bids remaining, optimal bidder acts as an extreme Boulware strategy, trying to get as much out of the negotiation as possible. Indeed, optimal bidder and Boulware tend to act more similar as n increases. CUHK Agent (the winner of ANAC 2012) and AgentLG obtain particularly low scores. The main reason for this is that these strategies are very behavior-dependent and do not take into account the remaining time as much as they need to.

Note that almost all agents obtain higher utilities with more negotiation rounds. This is to be expected, as more time allows for a more fine-grained search of what is acceptable for the opponent. The only exception is *Random Walker*, who only increases the chances to make disadvantageous bids for itself with more available time.

#### 9.7 Conclusion

This chapter presents a theoretical model to calculate optimal concession curves against strategies that decide when to accept using acceptance thresholds. We compute these optimal concessions by employing sequential decision methods, and we show that they significantly outperform state of the art concession strategies, even against a much wider set of acceptance strategies. In specific instances, the optimal concession curve is equal in shape to the curve describing optimal stopping cut-off points. This confirms that optimal stopping theory is a powerful method that has many possible application in negotiation research. It is interesting to note that the concession curve that we found (as shown in Figure 9.3) is not equal any time dependent curve (seen in Figure 2.3 on page 33), but it bears most resemblance to a Boulware-like concession curve. As far as the authors are aware, this is the first time such informed time-based concession strategies have been formulated and tested in practice.

Our results demonstrate that our optimal bidding mechanism is an effective way for a negotiating agent to take into account the passing of time. We believe even more effective concession curves can be computed by studying broader ranges of acceptance strategies than we did in this chapter. Further improvements could be made by introducing a form of learning to the optimal bidder, using the BOA framework. Eventually, we envision a design of an automated negotiator that incorporates our optimal concession curve with regard to time-related concessions, while other types of concessions (e.g., to elicit cooperation or to convey information) are handled separately by other concession modules.

# 10

# PUTTING THE PIECES TOGETHER

In the previous chapters, we performed extensive research into three different aspects of an automated negotiator: bidding (Chapter 8 and 9), learning (Chapter 6 and 7), and accepting (Chapter 4 and 5). We have found novel ways to handle each component, sometimes even in optimal ways for particular circumstances. The natural question then arises: how do the pieces fit together? Or, more specifically: how do the components of a negotiating agent influence its overall performance, and which components are the most important for the end result of an agent?

In this chapter, we provide an answer to this question in a quantitative way. In doing so, we show that the BOA framework not only provides a useful basis for developing and evaluating agent components, but also provides a powerful agent design tool. Furthermore, we demonstrate that combining effective key components from different agents improves an agent's overall performance. This validates the analytical approach of the BOA framework towards optimizing the individual components of a negotiating agent.

By combining agent components in varying ways, we are able to demonstrate the contribution of each component to the overall negotiation result, and thus determine the key contributing components. Moreover, we study the interaction between components and present detailed interaction effects. We find that the bidding strategy in particular is of critical importance to the negotiator's success and far exceeds the importance of opponent preference modeling techniques. Our results contribute to the shaping of a research agenda for negotiating agent design by providing guidelines on how agent developers can spend their time most effectively.

This chapter is based on the following publications:
Tim Baarslag, Alexander Dirkzwager, Koen Hindriks, and Catholijn Jonker. The significance of bidding, accepting and opponent modeling in automated negotiation. In 21st European Conference on Artificial Intelligence, 2014
106

#### 10.1 Introduction

Throughout this thesis, we performed extensive research into three different aspects of an automated negotiator. One key components is the *bidding strategy*; focusing on what kind of offers the negotiation strategy should choose, and in particular, what kind of concessions should be made (see Chapter 8 and 9). We also put emphasis on *learning* techniques to model various opponent attributes, such as the (partial) preference profile or the opponent's next move (Chapter 6 and 7). Finally, there is the question of when to *accept*; i.e., under which circumstances an offer by the opponent should be agreed to (Chapter 4 and 5).

In the preceding chapters, we found effective components for each of these aspects by focusing on one particular component. However, the interactions and relative importance of the individual components have not been studied in detail before. Some components may have a stronger impact on the performance than others, and there could be strong interdependencies between the components (e.g., a very competitive strategy hampering a learning technique by not exploring enough options). Thus, the main question of this chapter is: How do the components of a negotiating agent influence its overall performance, and which components are the most important?

Answering this question requires us to bring together so-far unconnected research on various elements of negotiating agent design, and to research whether combining effective key components from different agents improves an agent's overall performance. In this chapter, we show that the BOA framework not only provides a useful basis for developing and evaluating agent components, but also provides a powerful tool for designing full negotiating agents. We validate the analytical approach of the BOA framework by demonstrating that combining effective key components from different agents also improves an agent's overall performance.

We investigate the importance and relations between three key components of the BOA framework: the bidding strategy, the opponent model and the acceptance strategy. The question then becomes: what is more important for a negotiation strategy to do well: to bid, to learn about the opponent, or to accept? Or, more formally, how do each of the three components contribute to the effectiveness of a negotiation agent, and what are the interaction effects between them? We make these questions precise by formulating them in quantifiable terms of predictability of variance, and we determine the contribution of each component using the statistical measure of effect size. Once the individual contribution of each key component is established, we focus on the effects of combining components.

This process will give us a better understanding of how we can improve negotiation agents, as well as provide guidelines for the design of negotiating agents. Our findings indicate that the bidding strategy is by far the most important component, while the significance of learning about the opponent's preferences is rather small in comparison. Given the current focus on opponent learning techniques in automated negotiation

research, we argue that more effort needs to be made to formulate effective bidding strategies.

We start by outlining our method to quantify importance of agent components in Section 10.2, with the notion of effect size. Section 10.3 presents our experiments, in which we combine a large set of agent components, followed by Section 10.4, which studies the contribution and interaction effects of each component. Finally, Section 10.5 presents our conclusions and recommendations for a research agenda on agent design.

# 10.2 Measuring the Contribution of Strategy Components

To determine the importance of a particular agent component in relation to another, and to measure the interactions between them, we use the notion of effect size. The effect size is a statistical measure to quantify the interactions between various controlled variables and measures their effect on the dependent variable, which in our case is the average outcome utility of the agent. In this way, the effect size expresses how significant or important a variable is [59]. This goes beyond the question of whether a specific variable is significant or important, which can be answered with standard statistical significance testing. We use the relative proportion of variation, known as the  $\eta^2$  measure.

The  $\eta^2$  measure examines the variance explained by every component to determine its importance. When the contribution of a component is small (a low  $\eta^2$  value), there is little variation and the difference between the different components is small. This makes the choice of which component to use less important. On the other hand, if the contribution of a component is large (a high  $\eta^2$  value), then the choice of a component is sure to have a big impact.

The  $\eta^2$  measure rates the variance that a variable introduces using the *Sum of Squares*. The *Total Sum of Squares* ( $SS_{Total}$ ) expresses the total dispersion of all data points; i.e., the total variance found within the data, which can be calculated from the differences between the data points  $x_i$  and the total mean  $\bar{x}$  as follows:

$$SS_{Total} = \sum_{i=1}^{n} (x_i - \bar{x})^2.$$
 (10.1)

The Sum of Squares Between Groups  $(SS_b)$  determines the variance between the different groups and is calculated as follows:

$$SS_b = \sum_{j=1}^{|G|} n_j (\bar{x}_j - \bar{x})^2, \tag{10.2}$$

where the  $\bar{x}_j$  represents the group mean, |G| represents the number of groups and  $n_j$  is the number of data points in group j.

To calculate the  $\eta^2$  value for each variable i, we use equation (10.3), where  $SS_{b^i}$  is the sum of squares between groups for variable i:

$$\eta_i^2 = \frac{SS_{b^i}}{SS_{Total}} \tag{10.3}$$

A benefit of using this measure is that it allows for easy comparison between the different  $\eta^2$  values on an interval scale, because the  $\eta^2$  values are scaled according to the total variation  $(SS_{Total})$ . This is not the case with other effect size measures (e.g. partial  $\eta^2$ ), which only allows for an ordinal scale comparison [208]. Another advantage of using  $\eta^2$  is that it can be expressed in the form of percentages, making it more intuitive to understand. For example, if a certain controlled variable v has a  $\eta^2$  value of 0.35, it means that 35% of the variation in the dependent variable can be accounted for (or explained by) v.

## 10.3 Experiments

To analyze the relative importance and interactions of each strategy component, we require a wide array of tactics and techniques for every component. To explore the space of BOA components, we need a representative selection for every component from the BOA framework repository, ranging from baseline techniques to state of the art techniques. For every component, we aimed to select many variants, given that they were designed for a negotiation setting consistent with ours, with publicly available code, and consistent with the BOA framework (i.e., generic enough so that we could freely interchange them with arbitrary other components). To ensure as much variety as possible, we included components not only from this thesis, but also components designed by various researchers.

We employ the same negotiation setting of a bilateral negotiations with the alternating-offers protocol as in our definitions in Chapter 2. To make the extensive experiments feasible, we used a discrete time line as in Chapter 7, with a specified number of rounds N=3000. Both agents receive utility 0 if they do not succeed in reaching an agreement before the deadline.

Our range of components are shown in Table 10.2. We selected 11 different bidding strategies in total. We selected state of the art bidding strategies from the top three strategies of the ANAC 2011 and 2012 competitions (see Appendix D and E),

and as baseline bidding tactics, we included the time-dependent tactics Boulware (with concession rate e = 0.2), Conceder Linear (e = 1), Conceder (e = 2), and behavior-dependent strategies such as Nice Tit for Tat, Absolute Tit for Tat and Relative Tit for Tat (all defined in Section 2.3.3).

All bidding strategies were combined with six different opponent models. We selected five state of the art opponent models from ANAC that we could freely combine with arbitrary bidding strategies. To ensure a fair representation of opponent models, we selected from two main categories as defined in Chapter 6; *Bayesian models*, which use Bayesian learning techniques to create and update a model of the opponent's preference profile [270] and *Frequency models*, which keep track of how often certain items are requested by the opponent. As a baseline, we chose *No Model*, which selects bids for the opponent at random.

For the state of the art acceptance conditions, we selected a number of sophisticated strategies from top ANAC agents. We also included the most advanced version of the optimal stopping acceptance policy from Chapter 5 (Optimal Stopping GPR), which predicts the opponent's strategy using a Gaussian process regression technique to determine the probability that a better bid will be offered in the future. Lastly, we added the best performing acceptance strategies from Chapter 4, namely  $\mathbf{AC}_{\text{combi}}(T, \text{MAX}^W)$  and  $\mathbf{AC}_{\text{combi}}(T, \text{AVG}^W)$ , with T=0.95. We selected a number of simple baseline acceptance policies as defined in Chapter 4, such as:  $\mathbf{AC}_{\text{const}}(c)$  ( $c \in \{0.6, 0.7, 0.8, 0.9\}$ ), which accepts exactly when the utility of the opponent's offer is higher than a constant threshold c;  $\mathbf{AC}_{\text{gap}}(g)$ , which accepts when the utility gap between the parties is smaller than a gap size  $g \in \{0.1, 0.2\}$ ; and  $\mathbf{AC}_{\text{next}}(\alpha, \beta)$  ( $\alpha \in \{1.0, 1.1, 1.2\}, \beta \in \{0, 0.1, 0.2\}$ ), which accepts when  $\alpha \cdot u' + \beta \geq u$ , where u is the utility of the bid that is ready to be sent out and u' is the utility of the opponent's offer.

For our opponent pool, we selected a representative set of 7 agents, ranging from baseline strategies (Boulware and Conceder Linear) to some of the top performing agents from the ANAC competitions (the top 2 agents from ANAC 2011: HardHeaded and Gahboninho [17], and number 1 and 3 from ANAC 2012: CUHKAgent [103] and The Negotiator Reloaded). Note that we did not run all agents against each other, but elected a representative opponent set instead. A full tournament with all negotiation agents would be unfeasible, since much smaller tournaments (such as ANAC) already take weeks to complete.

The negotiation scenarios were chosen on the basis of the following characteristics: domain size (number of possible bids), bid distribution (average distance of all bids to the nearest Pareto-optimal bid), and the opposition of the domain (the distance from the Kalai-Smorodinsky point to complete satisfaction). We picked 5 negotiation scenarios used in ANAC such that every characteristic varies between high, medium and low. The scenario information is summarized in Table 10.1 (we refer to Table C.3 and D.3 for more details).

Scenario name	Size		Bid distrib.		Opposition	
Car	15625	(med.)	0.136	(low)	0.095	(low)
Grocery	1600	(med.)	0.492	(high)	0.191	(med.)
Itex vs. Cypress	180	(low)	0.222	(med.)	0.431	(high)
Laptop	27	(low)	0.295	(med.)	0.178	(med.)
Travel	188160	(high)	0.416	(high)	0.230	(med.)

Table 10.1: Characteristics of the negotiation scenarios.

We created a large number of negotiation agents by combining all BOA components into full negotiation agents; i.e., we created a pool of 11 bidding strategies × 6 opponent models × 24 acceptance conditions, which amounts to 1584 negotiation agents in total. We let all of them play against the 7 opponents in each scenario listed in Table 10.1, keeping track of their obtained utility in every negotiation session. To run our tournament we used the BOA framework as implemented in Genius (Appendix A). Since not all the negotiation strategies are deterministic, the tournament setup was run 5 times in order to reduce the amount of variance in the data, resulting in 277200 negotiation sessions in total.

## 10.4 Component Contribution

To determine the contribution of each BOA component, we calculated the  $\eta^2$  of the three components, using as input the utilities of all component combinations averaged over all the runs, domains and opponents. The calculated  $\eta^2$  values are presented in Table 10.3 and visualized in Figure 10.1.

From the calculated contributions, we can observe that the bidding strategy is by far the most important component, accounting for 58% of the variation in the negotiation strategy's performance, which is significantly higher (one-tailed t-test, p < 0.01) than the other components. Recall that the bidding strategy controls the concession speed of the agent, thereby managing the rate with which it moves towards the opponent according to its own utility. This is expected to have a huge impact on the final outcome, as it determines the subset of the outcome space an agreement can possibly be made in. We can also observe that the variance of the bidding strategy contribution is rather high, especially with respect to the opponent pool; this is explored further in Section 10.4.1.

Note that our method allows us to express the effectiveness of a specific choice for any given strategy component. For example, we can fix the bidding strategy to *CUHK Agent*, and calculate its average obtained utility when combined with all

<sup>&</sup>lt;sup>1</sup>Note that this set also includes already existing agents such as *HardHeaded* and *The Negotiator Reloaded*, since their components occur in all three groups.

Bidding, Opponent Modeling, and Accepting Components					
Bidding Strategy	Acceptance Conditions				
AgentLG	$\mathbf{AC}_{\mathrm{combi}}(T, \mathrm{AVG}^W)$				
CUHK Agent [103]	$\mathbf{AC}_{\mathrm{combi}}(T, \mathrm{MAX}^W)$				
HardHeaded [17]	$\mathbf{AC}_{\mathrm{const}}(c)$				
IAMhaggler2012	$\mathbf{AC}_{\mathrm{gap}}(g)$				
The Negotiator Reloaded [66]	$\mathbf{AC}^{\mathrm{st}}_{\mathrm{next}}(lpha,eta)$				
Absolute Tit For Tat [75]	Agent $K2$ [17]				
Nice Tit For Tat [29]	AgentLG				
Relative Tit For Tat [75]	AgentMR [180]				
Time-dependent tactics [75]	BRAMAgent2 [17]				
	HardHeaded [250]				
Opponent Model	IAMhaggler 2012				
Agent Smith (Frequency) [249]	Nice Tit For Tat [29]				
HardHeaded (Frequency [250]	$OMAC\ Agent\ [52]$				
IAMhaggler (Bayesian) [261]	Optimal Stopping GPR				
NASH Agent (Frequency)	The Negotiator [67]				
The Negotiator Reloaded (Bayesian) [66]	The Negotiator Reloaded [66]				
No Model					

Table 10.2: All negotiation strategy components used in experimental setup.

		Standard Deviation		
Component	$\eta^{2}$	Runs	Domains	Opponents
Bidding Strategy (BS)	0.582	0.003	0.118	0.163
Opponent Model (OM)	0.035	0.002	0.020	0.037
Acceptance Conditions (AC)	0.118	0.003	0.121	0.071
BS * AC	0.114	0.003	0.023	0.082
OM * AC	0.014	0.001	0.011	0.016
BS * OM	0.085	0.004	0.040	0.040
BS * OM * AC	0.051	0.002	0.037	0.051

Table 10.3: The  $\eta^2$  measure for every component and the standard deviation of  $\eta^2$  over the different runs, domains and opponents.

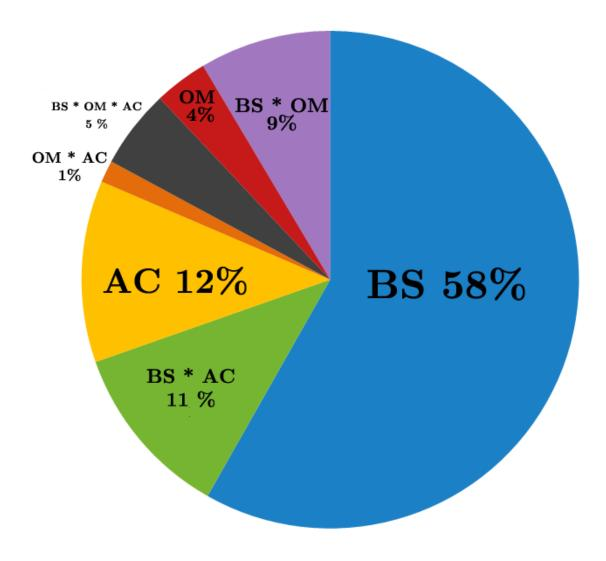


Figure 10.1: Visual representation of the contribution of components

opponent models and acceptance conditions and then compare this with the average utility of another choice of the bidding strategy, for example *Conceder*. In fact, the difference in this case is particularly large, because using this method, *CUHK Agent* (bidding strategy of the winner of ANAC 2012) obtains the highest score of 0.79, while *Conceder* (a baseline bidding strategy) has the lowest score of 0.63. Such a utility difference means the difference between place 1 and place 8 in ANAC 2012 (see Table E.2), which gives a good indication of how important the bidding strategy is.

The second most important component is the acceptance condition, with a contribution of 12%, which is significantly higher than the opponent model (one-tailed t-test, p < 0.01). Also in this case, the baseline acceptance conditions (e.g.,  $\mathbf{AC}_{\text{const}}(c)$  and  $\mathbf{AC}_{\text{next}}(\alpha, \beta)$ ) obtain the lowest scores (0.65), while optimal stopping from Chapter 5 scores highest by far (0.75). The contribution of the acceptance condition still comes

	$\eta^2$ against opponents			
Component	e = 0.02	e = 1	e=2	e=5
BS	0.770	0.675	0.600	0.419
$\mathbf{OM}$	0.010	0.014	0.007	0.004
$\mathbf{AC}$	0.053	0.163	0.234	0.446
BS * AC	0.077	0.076	0.083	0.073
OM * AC	0.005	0.002	0.003	0.002
BS * OM	0.063	0.059	0.056	0.035
BS * OM * AC	0.022	0.013	0.018	0.020

Table 10.4:  $\eta^2$  playing against time dependent opponents

out low because these are only the extreme scores, and most acceptance condition scores are clustered around the group average (0.71).

Finally, the opponent model makes a surprisingly small contribution to the performance of a negotiation strategy, accounting for only 4% of the explained variance. There is only a small difference between using No Model (0.69) and any of the state of the art models (0.72). This is still a significant difference and could make the difference between place 1 and place 5 in ANAC 2012. However, there is almost no difference between the learning methods themselves, which indicates that once an agent employs a reasonable opponent model, there is not much more to gain after that.

### 10.4.1 The Influence of the Opponent

Table 10.3 also presents the standard deviation of  $\eta^2$  over the runs, domains and opponents for each of the components. This gives an indication of how much an additional run, domain or opponent would affect the average contribution of each component. Adding more runs will have little effect on the components' contribution, but the same cannot be said for the domains and opponents, which both have high standard deviations, especially for the bidding strategy and acceptance condition, which indicates that these components highly interact with the domain and opponent.

As we can see from Table 10.3, the opponent is the most important source of variance when considering component contribution. We take a closer look at this phenomenon by focusing on the subset of opponents that employ time-dependent tactics, comparing the  $\eta^2$  values when negotiating against each of them. The advantage of focusing on the time-dependent opponents is that they are from the same family of tactics, so that only one factor is altered between the different opponents, namely the rate at which they concede. To get a more complete picture, we add two more time-dependent tactics to our opponent pool, namely Extreme Boulware (e = 0.02) and Extreme

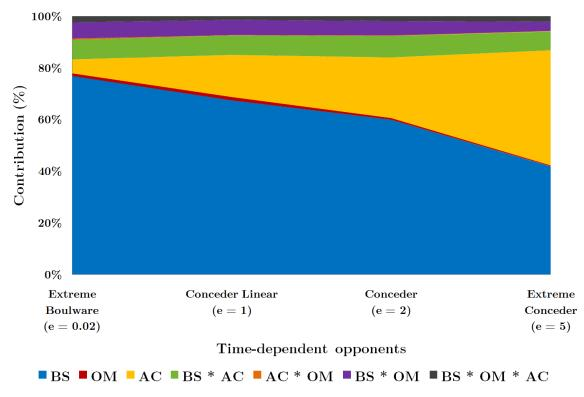


Figure 10.2: The  $\eta^2$  values of all components against different time-dependent opponents.

#### Conceder (e = 5).

The  $\eta^2$  values are listed in Table 10.4 and presented in Figure 10.2. They show a clear trend for the contribution of the strategy components. As the value of e increases (raising the cooperativeness of the opponent) the contribution of the bidding strategy decreases dramatically, from 77% to 42%. Through closer inspection of the negotiation dynamics between the agents, we are able to explain this trend.

When the opponent concedes very little, it is up to the bidding strategy of the agent to yield to the opponent to avoid the consequences of no agreement. This places a lot of importance on the bidding strategy, because the speed at which the agent concedes dictates the agreement that will be reached, hence its large  $\eta^2$  value. In these situations, the importance of having an effective opponent model is at its peak, since it is both more challenging to achieve an acceptable outcome and it is harder to learn the opponent's preferences. Also, when an opponent makes very small concessions, the offers differ very little in utility. This makes the role of the acceptance condition less important, because the moment the agreement is reached is not as significant.

On the other hand, when the opponent is very cooperative, the choice between accepting and waiting for more concessions can make a big difference in the achieved outcome. Therefore, the acceptance condition of the agent and the bidding strategy of the opponent will primarily dictate the meeting point between the two agents. This is why, as the opponent concedes more, the contribution of the acceptance condition increases from 5% to 47% at the cost of the bidding strategy.

#### 10.4.2 Interaction Effects

Agent components do not perform their function in isolation. First of all, they interact with each other: for example, a learning method may be far less effective when the bidding strategy does not select enough 'exploratory offers' to learn more about the opponent's preferences. There are also interaction effects with the environment, such as the negotiation domain (e.g., learning about the opponent may be harder in big contract spaces), and the opponent (e.g., a good acceptance strategy is more important when the opponent is likely to make attractive offers).

The presence of these interactions requires a more thorough analysis, because the impact of one component can depend on the level of another. We denote interaction effects as  $C_1 * C_2$ , where  $C_i$  represents a component. The term interaction effect is used to quantify the effects of the interactions between the components. To determine the  $\eta^2$  for an interaction we need to calculate the  $SS_{b^{C_1*C_2}}$  as follows:

$$SS_{bC_{1}*C_{2}} = \sum_{i=1}^{|C_{1}|} \sum_{j=1}^{|C_{2}|} (x_{ij} - \bar{x}_{i} - \bar{x}_{j} + \bar{x})^{2}$$
(10.4)

This is then divided by  $SS_{Total}$  to determine the  $\eta^2$  value for the interaction. The component interaction effects are listed at the bottom of Table 10.3. We will cover two types of interaction effects: the interactions between the components, and the interactions between the negotiation agent and its opponent.

There are two important interactions that deserve some attention. One is between the bidding strategy and the acceptance conditions (BS\*AC), which is the highest interaction effect of 11%. The bidding strategy and acceptance condition can be viewed as two simultaneous processes that can each result in a potential agreement. One process consists of offering bids that are appealing to the opponent in the hope that it will be accepted (bidding strategy), the other consists of receiving offers from the opponent and deciding whether these should be accepted or not (acceptance condition). These two components complement each other, as a good acceptance condition can compensate for a bad performing bidding strategy by accepting bids from the opponent, while a good bidding strategy can compensate for a bad acceptance condition by offering enticing counter bids.

Another important interaction is between the bidding strategy and the opponent model (BS \* OM), which, with 9%, is the second highest interaction effect. The opponent model directly influences the bidding strategy by aiding it in offering bids that are appealing to the opponent, thereby improving the chances of an agreement.

Conversely, the effectiveness of an opponent model depends on how it is employed. Should the bidding strategy not use the opponent model to its full potential, then its effectiveness will be diminished. For example, the bidding strategy from BRAM Agent presents the opponent model with only a small selection of bids, combining only the ten most recent offers of the opponent, which reduces the effectiveness of the opponent model.

Interaction also exists between the acceptance conditions and the opponent model (AC \* OM); however, this contribution is rather small (1%). This is because the purpose of the opponent model is to model the opponent's attributes, while the acceptance condition typically acts according to the agent's own utility.

There are also three way interactions involving all three strategy components (BS \* OM \* AC), which account for 5% of the variance (calculated analogously to equation (10.4)). For example, there are agents that not only use the opponent model to determine the best bid to offer to the opponent, but also use to determine their target utility. More sophisticated acceptance conditions make use of this target utility and are thus also affected by the opponent model, causing a three way interaction.

#### 10.4.3 Combining the Best Components

Given the interaction effects between the different components, it is not immediately clear whether combining the best components together result in the most effective negotiation strategies. Note that we combined  $11 \times 6 \times 24$  components, resulting in large number (1584) of agents. We could simply test whether the highest scoring agent out of the 1584 is indeed composed of the the best B, O, and A component, but we elected to take a more general approach. We first categorize the components in groups, and then test whether the top components together can assemble the top agents resulting from all group combinations.

We used the Jenks Natural Break Algorithm [121] for the classification of the individual components. Jenks Natural Break Algorithm is a data classification method designed to separate values into different groups. The algorithm attempts to find a series of natural break or separation values, which helps cluster the data in a natural way instead of an arbitrary classificatory scheme (e.g. dividing the space into equal intervals). The algorithm searches for the best break values such that it minimizes the variance within the groups and maximizes the variance between the groups.

We used the *Jenks Natural Break Algorithm* to divide each BOA component listed in Table 10.2 into three different performance groups (*High*, *Medium*, and *Low*), based on their average utility score. In order to determine whether combining better performing components would result in effective negotiation strategies, we combined these groups into 27 agent sets, of which we then tested the average utility (see Table 10.5).

Compon				
BS	OM	$\overline{\mathbf{AC}}$	Avg. Util.	Std Dev
High	High	High	0.790	0.001
High	Medium	High	0.761	0.003
High	Low	High	0.761	0.003
High	High	Medium	0.751	0.001
High	Medium	Medium	0.739	0.001
Medium	High	High	0.739	0.001
High	Low	Medium	0.737	0.001
Medium	Medium	High	0.726	0.003
High	High	Low	0.726	0.001
Medium	High	Medium	0.713	0.001
High	Medium	Low	0.713	0.002
High	Low	Low	0.708	0.003
Medium	Medium	Medium	0.706	0.003
Medium	High	Low	0.684	0.001
Medium	Low	High	0.678	0.001
Low	Medium	High	0.678	0.002
Medium	Low	Medium	0.669	0.001
Low	Medium	Medium	0.669	0.001
Low	High	High	0.669	0.001
Medium	Medium	Low	0.666	0.002
Low	High	Medium	0.656	0.001
Low	Low	Medium	0.639	0.002
Low	Medium	Low	0.631	0.002
Low	High	Low	0.628	0.002
Low	Low	High	0.625	0.002
Medium	Low	Low	0.609	0.001
Low	Low	Low	0.608	0.001

Table 10.5: Rankings of 27 agent sets that were created by combining all BOA components that were each categorized to have *High*, *Medium* or *Low* individual performance.

Our results show that the agent set that employed the best performing components in isolation (i.e., the agents that were comprised of components that were all in the High category) have the highest average utility, performing significantly (one-tailed t-test, p < 0.01) better than all other agent groups. This means that indeed, the top components together produce the top agents. This shows that independently optimizing the individual components of the BOA framework is a feasible approach for developing negotiating agents. The agent group that used the worst performing components (Low, Low, Low) has the lowest average utility. The agent group (Medium, Medium, Medium) is found somewhere in the middle of the rankings, as expected.

#### 10.5 Conclusion

This chapter investigates the performance effects of combining different instantiations of key components of existing negotiating agents, namely the bidding strategy, the opponent model, and the acceptance conditions. For this purpose, we analyzed the key components of a large set of both baseline and state of the art agents. We analyzed each component independently as well as in combination with the other components, using the measure  $\eta^2$  to quantify their effect.

We found that combining the best agent components indeed results in the strongest agents. This shows that the three-component view of the BOA architecture not only provides a useful tool for developing negotiating agents, but this also validates the analytical approach of optimizing its individual components. By varying the key components of automated negotiators, we are able to demonstrate the contribution of each component to the negotiation result, and thus analyze the significance of each. Moreover, we are able to study the interaction effects between them. With respect to the impact of each BOA component, we found that the bidding strategy is by far the most important to consider, followed by the acceptance conditions and finally followed by the opponent model.

The low importance of the opponent model is surprising, as the importance of opponent models has been shown on many occasions. We argue that in our setting, existing learning techniques already do quite well, and consistent with what we found earlier in Chapter 7, no significant effect is to be expected by further improving on currently existing preference learning techniques. This is in contrast to the bidding strategy and acceptance conditions, which have a substantial influence on the agent's performance. To put it another way: our results indicate that the majority of the implementation effort of an agent designer should be focused on the bidding and accepting strategy.

This brings us to the goal of shaping the research agenda on negotiating agent design. Based on our results we recommend that research into bidding strategy and acceptance conditions should stay on the agenda. The state-of-the-art in opponent

preference modeling is already so good, that we recommend to focus the attention on the research into automated learning of the bidding strategy and acceptance conditions of the opponent. We will have more to say on this in our overall conclusions in the next chapter.

# 11

# Conclusion

This chapter gives an overview of the contributions of this thesis and revisits and answers the research questions posed in Chapter 1. We outline what we learned through our contributions, we reflect on the impact and limitations of our work, and we describe where we believe research effort should be directed in the following years.

#### 11.1 Contributions

The aim of this thesis project was to research effective ways for an automated negotiating strategy to bid, to learn, and to accept. We presented a method to design and evaluate a component-based automated negotiator, and we introduced new and improved ways for the agent to effectively bid, learn, and to accept.

The contributions to the research into negotiation strategies as presented in this thesis are the following:

# 1. Introducing a component-based negotiation architecture to explore the negotiation strategy space. (Chapter 3)

We introduced a component-based negotiation architecture that distinguishes the bidding strategy, opponent modeling techniques, and acceptance strategies (BOA) in negotiation agents. The BOA framework can be applied in multiple ways to systematically explore the space of automated negotiation strategies. We showed that existing negotiation strategies can be re-fitted into our architecture, and we demonstrated that we can significantly improve the performance of negotiating agents by recombining their components;

# 2. Developing evaluation and benchmarking methods for negotiation agents. (Appendix A and B)

We organized four annual negotiation competitions (ANAC) that had more than 60 international participants in total. The competitions were successful events that have enriched the research field on practical automated negotiation. ANAC provides a platform for objectively evaluating generic negotiation agents and makes a wide variety of benchmark negotiation strategies and scenarios available to the research community. ANAC started out as an exploratory search method for generic negotiating agents, but since then, it has matured into a platform that has helped push forward the state-of-the-art in the development and evaluation of automated negotiators.

As our underpinning platform for both ANAC and the BOA framework, we established a negotiation simulation environment (GENIUS) that has proved itself as a valuable and versatile research and analysis tool for the design of generic automated negotiators and for improving their performance. More than one hundred negotiation scenarios are currently available in GENIUS, and the repository of strategies contains more than 40 automated negotiation strategies, including all ANAC 2010–2013 agents. The BOA architecture and all agent components are also included in GENIUS, together with all performance and accuracy measures used in this thesis. The design and evaluation methods of GENIUS have set an accepted standard for the experimental design of automated negotiation, and GENIUS is now used by over 20 research institutes all over the world;

#### 3. Formulating optimal acceptance policies. (Chapter 4 and 5)

We determined *optimal* acceptance policies for particular opponent classes using optimal stopping techniques. We classified and compared existing acceptance strategies, and we showed our techniques perform better than the state-of-the-art, demonstrating that the optimal stopping mechanism is a valuable element of a negotiating agent's strategy that works in theory as well as in practice;

# 4. Identifying the most effective and accurate learning methods. (Chapter 6 and 7)

We found out which opponent modeling techniques perform best, why they perform best, and how to best *predict* the performance of opponent models. To do so, we introduced a procedure to evaluate the performance and accuracy of state-of-the-art opponent modeling techniques in negotiation. We determined the best performing opponent modeling techniques and analyzed how the negotiation setting affects the opponent model's effectiveness. We identified the correspondence between accuracy and performance of opponent models, and we found the best methods to predict good performance. We found three measures that are significantly best: difference in Pareto frontier surface, Pearson correlation, and ranking distance.

# 5. Formulating optimal bidding strategies and categorizing concession behavior. (Chapter 8 and 9)

We computed optimal non-adaptive bidding strategies against particular acceptance strategies by employing sequential decision methods. The results show the remarkable fact that the optimal acceptance strategies we found earlier can also be used to make optimal offers.

Moreover, in order to gain insight into the strategy space of bidding techniques, we presented an empirical method to characterize negotiation strategies by their bidding strategy. We used our method to classify agents into four categories of concession behavior (i.e., *Inverter*, *Conceder*, *Competitor*, or *Matcher*), and we formulated guidelines on how agents should bid in order to be successful. The results indicate that in order to be effective, an agent should have a *competitive* negotiation stance;

# 6. Quantifying the importance and interactions of the components of a negotiating agent. (Chapter 10)

We found that combining the best agent components indeed improves an agent's overall performance. This validates the analytical approach of the BOA framework towards optimizing the individual components of a negotiating agent. We established that the bidding strategy is by far the most important component for the overall performance of an agent, followed by the acceptance strategy, and finally the opponent modeling component. We also showed how the relative importance of the components depends on the opponent, the characteristics of the negotiation setting and the interaction effect between the components;

#### 7. Validating the BOA architecture and demonstrating its success.

In this thesis, the BOA architecture has shown its value in its different applications and was validated in many different ways:

- (a) We won first place in the ANAC 2013 competition with an agent (*The Fawkes*) that used the BOA architecture to combine the most effective components. ANAC 2013 had 19 participating negotiation strategies, which were implemented by international experts. (Appendix F)
- (b) We showed that the BOA framework can be used to design generic, component based negotiation agents by implementing it in Genius. The BOA framework now functions as a general software framework and is available as a development tool for agent designers, including participants of ANAC. The BOA framework is also used in education in at least four different international institutes. (Chapter 3 and Appendix A)
- (c) We demonstrated that existing agents can be re-fitted (i.e., decoupled) into the BOA architecture while retaining exactly the same functionality and with practically the same performance. The BOA framework contains over 90 components from existing agents, which can all be mixed and matched with each other. This shows that the BOA framework is a feasible tool that it is able to incorporate existing agent designs while providing the agent designer with more evaluation and implementation flexibility. (Chapter 3)
- (d) The BOA framework is an indispensable tool in almost every chapter of this thesis, allowing us to individually optimize the bidding, opponent modeling, and acceptance components of a negotiation agent. (Chapter 4 through 9)
- (e) We showed that indeed, the BOA components can be successfully optimized independently. That is, the BOA components that were best individually, were found to combine into the best agents. (Chapter 10)
- (f) The BOA framework allowed us to explore the negotiation space and find out which components of a negotiation agent are most important for the overall performance of an agent. (Chapter 10)

## 11.2 Answers to our Research Questions

All taken together, our contributions outlined in Section 11.1 answer the research questions that we originally started with in Section 1.4.

In our set of *Research Questions I*, we asked how to design a component-based automated negotiation framework, that:

- (I.1) supports new agent designs and provides insight into the effectiveness of negotiation strategies;
- (I.2) facilitates evaluating and combining various negotiation strategy components;
- (I.3) enables us to decompose existing, state of the art agent designs into distinct components.

Question I.1 is amply addressed by Contribution 1: by supporting the design of new agents, GENIUS and the BOA framework have been shown to provide insight into the effectiveness of negotiation strategies, not only throughout this thesis, but also in the ANAC competition.

Through our work on the BOA framework (Contribution 2) and by implementing it together with Genius, we developed an environment that addresses Question I.2. The user interface and detailed logging functionality of the BOA framework (including all performance and accuracy measures that we defined in Section 2.4.3 and 2.4.4 and all measures we applied in Contribution 4) make it easy to evaluate every negotiation component individually. The BOA framework enables us to create thousands of negotiation strategies by combining all negotiation components of the BOA repository.

We decoupled well-known agents from literature, and additionally, by organizing the ANAC competitions ( $Contribution\ 1$ ), we were able to supplement our repository with more than 60 state of the art negotiation strategies. We decomposed more than 27 of them, resulting in over 90 negotiation components in total ( $Contribution\ 7c$ ). This shows how we can decompose existing, state of the art agent designs into the BOA framework, which addresses  $Question\ I.3$ .

In our set of *Research Questions II* on analyzing the negotiating strategy components, we posed the following questions:

- (II.1) What measures can we use to compare and predict the performance of the individual components?
- (II.2) Can we pinpoint classes of opponents against which we can find effective components? Can we formulate optimal solutions for any of the components?
- (II.3) How does the performance of the components influence the negotiator's performance as a whole, and which components are most important?

With Contributions 3–6, we measured the performance of the individual components by employing our component-based BOA architecture (Contribution 2), keeping one component fixed, while we varied the others in a negotiation tournaments similar to ANAC (Contribution 1). We followed this approach in particular when we quantified the importance of every component (Contribution 6). For the bidding strategies and acceptance strategies, we mainly used the average utility as our performance measure, but for the opponent modeling components, we identified an array of performance measures (and additionally, accuracy measures) and formulated ways to predict their performance (Contribution 4). This answers Question II.1.

Question II.2 is addressed in a number of contributions throughout this thesis. For the acceptance strategies, we determined a set of effective acceptance strategies for a heterogeneous set of opponents (i.e., the top 3 of ANAC 2010), and we identified optimal acceptance strategies against both unpredictable and time-dependent agents (both described in *Contribution 3*). For the opponent modeling component, we managed to identify the most effective learning methods in *Contribution 4*. Finally, our work on classifying bidding strategies and computing optimal bidding curves (*Contribution 5*) gives us specific guidelines on what kind of bidding behavior to display given the negotiation behavior of the opponent.

Lastly, Contribution 6 addresses Question II.3: by combining the components of a large set of negotiating agents, we established how each of the components contributes to the performance of a negotiator, how they interact with each other, and which component is most important to consider when designing an agent.

### 11.3 Outlook and Challenges

We conclude this thesis with a general outlook on the topics we have covered, and we present the research challenges that we consider relevant for future work.

#### 11.3.1 The BOA Architecture

The BOA framework has been instrumental in almost every chapter of this thesis, allowing us to individually optimize the bidding, opponent modeling, and acceptance components of a negotiation agent. We showed that these components can be successfully optimized independently to explore the negotiation space.

The BOA architecture has already been widely applied since it was first released. Since its implementation in 2011, the BOA architecture has been used in the ANAC competitions that followed. In ANAC 2012, the BOA agent *The Negotiator Reloaded* reached the finals and finished overall third and received the reward for best performing agent in non-discounted domains. In ANAC 2013, two agents that used the BOA architecture reached the finals, of which *The Fawkes* agent won the 2013 competition.

The BOA architecture has also found its way into the classroom. At academic institutes such as *Bar-Ilan University*, *Ben-Gurion University of the Negev*, *Maastricht University*, and *Delft University of Technology*, GENIUS and the BOA architecture have been integrated into artificial intelligence courses, where part of the syllabus covers automated negotiation and the creation of negotiation strategies.<sup>1</sup>

<sup>&</sup>lt;sup>1</sup>All educational material for the BOA architecture can be freely downloaded from ii.tudelft. nl/genius

There are many ways in which the BOA architecture could be extended. One possible improvement is to add additional components to the architecture, by expanding the opponent modeling techniques to a larger class of learning components, such as strategy prediction, or opponent profiling. Comparing learning techniques for these types of opponent attributes would require more learning techniques to be developed and a new generic negotiation architecture to compare them. Also, BOA agents are currently equipped with a single component during the entire negotiation session. It would be interesting to run multiple BOA components in parallel, and use recommendation systems (or a meta-component) to select the best component at any given time. We discuss the components of the BOA architecture in more detail in the sections below.

#### 11.3.2 Bidding

In this thesis, we classified agents according to their concession behavior, and we formulated guidelines on how agents should bid in order to be successful. Our work in Chapter 8 and 9 makes a number of contributions, but formulating a general and effective bidding strategy for all circumstances is still an important open question in automated negotiation. The importance of finding such a strategy is confirmed by our results in Chapter 10, which show that more than half of the utility obtained by a negotiating agent is determined by its bidding strategy.

A major challenge in defining a generally effective bidding strategy is that there is no universally agreed upon method to define its effectiveness in isolation. In other words, even when we would know exactly when to accept and when we have perfect knowledge about the opponent's preferences, it is still difficult to decide what offers to propose. We do not have an established way to measure what a good strategy is, other than to empirically evaluate what works best against a set of opponents. This is in sharp contrast to the opponent modeling component, for which we can employ the accuracy measures from Chapter 7 to quantify their effectiveness. The urgency of the problem is underlined by the fact that even after four incarnations of ANAC, some of the participants (e.g., *HardHeaded*, winner of ANAC 2011) still use concession strategies that were devised in 1998 [75].

Other important concerns when designing the bidding strategy are multi-level reasoning and exploitability. In order to select the right offer to make, the agent needs to simultaneously answer a variety of questions that not only concern itself, but also the mental state of the opponent; for example: what does the opponent want? What will the opponent learn from the proposed offer? How will the opponent change its mental state, and how will this affect the bids that will be received in the future? Such issues become even more important in a tournament setting, where it is sometimes advisable to sacrifice some utility to the detriment of the other competitors. This makes the bidding strategy the most complex component of the three we distinguish in this thesis. To make progress in this area, we require a better understanding of all the factors involved in making bids. In particular, we need to understand the interactions between the agent's preferences, the opponent's preferences, the time remaining in the negotiation, the opponent's strategy, and the overall performance measure to optimize (such as tournament score).

As a first step towards understanding these relationships we propose to study *final* offers. Making a final offer in a negotiation (i.e., announcing to 'take it or leave it') is a well-known real-life negotiation tactic that is primarily used as a means to put pressure on the opponent to accept. It also occurs naturally (and more implicitly) in the negotiations in which there is some kind of deadline. Any offer that is made right before the deadline can be considered a final offer, as there may not be enough time to generate a counter-offer. In that case, the opponent is forced to choose between accepting the offer or breaking off the negotiation. This is similar to the ultimatum game, only with a prior bargaining history known to both players.

We believe final offers could act as a useful device to answer some questions about the bidding strategy that would be too difficult to answer in the more general setting, such as: what is the optimal final offer to make at any given point in time, and what is the expected utility? How does it depend on the beliefs about the opponent? In what circumstances would it appropriate to make a final offer?

If we set the total number of rounds to 1, then some of the results we obtained in Chapter 9 translate over to the setting of final offers. We provide a sample result that shows how we might select a final offer given the discount factor and beliefs about the opponent.

#### Sample result

Let the negotiation setting be the *Split the Pie* game with discounted utilities (with discount factor  $\delta$ ), and with the possibility of making final offers. Agent A and B have reservation values  $\operatorname{rv}_A, \operatorname{rv}_B \in [0,1]$  respectively. Suppose B believes A's reservation value is distributed uniformly. B contemplates a final offer x (i.e., it would offer y = 1 - x to A, and take x for himself). The expected utility for B of making a final offer x is:

$$U(x) = x \cdot P(y \ge rv_A) + rv_B \cdot P(y < rv_A)$$
  
=  $x(y + rv_B)$ ,

which is optimal when

$$x_{\text{opt}} = \frac{\text{rv}_B + 1}{2}$$
 and  $y_{\text{opt}} = \frac{1 - \text{rv}_B}{2}$ ,

with value  $U(x_{\text{opt}}) = x_{\text{opt}}^2$ .

Note how this sample result is consistent with our results of Proposition 9.3 for j = 1 on page 180.

As a corollary, when  $\delta < x_{\text{opt}}^2$ , this gives an equilibrium strategy: B makes the offer of  $x_{\text{opt}}$  (and announces the offer as final), and A accepts when  $y_{\text{opt}} > \text{rv}_A$ .

### 11.3.3 Opponent Modeling

When it comes to preference learning techniques, it seems the biggest goals have been accomplished within the scope of this thesis. Simple learning techniques are already surprisingly effective, even on large domains. We have good measures to predict the effectiveness of opponent models, and the best techniques are already at 90% of their upper limit. We also know how the negotiation setting influences the performance and accuracy. In terms of performance, there is not much to gain from better preference learning techniques, given their rather minimal performance increases. This is confirmed by our results in Chapter 10, which show that opponent modeling is the least important aspect in the design of an effective agent. Some of the most successful ANAC agents go as far as to not even explicitly model the utility space of the opponent. Although  $Agent\ K$  (winner of ANAC 2010) and HardHeaded (winner of ANAC 2011) still use learning to determine the appropriate concession level, they do not explicitly model the opponent's utility space.

A possible explanation for the low importance of opponent modeling is the fact that the number of offers that can be exchanged between the ANAC agents easily reaches tens of thousands, allowing for exhaustive exploration of all but the largest utility spaces. Such a large number of offers clearly makes it easier for software agents to explore the utility space, yet one could argue whether this is entirely realistic. Even though software agents are able to compute many more offers than humans, in practice there may be other constraints, such as network delays, that would limit the number of offers bargaining agents could exchange. Thus, introducing stochastic break-offs or a minimum time delay between offers may be an issue to consider in our negotiation model.

Some other potential interesting research lines include the following:

1. We need a clearer understanding of how time influences the learning of the opponent's preferences. As we discussed in Chapter 7, many agents take a rather adhoc approach towards the passing of time, causing them to actually become less accurate over time. The main cause of this phenomenon is that the bids presented later on in the negotiation are incorrectly handled. The most often used learning techniques treat every received bid the same way, independent of the time it is received [103, 102, 112]. To solve this, we need to understand the relationship between the opponent's bidding strategy and the opponent's preferences and how we can learn them in tandem.

- 2. Many of the learning techniques presented in this thesis require hundreds of bids of input before converging to a reasonable estimate. New methods are required that can learn from a smaller sample of bids if we wish to apply them in other domains, such as human-computer negotiations, continuous domains, and non-linear preferences.<sup>2</sup> For this, we need a better understanding of how different modeling assumptions (as we explored in Chapter 6) affect the faithfulness of the model, and what it means for the assumptions to be robust with respect to a given set of potential opponents.
- 3. When learning the opponent's preference profile, a learning technique usually makes assumptions about the structure of the negotiation scenario (e.g., [60, 76, 270]). Negotiation strategies can exploit the internal structure of the issues of the negotiation domain in order to improve their proficiency. For example, a learning technique can benefit from the information that a certain issue is predictable. Informally, an issue is predictable when the global properties of its evaluation function is known. To illustrate, consider the discrete issue Amount of funding from the Zimbabwe–England domain (cf. Section C.2). Its values are: no agreement, \$10 billion, \$50 billion, or \$100 billion. Even without any additional information, we can be confident that the utility of each party is either increasing or decreasing in the amount of funding. A price issue like this is typically predictable, but other issues, such as color, are more difficult learn about. Learning to label issues as either predictable or unpredictable could dramatically improve the efficiency of learning algorithms.

### 11.3.4 Accepting

We have come a long way in formulating effective acceptance strategies for negotiating agents. If we have a good idea of how many offers we can still expect (possibly using an estimation of the number of rounds remaining) and of the range of bids we can expect at every time step (using a strategy prediction mechanism), we can make the optimal choice of when to accept. The optimal choice is only as good as the estimations, but we have rather good estimators at our disposal, and the optimal stopping rules are robust to estimation errors in practice.

The most important limitation of our optimal stopping model presented in Chapter 5 is that the effect of rejecting the opponent's offer is not included in the model. If the opponent's offer is not accepted, the opponent's behavior is affected by the counter offer, thus making the bidding strategy an important aspect to consider, as our results in Chapter 10 on their interaction effects also makes clear.

Second, our model already incorporates the concept of negotiation costs, but we assumed them to be zero throughout; it would be interesting to see the effects of costs

<sup>&</sup>lt;sup>2</sup>Finding new learning techniques for the non-linear case is especially relevant for ANAC 2014; see Section 11.3.5

on optimal acceptance behavior. Similarly, we need new optimal stopping rules for negotiation scenarios that have discounted payoffs. Both extensions will incentivize agents to employ more permissive acceptance conditions.

On the other hand, adding reservation values to the agent's preferences would make an agent less inclined to accept. In many cases, it is irrational to withdraw from a negotiation (i.e., by sending a message ending the negotiation), as it leaves the agent with nothing. Combining reservation values with discounted scenarios, as is done in ANAC 2012, cause both contract utility and outside options to devaluate with the passing of time. In such a setting, novel acceptance conditions are required that give more consideration to the negotiation timeline. For example, it can be advantageous for an agent to end the negotiation prematurely and receive its reservation value, rather than continuing an exchange of offers while the contract diminishes in value. This adds an additional dimension to the acceptance dilemma, as prolonging the negotiation does not necessarily increase the agent's chances of a good outcome and can induce agents to fall back on their reservation value by ending the negotiation prematurely. This 'outside option' gives rise to a new variety of optimal acceptance strategies that have to make the optimal choice between continuing, accepting, or walking away.

### 11.3.5 The Automated Negotiating Agents Competition

Based on the popularity and the lessons we learned from the competition, we believe that many of our aims regarding ANAC have been accomplished. Recall that we set out for this competition in order to steer the research in the area of bilateral multi-issue negotiation and to enable negotiating agents to be evaluated in realistic environments with a wide variety of opponents and scenarios. The competition has achieved just that. Since ANAC is designed in such a way that the opponents, as well as the scenarios in which negotiation occurs are unknown in advance, competition participants are compelled to design generic negotiation agents that perform effectively in a variety of circumstances.

Many teams have participated in the four international competitions so far, and we hope that many more will participate in the future. The four incarnations of ANAC have already yielded more than 60 new strategies and scenarios, which provide a comprehensive and freely available repository against which negotiation agents can be benchmarked. This, in turn, allows the negotiation research community to push forward the state-of-the-art in the development and evaluation of automated negotiators and comparison to other automated negotiators.

Since 2010, we have extended Genius with all ANAC resources and with the new functionality described in Appendix B (e.g., negotiation strategies, protocols, scenarios, discount factors, and reservation values), the BOA architecture and agent components from Chapter 3, the acceptance strategies from Chapter 4 and 5, and

the performance and accuracy measures described in Chapter 6 and Chapter 7.

However, as with many competitions, ANAC is continually evolving to address new challenges and issues. Given the lessons learned from running ANAC, we intend to eventually introduce several tracks to the competition to model different aspects of the automated negotiation problem, similar to the tracks of the *Trading Agents Competition* (TAC) [97, 138, 187, 238, 257]. We see these parallel competition tracks as naturally supporting the different strands of ongoing research in the automated negotiation community.

For ANAC 2014, we intend to introduce non-linear utility functions into the competition. Non-linear utility functions are generally more complex representations of preferences, with many interdependent issues. In such contexts, finding the ideal contract becomes a difficult, nonlinear optimization problem. Selecting bids corresponding to a target utility is difficult already, let alone constructing a model of the opponent utility [139]. With much recent interest in this area [118, 170, 220, 228, 272] we expect the non-linear scenarios and negotiation strategies to be a worthwhile addition to our repository.

Finally, we believe our work on ANAC has influence outside the framework of the competition. For example, the relative success of a meta-learning strategy such as Gahboninho (see Section D.1) shows how second-level adaptivity can pay off, where first-level adaptivity (such as Nice Tit for Tat Agent, see Section D.1) does not. Where Nice Tit for Tat Agent simply adapts to the opponent's behavior, Gahboninho has a meta-learning strategy which first tries to establish the learning behavior of the negotiation opponent, and then uses this to exploit its opponent. For example, if the opponent is adapting to the strategy of the agent, then Gahboninho will be less flexible. If, on the other hand, the opponent does not seem to adapt, Gahboninho will be more flexible. In other words, the strategy tries to establish whether its opponent is a teacher or learner, and adapts accordingly (note that this teacher/learner dilemma has been observed in other game-theoretic learning competitions, such as the Lemonade Game [178, 242]). Such an approach has been shown to be successful in the ANAC competition, but also provides useful insights for practical negotiations in general, and is likely to be useful in future research on automated negotiation. In fact, the study of learning and concession behavior of agents in bilateral negotiations provides a natural framework to explore such issues.

## 11.3.6 Robustness of Negotiation Strategies

The most commonly adopted criterion for evaluating a negotiation strategy is the average utility payoff it can obtain under different negotiation scenarios against other negotiation strategies, as we discussed in Section 2.4.3. We used a similar method in many of the experiments in this thesis, ranking the agents using their average performance in a tournament setup. Note that the goal of achieving the highest score

in such a tournament is somewhat different to that of reaching the highest score in an individual negotiation.

An alternative criterion to further encourage the development of flexible negotiators would be the total number of games won, instead of the average utility obtained in these games. However, such a criterion would encourage agents to simply beat their opponent, rather than maximize their own utility. This means that agents would be encouraged to get more utility than their opponent at all cost, even if this means reducing their own utility (e.g. by delaying the agreement in the case of a discounted scenario). Such spiteful behavior has also been found in auction bidding [40, 251] and is realistic in some cases, but obviously encouraging such strategies should not be our goal.

Apart from individual performance, a tournament setting also demands that agents take into account their relative performance; i.e., that they are *robust* in the sense of not yielding too much to the other contestants. However, an agent can only control the outcomes of the negotiations it is involved in; it has no control over the negotiations between other agents. Thus, maximizing the utility of each negotiation an agent participates in can be seen as a good approximation that an agent can take in order to maximize its tournament score.

Another parameter that can potentially affect the diversity in outcomes is the specific composition of the opponent pool. We may be interested to know how the winning strategy would change if the tournament size were chosen differently, and especially, if the mix of opponent strategies were different. Moreover, it is natural to ask whether the agents participating in a tournament have an incentive to switch to a different strategy in order to improve their score.

To this end, one can explore the influence of the tournament pool by considering different mixes of opponent strategies. We have performed additional work on this in [17], in which we used the technique of *empirical game theory* as a method for analyzing the results gathered from ANAC. The technique was first developed by [255] to provide insights into the strategies used in the Trading Agent Competition (TAC) and has been shown to be a useful tool in addressing questions about robustness of trading strategies in [258] and [53]. Similar techniques have also been used to analyze continuous double auctions [254]. EGT analysis uses the assumption that the strategy used by each player is selected from a fixed set of strategies and searches for pure Nash equilibria in a tournament setup.

Specifically, using the payoffs achieved by each agent in a given profile, deviation analysis considers the best single-agent deviation available to an agent in that profile (see Figure 11.1). A deviation is defined as the incentive of one agent to change its strategy, assuming that all other agents maintain their current strategies. An agent has such an incentive to switch to another strategy if this switch will bring an improvement in its own utility. This approach can be used in order to search for tournaments in which agents have no incentive to deviate (i.e. switch) to a different

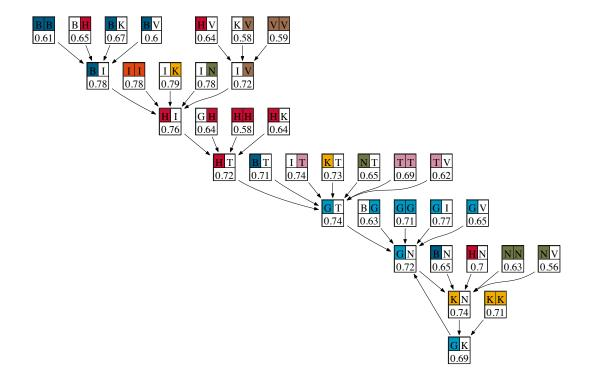


Figure 11.1: Illustration of deviation analysis for one-to-one negotiations in ANAC 2011. Arrows indicate statistically significant reasons for one of the players to switch strategies. At each node, the highest scoring agent is marked by a colored background. Each ANAC 2011 agent is represented by a different letter (B = BRAMAgent, H = Hardheaded, and so on).

strategy. Such tournaments are considered to be empirical equilibria. In some games, there may be a subset of profiles, such as the cycle of three shown in Figure 11.1, each of which are not an equilibrium by themselves, but for which there exists a path of best deviations which connect them, and there is no best deviation which leads to a profile outside of the subset. Such a subset is referred to as a best reply cycle [266]. Since an agent never knows which opponent it faces in practice, strategies which are part of an equilibrium, and have a large basin of attraction (i.e., where sequences of deviations often lead to that strategy), are more robust than strategies that are not in equilibrium.

### 11.3.7 Negotiation Setting

Throughout this thesis, we have emphasized the need for a universally adopted experimental design of negotiation, given how sensitive agent performance is to the particular setup of experiments. The overall scores achieved in one specific tournament, by themselves, do not reveal much about the applicability of the

negotiation strategies in different settings. For example, the ANAC 2011 results show that, in both the *Energy* and *Nice or Die* scenarios, agents obtain lower utility on average, compared to the other scenarios. Moreover, the performance of the agents in these scenarios are more diverse, with some agents having much higher utilities than others. In other scenarios, these utilities are much closer. The reason is that, even though the scenarios are quite distinct (with the *Energy* being the largest and *Nice or Die* being the smallest) both of these scenarios have strong opposition (i.e., are relatively competitive), whereas in the other scenarios it is possible to achieve close to the maximum score for both agents. Due to the diversity, the performance in these scenarios has a greater impact on the overall utility, and therefore the strategies which do well in these scenarios have a definite advantage over the other strategies. This underlines the importance of maintaining a variety of scenarios with different characteristics to properly evaluate the performance of an agent.

A possible limitation of negotiating agents is that they often rely on fixed, predetermined parameters in their strategies, such as the time elapsed before the agent becomes more concessive, or the utility an agent should concede to at a given time. Such fixed parameters are used both by less successful agents, such as ValueModelAgent, BRAMAgent and The Negotiator, but also by the ANAC 2011 winner HardHeaded. Strategies that try to be more generic, and avoid relying too much on hand-tuned parameters include IAMhaggler2011, Gahboninho and Nice Tit for Tat Agent, but we are still a long way from designing agents that are flexible towards considerable changes in the negotiation setting.

We intend to generalize results of this thesis to settings that deal not only with bilateral, but also with concurrent, one-to-many, and many-to-many negotiations. In this type of negotiation, the concession strategy in each thread may be considerably influenced by the offers made and received in the parallel threads. Such issues have already been explored by the negotiation community, e.g. [143, 185, 246, 259, 262], but there is no universally accepted benchmark to compare such agents. Yet another direction of further work could be around mediated negotiation scenarios, in which two (or more) negotiating agents incrementally reveal their preferences to a mediator agent that has the task of suggesting a mutually agreeable outcome. Such approaches could be combined with a future track of the ANAC competition that is somewhat similar to the TAC Market Design competition and Power TAC (see Section 2.4.2). Negotiation strategies from previous ANAC competitions could be provided as part of the platform, while participants would be asked to design an agent for this market, or a policy for the mediating agents. A further track could consider a repeated series of negotiations in which the agents can learn based on previous interactions with the opponents.

Another important direction is the design of agents that perform well not only against other automated strategies, but also against human opponents [93, 161, 162, 246]. Social interaction, emotions and culture are some of the issues that need to be considered when designing such an agent; issues that were not tackled when designing

agents in this thesis. Specifically, different approaches are required, since negotiations with humans need to be much shorter, in terms of the number of offers that can be exchanged in a short timespan.

The results in this thesis are based on discrete domains, where each issue takes a value from a finite set<sup>3</sup>, yet the BOA framework and the GENIUS platform are able to handle continuous issues as well. For future work, we would like to include domains with a combination of continuous and discrete issues. Having continuous issues would generalize the agents even further and benefit application domains where continuous issues occur naturally (such as the allocation of continuous resources, like money or time).

Another important extension is to consider agent utility functions with interdependencies between the issues being negotiated, such as those considered in [10, 13, 90, 174, 210]. So far, all the agent utility functions considered in this thesis are additive. However, this may be a limitation since in many real-life scenarios, the utility functions of different agents exhibit complex interdependencies between issues. We have extended the capabilities of Genius to incorporate non-linear utility functions for ANAC 2014 (see Section 11.3.5).

Another recent development worth noting is the Negowiki project [172, 173], which aims to unify current approaches in negotiation research by creating a collection of standardized negotiation scenarios. Their framework is integrated in the Negowiki website, where researchers can share and download their scenarios and results. As in Genius, analysis of the results is provided, so that researchers can compute a set of metrics over the results of the negotiation. This can work seamlessly in combination with Genius: a developer can upload the outcomes of an experiment and the Negowiki provides the tools to upload the results to a central repository for others to share. All scenarios offered by Negowiki are also available for download in Genius format, and non-linear scenarios from Negowiki are used for ANAC 2014.

### 11.3.8 Application to Human Negotiations

An important application of our research would be to introduce it into domains in which one or more of the negotiating parties is human. It would be interesting to evaluate the performance of the various negotiating agents presented in this thesis when they play against, or when they support, human negotiators. There are recent extensions of Genius that already enable efficient negotiations with human negotiators, using a chat-based interface [274]. The analytical toolbox of Genius can be used to discover patterns of negotiation behavior to compare the automated negotiation strategies with human negotiators. Another option is to use Genius as

<sup>&</sup>lt;sup>3</sup>With the exception of Chapter 5 and 9, which formulate optimal bidding and accepting rules for both discrete and continuous cases.

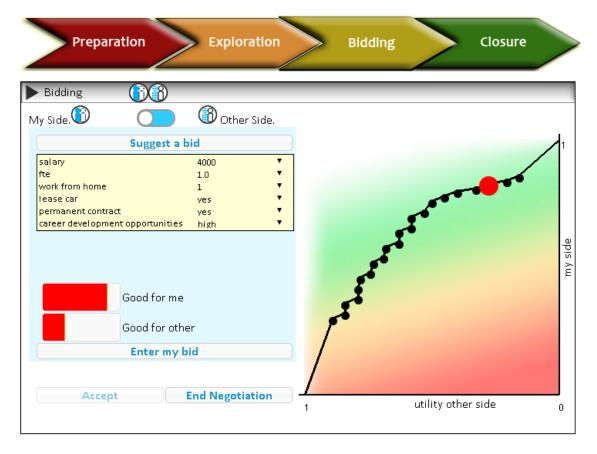


Figure 11.2: The bidding phase of the *Pocket Negotiator* in which a job applicant is assisted in a job negotiation. Depicted is a suggested bid by the *Pocket Negotiator* (shown in red), which is a good offer for the job applicant, but not for the prospective employer. The black outcomes constitute the Pareto frontier, and the green area in the outcome space indicates the locations of win-win outcomes.

a training environment to teach people negotiation concepts, such as exploration of outcome spaces, analysis of opponent's offers, trade-offs between issues, etc.

A first step in applying our research to a real-life setting is the *Pocket Negotiator* [126], of which we have recently released a prototype (Figure 11.2). The *Pocket Negotiator* is a negotiation support system (NSS) that assists the user in the negotiation process. It can be used to support the user in negotiation with other people and to train human negotiators by means of negotiations against automated agents.

An NSS can help overcome many of the difficulties involved in human negotiations. Humans are usually better at understanding the negotiation context and emotional fluctuations, and have the necessary background knowledge to interpret the negotiation domain. Computers, on the other hand, are capable of storing extensive domain specific knowledge, they can exhaustively search through the entire bid space, and they are not troubled by emotions. Therefore, automated negotiators can work side-by-side humans, where each can benefit from their unique strengths.

It is not easy to create an effective NSS, as the system should be able to be deployed in any negotiation situation, against a beforehand unknown other party. Research into the *Pocket Negotiator* involves many different subprojects and its research challenges include: creating a shared preference model of negotiation [252], considering human values in the design process [197], providing preference elicitation and explanation [196, 195], providing runtime bidding advice [247], and developing affective computing technologies and increasing user awareness of emotions and conflict handling styles [41].

The *Pocket Negotiator* distinguishes four phases of negotiation (seen at the top of Figure 11.2): preparation, joint exploration, bidding, and closure. The results of this thesis are predominantly used for negotiation support during the bidding phase. To assist the user, the *Pocket Negotiator* can be provided with any of the versatile, automated strategies that were presented in this thesis. When the user requests the *Pocket Negotiator* to suggest a bid, GENIUS is activated, and a negotiation strategy of the designer's choice is consulted for advice.

Our work on the BOA framework is a natural next step in improving the bidding support of the *Pocket Negotiator*. We envision an interface where users can choose the appropriate bidding, learning, and accepting technique to assist them, based on their knowledge of the negotiation domain and the other party.

# Summary – What to Bid and When to Stop

Negotiation is an important activity in human society, and is studied by various disciplines, ranging from economics and game theory, to electronic commerce, social psychology, and artificial intelligence. Traditionally, negotiation is a necessary, but also time-consuming and expensive activity. Therefore, in the last decades there has been a large interest in the *automation* of negotiation, for example in the setting of e-commerce. This interest is fueled by the promise of automated agents eventually being able to negotiate on behalf of human negotiators.

Every year, automated negotiation agents are improving in various ways, and there is now a large body of negotiation strategies available, all with their unique strengths and weaknesses. For example, some agents are able to predict the opponent's preferences very well, while others focus more on having a sophisticated bidding strategy. The problem however, is that there is little incremental improvement in agent design, as the agents are tested in varying negotiation settings, using a diverse set of performance measures. This makes it very difficult to meaningfully compare the agents, let alone their underlying techniques. As a result, we lack a reliable way to pinpoint the most effective components in a negotiating agent.

There are two major advantages of distinguishing between the different components of a negotiating agent's strategy: first, it allows the study of the behavior and performance of the components in isolation. For example, it becomes possible to compare the preference learning component of all agents, and to identify the best among them. Second, we can proceed to mix and match different components to create new negotiation strategies., e.g.: replacing the preference learning technique of an agent and then examining whether this makes a difference. Such a procedure enables us to combine the individual components to systematically explore the space of possible negotiation strategies.

This summary is based on the following publication:

Tim Baarslag. Designing an automated negotiator: Learning what to bid and when to stop. In *Proceedings of the 12th International Conference on Autonomous Agents and Multiagent Systems*, AAMAS '13, pages 1419–1420. International Foundation for Autonomous Agents and Multiagent Systems, 2013

#### The BOA Architecture

To develop a compositional approach to evaluate and combine the components, we identify structure in most agent designs by introducing the *BOA* architecture (Chapter 3), in which we can develop and integrate the different components of a negotiating agent. We identify three main components of a general negotiation strategy; namely a bidding strategy (B), possibly an opponent model (O), and an acceptance strategy (A). The bidding strategy considers what concessions it deems appropriate given its own preferences, and takes the opponent into account by using an opponent model. The acceptance strategy decides whether offers proposed by the opponent should be accepted.

The BOA architecture is integrated into a generic negotiation environment called Genius (Appendix A), which is a software environment for designing and evaluating negotiation strategies. To explore the negotiation strategy space of the negotiation research community, we amend the Genius repository with various existing agents and scenarios from literature. Additionally, we organize a yearly international negotiation competition (ANAC) (Appendix B) to harvest even more strategies and scenarios. ANAC also acts as an evaluation tool for negotiation strategies, and encourages the design of negotiation strategies and scenarios.

We re-implement agents from literature and ANAC and decouple them to fit into the BOA architecture without introducing any changes in their behavior. For each of the three components, we manage to find and analyze the best ones for specific cases, as described below. We show that the BOA framework leads to significant improvements in agent design by wining ANAC 2013, which had 19 participating teams from 8 international institutions, with an agent that is designed using the BOA framework and is informed by a preliminary analysis of the different components.

#### Acceptance Strategies

In every negotiation, one of the negotiating parties must accept an offer to reach an agreement. Therefore, it is important that a negotiator employs a proficient mechanism to decide under which conditions to accept. When contemplating whether to accept an offer, the agent is faced with the acceptance dilemma: accepting the offer may be suboptimal, as better offers may still be presented before time runs out. On the other hand, accepting too late may prevent an agreement from being reached, resulting in a break off with no gain for either party. In Chapter 4, we classify and compare state-of-the-art generic acceptance conditions. We propose new acceptance strategies and we demonstrate that they outperform the other conditions. We also provide insight into why some conditions work better than others and investigate correlations between the properties of the negotiation scenario and the efficacy of acceptance conditions.

In Chapter 5, we adopt a more principled approach by applying optimal stopping

theory to calculate the optimal decision on the acceptance of an offer. We approach the decision of whether to accept as a sequential decision problem, by modeling the bids received as a stochastic process. We determine the optimal acceptance policies for particular opponent classes and we present an approach to estimate the expected range of offers when the type of opponent is unknown. We show that the proposed approach is able to find the optimal time to accept, and improves upon all existing acceptance strategies.

#### Opponent Models

Another principal component of a negotiating agent's strategy is its ability to take the *opponent's preferences* into account. The quality of an opponent model can be measured in two different ways. One is to use the agent's *performance* as a benchmark for the model's quality. In Chapter 6, we *evaluate* and *compare* the performance of a selection of state-of-the-art opponent modeling techniques in negotiation. We provide an overview of the factors influencing the quality of a model and we analyze how the performance of opponent models depends on the negotiation setting. We identify a class of simple and surprisingly effective opponent modeling techniques that did not receive much previous attention in literature.

The other way to measure the quality of an opponent model is to directly evaluate its accuracy by using similarity measures. We consider opponent models from this perspective in Chapter 7. We review all methods to measure the accuracy of an opponent model and we then analyze how changes in accuracy translate into performance differences. Moreover, we pinpoint the best predictors for good performance. This leads to new insights concerning how to construct an opponent model, and what we need to measure when optimizing performance.

#### **Bidding Strategies**

Finally, we take two different approaches to gain more insight into effective bidding strategies. In Chapter 8, we present a new classification method for negotiation strategies, based on their pattern of concession making against different kinds of opponents. We apply this technique to classify some well-known negotiating strategies, and we formulate guidelines on how agents should bid in order to be successful, which gives insight into the bidding strategy space of negotiating agents.

We focus on finding *optimal* bidding strategies in Chapter 9. We apply optimal stopping theory again, this time to find the concessions that maximize utility for the bidder against particular opponents. We show there is an interesting connection between optimal bidding and optimal acceptance strategies, in the sense that they are mirrored versions of each other.

#### Putting the Pieces Together

Lastly, after analyzing all components separately, we put the pieces back together again in Chapter 10. We take all BOA components accumulated so far, including the best ones, and combine them all together to explore the space of negotiation strategies.

We compute the contribution of each component to the overall negotiation result, and we study the interaction between components. We find that combining the best agent components indeed makes the strongest agents. This shows that the component-based view of the BOA architecture not only provides a useful basis for developing negotiating agents but also provides a useful analytical tool. By varying the BOA components we are able to demonstrate the contribution of each component to the negotiation result, and thus analyze the significance of each. The bidding strategy is by far the most important to consider, followed by the acceptance conditions and finally followed by the opponent model.

Our results validate the analytical approach of the BOA framework to first optimize the individual components, and then to recombine them into a negotiating agent.

# Samenvatting – Wat te Bieden en Wanneer te Stoppen

Onderhandelen is een belangrijke activiteit in onze samenleving en wordt in verschillende vakgebieden bestudeerd, waaronder de economische wetenschappen, speltheorie, e-commerce, sociale psychologie en kunstmatige intelligentie. Normaal gesproken is onderhandelen een noodzakelijke, maar ook tijdrovende en kostbare activiteit. Daarom is er gedurende de afgelopen decennia groeiende belangstelling voor het automatiseren van het onderhandelingsproces, bijvoorbeeld in de e-commerce. De drijvende kracht achter deze ontwikkeling is de hoop dat geautomatiseerde agenten op een dag in staat zullen zijn om namens menselijke onderhandelaars te kunnen optreden.

Onderhandelende agenten worden jaarlijks steeds beter, en tegenwoordig zijn er vele onderhandelingsstrategieën beschikbaar, ieder met hun eigen sterke en zwakke punten. Sommige agenten zijn bijvoorbeeld heel goed in staat om de voorkeuren van de tegenstander te voorspellen, terwijl andere agenten weer een verfijnde biedingsstrategie bezitten. Het probleem is echter dat er weinig incrementele verbetering is in hun ontwerp, aangezien de agenten in verschillende omstandigheden worden getest, en er gebruik wordt gemaakt van verschillende prestatie-indicatoren. Dit bemoeilijkt de onderlinge vergelijking van de agenten, laat staan de beoordeling van hun onderliggende technieken. Als gevolg hiervan ontbreekt het aan een betrouwbare manier om de meest effectieve componenten in een onderhandelingsagent vast te stellen.

Het onderscheiden van de verschillende onderdelen van een onderhandelingsstrategie heeft twee belangrijke voordelen: ten eerste laat dit toe om het gedrag en de prestaties van de afzonderlijke componenten te bestuderen. Op deze manier kunnen bijvoorbeeld de leertechnieken van agenten worden vergeleken, en de beste worden geïdentificeerd. Ten tweede kunnen we nieuwe onderhandelingenstrategieën samenstellen uit de verschillende componenten, bijvoorbeeld door het opponent model

Deze samenvatting is gebaseerd op de volgende publicatie:

Tim Baarslag. Designing an automated negotiator: Learning what to bid and when to stop. In *Proceedings of the 12th International Conference on Autonomous Agents and Multiagent Systems*, AAMAS '13, pages 1419–1420. International Foundation for Autonomous Agents and Multiagent Systems, 2013

(het model van de tegenstander) van een agent te vervangen door een andere, en vervolgens te onderzoeken of dit een verschil maakt. Een dergelijke procedure stelt ons zo in staat om de afzonderlijke componenten te combineren om zo de ruimte van onderhandelingenstrategieën systematisch te onderzoeken.

#### De BOA Architectuur

Om een compositionele aanpak te ontwikkelen waarmee we de componenten kunnen evalueren en combineren, onderscheiden we bepaalde onderdelen in het ontwerp van een agent. We doen dit door de BOA architectuur (Hoofdstuk 3) te introduceren, waarin we de verschillende componenten van een onderhandelingsagent kunnen ontwikkelen en integreren. We identificeren drie belangrijke onderdelen van een onderhandelingsstrategie, namelijk een biedingsstrategie (B), eventueel een opponent model (O), en een acceptatiestrategie (A). De biedingsstrategie beslist welke concessies passend zijn gegeven de eigen voorkeuren, en houdt rekening met de tegenstander met behulp van het opponent model. De acceptatiestrategie beslist of de voorstellen van de tegenstander moeten worden geaccepteerd.

De BOA architectuur is geïntegreerd in een generieke onderhandelingsomgeving genaamd Genius (Bijlage A), een software-omgeving voor het ontwerpen en evalueren van onderhandelingsstrategieën. Om de ruimte van onderhandelingsstrategieën te verkennen, breiden wij Genius uit met verschillende bestaande agenten en scenario's uit de literatuur. Daarnaast organiseren we een jaarlijkse internationale onderhandelingscompetitie (ANAC) (Bijlage B), hetgeen nog meer strategieën en scenario's oplevert. ANAC fungeert ook als een evaluatie-instrument voor onze onderhandelingsstrategieën en stimuleert het ontwerp van nieuwe onderhandelingsstrategieën en scenario's.

We her-implementeren agenten uit de literatuur en ANAC en *ontkoppelen* de agenten om deze in de BOA architectuur in te passen zonder veranderingen aan te brengen in hun gedrag. Voor elk van de drie componenten vinden en analyseren we de beste varianten voor specifieke gevallen, zoals hieronder wordt beschreven. We laten zien dat de BOA architectuur leidt tot een significante verbetering door winst in ANAC 2013 (met 19 deelnemende teams uit 8 internationale instituten), met een agent die is ontworpen met behulp van de BOA architectuur en het resultaat is van onze analyse van de individuele componenten.

#### Acceptatiestrategieën

In elke onderhandeling moet één van de onderhandelende partijen een aanbod accepteren om een akkoord te bereiken. Daarom is het belangrijk dat onderhandelaars gebruik maken van een effectief mechanisme dat bepaalt onder welke voorwaarden moet worden geaccepteerd. Bij deze overweging wordt de agent geconfronteerd met het acceptatiedilemma: het in een vroeg stadium aanvaarden van een aanbod kan

suboptimaal zijn, omdat er zich nog betere aanbiedingen kunnen voordoen voordat de tijd opraakt. Aan de andere kant kan een te late acceptatie verhinderen dat een overeenkomst wordt bereikt, hetgeen resulteert in een mislukte onderhandeling waar beide partijen niet bij gebaat zijn. In Hoofdstuk 4, classificeren en vergelijken we generieke, state-of-the-art acceptatiemechanismen. Wij doen aanbevelingen voor nieuwe acceptatiestrategieën en laten zien dat deze beter presteren. Ook geven we inzicht in de omstandigheden waaronder sommige acceptatiestrategieën beter werken dan anderen, en we onderzoeken het verband tussen hun effectiviteit en de eigenschappen van de onderhandelingsomgeving.

In Hoofdstuk 5 benaderen we het probleem op een principiëlere manier door optimal stopping theory toe te passen, waarmee we de optimale beslissing aangaande de acceptatie van een aanbod berekenen. We beschouwen de beslissing om al dan niet te accepteren als een sequential decision problem, door de te ontvangen biedingen te modelleren als een stochastisch proces. We bepalen de optimale acceptatiestrategie voor bepaalde klassen van tegenstanders en we laten zien hoe we de toekomstige biedingen kunnen voorspellen wanneer de tegenstander onbekend is. We tonen aan dat de door ons voorgestelde aanpak op het optimale tijdstip accepteert en beter werkt dan alle bestaande acceptatiestrategieën.

#### Opponent Models

Een ander belangrijk onderdeel van een onderhandelingsstrategie is de mogelijkheid rekening te houden met de voorkeuren van de tegenstander middels een opponent model. De kwaliteit van een opponent model kan op twee verschillende manieren worden gemeten. Eén daarvan is om de prestaties van een agent te gebruiken als maatstaf. In Hoofdstuk 6, evalueren en vergelijken we de prestaties van state-of-the-art opponent models tijdens een onderhandeling. We geven een overzicht van de factoren die de kwaliteit van een model beïnvloeden en we analyseren hoe hun prestaties afhangen van de onderhandelingsomgeving. We identificeren een klasse van eenvoudige en verrassend effectieve opponent models die nog niet veel aandacht hebben gekregen in de huidige literatuur.

Een andere manier om de kwaliteit van een oppponent model te meten is door de nauwkeurigheid rechtstreeks te beoordelen met behulp van maten die zijn gebaseerd op overeenkomst. Wij beschouwen opponent models vanuit dit perspectief in Hoofdstuk 7. We beschouwen alle methoden om de nauwkeurigheid van opponent models te meten en we analyseren vervolgens hoe veranderingen in nauwkeurigheid zich vertalen in prestatieverschillen. Bovendien bepalen wij de beste voorspellers voor goede prestaties. Dit leidt tot nieuwe inzichten in de manier waarop een opponent model moet worden opgebouwd en welke metingen moeten worden verricht om de prestaties te optimaliseren.

#### **Bidding Strategies**

Tenslotte volgen we twee verschillende benaderingen om meer inzicht te verkrijgen in effectieve biedingsstrategieën. In Hoofdstuk 8, presenteren we een nieuwe classificatiemethode voor onderhandelingsstrategieën, gebaseerd op de mate waarin zij concessies doen tegen verschillende soorten tegenstanders. We passen deze techniek toe op een aantal bekende onderhandelingsstrategieën en formuleren richtlijnen voor succesvolle biedingsstrategieën, hetgeen inzicht geeft in de ruimte van onderhandelingsstrategieën.

Wij richten ons op het vinden van *optimale* biedingsstrategieën in Hoofdstuk 9. We passen *optimal stopping theory* opnieuw toe, ditmaal om de optimale concessies te vinden tegen bepaalde tegenstanders. We laten zien dat er een interessante relatie bestaat tussen optimale biedingsstrategieën en optimale acceptatiestrategieën, in de zin dat zij gespiegelde versies van elkaar zijn.

#### Putting the Pieces Together

Na het afzonderlijk analyseren van alle componenten brengen wij de losse puzzelstukken samen in Hoofdstuk 10. Wij combineren alle tot dusver gevonden BOA onderdelen (met inbegrip van de beste) en combineren deze met elkaar om de ruimte van onderhandelingsstrategieën te verkennen.

Wij berekenen in hoeverre elke component bijdraagt aan het uiteindelijke onderhandelingsresultaat, en we onderzoeken de wisselwerking tussen de afzonderlijke componenten. We laten zien dat het combineren van de beste componenten inderdaad de sterkste agenten oplevert. Dit toont aan dat de op componenten gebaseerde aanpak van de BOA architectuur niet alleen een ontwikkelmethode voor onderhandelende agenten biedt, maar ook als een nuttig analytisch instrument kan fungeren. Door het variëren van de BOA componenten kunnen wij onderzoeken in hoeverre elke component aan het onderhandelingsresultaat bijdraagt, en dus kunnen we van elke component het belang onderzoeken. De biedingssstrategie blijkt veruit de belangrijkste component te zijn, gevolgd door de acceptatiestrategie en als laatste het opponent model.

Onze resultaten valideren de analytische benadering van de BOA architectuur om eerst de individuele componenten te optimaliseren, en deze vervolgens te combineren tot een onderhandelingsagent.

# ACKNOWLEDGEMENTS

I have thoroughly enjoyed my life as a PhD, and I could not have done it without the help and support – and the love and warmth – of the people around me.

First and foremost, I would like to thank my copromotor Koen Hindriks and my promotor Catholijn Jonker for all their suggestions and useful comments. Koen, thank you for being so dedicated and involved in my work, while at the same time giving me the freedom to pursue my own research ideas. Thank you for all the help, for having a supervision style based on trust, and for putting your faith in my proposals.

Catholijn, thank you for believing in me and for supporting me when it mattered most. Thank you for the intense discussions, the brainstorm sessions, and for the opportunity to go to AAMAS 2010, just a few months into my PhD. It gave me a lot of inspiration, and it really kick-started my research. Thank you for the nice words and encouragements; these little things matter a lot.

Of course, I would also like to thank my colleagues of the Interactive Intelligence group for making these years so much more enjoyable. Many of you have undoubtedly skipped straight to this section, but I like to think you are just saving the rest for later. In particular, I thank: Hani Alers for his helpful advice and for organizing all kinds of cool stuff; Reyhan Aydogan for her cheerfulness and for being my surrogate mom in Delft; Joost Broekens for being so passionate and positive; Christian Detweiler for the music, the stage-diving, and the useless trivia; Nike Gunawan for her good mood and organizing the awesome Antwerp trip; Maaike Harbers for the 'voeten op tafel' conversations about life and career; Alex Kayal for bringing a much-needed new impulse to the group, for the conversation slip-ups, and for making Atlanta awesome; Iris van de Kieft for sharing the experience of embarking on our PhD adventure; Thomas King for his wits, and for his innovative guitar techniques; Iulia Lefter for patiently answering all my questions about defense regulations; Hantao Liu for all the postdoc advice: Arman Noroozian for the math and puzzles and for his strength: Alina Pommeranz for the hallway laughs, and for introducing me to frisbee; Judith Redi for a healthy dose of realism; Dmytro Tykhonov for his wise tips and advice; Wietske Visser for her kindness and helpfulness; Chang Wang for the history lessons and the impercable impersonations.

Furthermore, I thank Anita Hoogmoed, Ruud de Jong and Bart Vastenhouw for their unwavering support and cheerfulness, and for always being willing to lend a hand. I owe Anouk Bras and Danielle Ceulemans from *Dig-it* a special thanks for helping design the cover.

I also received great support from outside the *TU Delft*. I thank my co-authors and collaborators from *The University of Southampton*, in particular the *Agents*, *Interaction and Complexity group*, with special thanks to Nicholas Jennings, Enrico Gerding, Valentin Robu, and Colin Williams.

Great thanks also go to my colleagues at *Bar-Ilan University* and *Ben-Gurion University of the Negev*, especially Sarit Kraus and Raz Lin for all the collaborative and organizational effort, and Kobi Gal for all the support. I thank Pınar Yolum from *Boğaziçi University* for our collaborations together, and a special thanks goes to Ivan Marsa-Maestre for helping me turn the page in Taipei.

I thank my sensei away from home, Takayuki Ito, for his help and for generously hosting me at Nagoya Institute of Technology. I also enjoyed collaborating with Katsuhide Fujita, now at Tokyo University of Agriculture and Technology. I thank Shantanu Chakraborty, Rafik Hadfi, and Shun Okuhara for making my stay at Nagoya such a blast. I am also grateful for a great and inspiring time in Shizuoka University, thanks to the warm welcome of Naoki Fukuta and Yoshinori Tsuruhashi.

A big thank you goes to my master students, Alex Dirkzwager and Mark Hendrikx, who I supervised with pleasure for the last two years. Without you, I wouldn't have been able to do all the work I wanted to do. You both did an amazing job.

I also like to thank my house mates of the Jesseplaats for dropping by on all sorts of occasions, preferably uninvited, and for making sure I never came home to an empty house after a conference. I thank my band members and good friends Ivo Esseveld and Evgeny Rezunenko for making my life more musical and for occasionally showing up for band practice. I would like to thank and remember Mississippi John Hurt, John Fahey, and Jack Rose for making me want to pick up the guitar every day.

Derk van Veen and Tamara Vreeburg, thank you for being there for me through the good and the bad times. Thank you Elwin Man, for more than fifteen years of beers, music, and countless chess blitz matches. I thank my trustworthy paranymphs Andreas Goetze and Hugo Looijestijn for more than a decade of yearly holidays, mathematics, and endless bar talks.

I thank my parents for everything. Thank you Ed, for giving me love for science. It makes me sad that you will not see how helpful and inspiring our talks have been for me, but you will always be there in my heart. Thank you so much Willy, for your love and encouragement, and for being such an awesome mom. I love you both.

Lastly, I thank my sweet Christina for her love, and for accepting mine; for broadening my perspective on life, and for adding a welcome dash of Mediterranean spirit to my life in Delft.

# ABOUT THE AUTHOR

Tim Baarslag was born on May 27, 1983 in Utrecht, The Netherlands. Upon completing his high school education in 2001, he started studying Mathematics at the Faculty of Mathematics and Computer Science of Utrecht University. Tim received his propaedeutic degree in Mathematics and Computer Science in 2012 (with honors) on the topic of the foundations of mathematics. Tim obtained his master's degree in Mathematics in 2007 (with honors), with a focus on the complexity analysis of recursive algorithms. Tim obtained an additional bachelor's degree in Computer Science at Utrecht University in 2008 (with honors). He completed his Master of Science teaching Mathematics from the Graduate School of Teaching and Learning, University of Amsterdam in 2009.

In February 2010, Tim started as a PhD researcher at the Faculty of Electrical Engineering, Mathematics and Computer Science of the Delft University of Technology, where he worked in the Interactive Intelligence group on the topic of intelligent decision support systems for automated negotiation. As of 2014, he holds a postdoctoral position at The University of Southampton, studying automated negotiation techniques to obtain meaningful consent.

# SIKS DISSERTATIEREEKS

- $\begin{array}{cccc} \textbf{2009-01} & \textbf{Rasa Jurgelenaite} & (\text{RUN}), & \textit{Symmetric} \\ \textit{Causal Independence Models} \end{array}$
- 2009-02 Willem Robert van Hage (VU), Evaluating Ontology-Alignment Techniques
- 2009-03 Hans Stol (UvT), A Framework for Evidence-based Policy Making Using IT
- 2009-04 Josephine Nabukenya (RUN), Improving the Quality of Organisational Policy Making using Collaboration Engineering
- 2009-05 Sietse Overbeek (RUN), Bridging Supply and Demand for Knowledge Intensive Tasks - Based on Knowledge, Cognition, and Quality
- 2009-06 Muhammad Subianto (UU), Understanding Classification
- 2009-07 Ronald Poppe (UT), Discriminative Vision-Based Recovery and Recognition of Human Motion
- 2009-08 Volker Nannen (VU), Evolutionary Agent-Based Policy Analysis in Dynamic Environments
- 2009-09 Benjamin Kanagwa (RUN), Design, Discovery and Construction of Service-oriented Systems
- 2009-10 Jan Wielemaker (UVA), Logic programming for knowledge-intensive interactive applications
- 2009-11 Alexander Boer (UVA), Legal Theory, Sources of Law & the Semantic Web
- 2009-12 Peter Massuthe (TUE, Humboldt-Universität zu Berlin), Operating Guidelines for Services
- 2009-13 Steven de Jong (UM), Fairness in Multi-Agent Systems
- 2009-14 Maksym Korotkiy (VU), From ontologyenabled services to service-enabled ontologies (making ontologies work in e-science with ONTO-SOA)
- 2009-15 Rinke Hoekstra (UVA), Ontology Representation Design Patterns and Ontologies that Make Sense
- 2009-17 Laurens van der Maaten (UvT), Feature Extraction from Visual Data
- 2009-18 Fabian Groffen (CWI), Armada, An Evolving Database System
- 2009-19 Valentin Robu (CWI), Modeling Preferences, Strategic Reasoning and Collaboration in Agent-Mediated Electronic Markets
- 2009-20 Bob van der Vecht (UU), Adjustable Autonomy: Controling Influences on Decision Making
- 2009-21 Stijn Vanderlooy (UM), Ranking and Reliable Classification
- 2009-22 Pavel Serdyukov (UT), Search For Expertise: Going beyond direct evidence
- 2009-23 Peter Hofgesang (VU), Modelling Web Usage in a Changing Environment

- 2009-24 Annerieke Heuvelink (VUA), Cognitive Models for Training Simulations
- 2009-25 Alex van Ballegooij (CWI), RAM: Array Database Management through Relational Mapping
- 2009-26 Fernando Koch (UU), An Agent-Based Model for the Development of Intelligent Mobile Services
- 2009-27 Christian Glahn (OU), Contextual Support of social Engagement and Reflection on the Web
- 2009-28 Sander Evers (UT), Sensor Data Management with Probabilistic Models
- 2009-29 Stanislav Pokraev (UT), Model-Driven Semantic Integration of Service-Oriented Applications
- 2009-30 Marcin Zukowski (CWI), Balancing vectorized query execution with bandwidth-optimized storage
- 2009-31 Sofiya Katrenko (UVA), A Closer Look at Learning Relations from Text
- 2009-32 Rik Farenhorst (VU) and Remco de Boer (VU), Architectural Knowledge Management: Supporting Architects and Auditors
- **2009-33 Khiet Truong** (UT), How Does Real Affect Affect Affect Recognition In Speech?
- 2009-34 Inge van de Weerd (UU), Advancing in Software Product Management: An Incremental Method Engineering Approach
- 2009-35 Wouter Koelewijn (UL), Privacy en Politiegegevens; Over geautomatiseerde normatieve informatie-uitwisseling
- 2009-36 Marco Kalz (OUN), Placement Support for Learners in Learning Networks
- 2009-37 Hendrik Drachsler (OUN), Navigation Support for Learners in Informal Learning Networks
- 2009-38 Riina Vuorikari (OU), Tags and self-organisation: a metadata ecology for learning resources in a multilingual context
- 2009-39 Christian Stahl (TUE, Humboldt-Universität zu Berlin), Service Substitution - A Behavioral Approach Based on Petri Nets
- 2009-40 Stephan Raaijmakers (UvT), Multinomial Language Learning: Investigations into the Geometry of Language
- 2009-41 Igor Berezhnyy (UvT), Digital Analysis of Paintings
- 2009-42 Toine Bogers (UvT), Recommender Systems for Social Bookmarking
- 2009-43 Virginia Nunes Leal Franqueira (UT), Finding Multi-step Attacks in Computer Networks using Heuristic Search and Mobile Ambients
- 2009-44 Roberto Santana Tapia (UT), Assessing Business-IT Alignment in Networked Organizations
- 2009-45 Jilles Vreeken (UU), Making Pattern Mining Useful
- 2009-46 Loredana Afanasiev (UvA), Querying XML: Benchmarks and Recursion

- 2010-02 Ingo Wassink (UT), Work flows in Life Science
- 2010-03 Joost Geurts (CWI), A Document Engineering Model and Processing Framework for Multimedia documents
- 2010-04 Olga Kulyk (UT), Do You Know What I Know? Situational Awareness of Co-located Teams in Multidisplay Environments
- 2010-05 Claudia Hauff (UT), Predicting the Effectiveness of Queries and Retrieval Systems
- 2010-06 Sander Bakkes (UvT), Rapid Adaptation of Video Game AI
- 2010-07 Wim Fikkert (UT), Gesture interaction at a Distance
- 2010-08 Krzysztof Siewicz (UL), Towards an Improved Regulatory Framework of Free Software. Protecting user freedoms in a world of software communities and eGovernments
- 2010-09 Hugo Kielman (UL), A Politiele gegevensverwerking en Privacy, Naar een effectieve waarborging
- 2010-10 Rebecca Ong (UL), Mobile Communication and Protection of Children
- 2010-11 Adriaan Ter Mors (TUD), The world according to MARP: Multi-Agent Route Planning
- 2010-12 Susan van den Braak (UU), Sensemaking software for crime analysis
- 2010-13 Gianluigi Folino (RUN), High Performance Data Mining using Bio-inspired techniques
- 2010-14 Sander van Splunter (VU), Automated Web Service Reconfiguration
- 2010-15 Lianne Bodenstaff (UT), Managing Dependency Relations in Inter-Organizational Models
- 2010-16 Sicco Verwer (TUD), Efficient Identification of Timed Automata, theory and practice
- 2010-17 Spyros Kotoulas (VU), Scalable Discovery of Networked Resources: Algorithms, Infrastructure, Applications
- 2010-18 Charlotte Gerritsen (VU), Caught in the Act: Investigating Crime by Agent-Based Simulation
- 2010-19 Henriette Cramer (UvA), People's Responses to Autonomous and Adaptive Systems
- 2010-20 Ivo Swartjes (UT), Whose Story Is It Anyway? How Improv Informs Agency and Authorship of Emergent Narrative
- 2010-21 Harold van Heerde (UT), Privacy-aware data management by means of data degradation
- 2010-22 Michiel Hildebrand (CWI), End-user Support for Access to Heterogeneous Linked Data
- 2010-23 Bas Steunebrink (UU), The Logical Structure of Emotions
- 2010-24 Dmytro Tykhonov (TUD), Designing Generic and Efficient Negotiation Strategies
- 2010-25 Zulfiqar Ali Memon (VU), Modelling Human-Awareness for Ambient Agents: A Human Mindreading Perspective
- 2010-26 Ying Zhang (CWI), XRPC: Efficient Distributed Query Processing on Heterogeneous XQuery Engines
- 2010-27 Marten Voulon (UL), Automatisch contracteren
- 2010-28 Arne Koopman (UU), Characteristic Re-

- lational Patterns
- 2010-29 Stratos Idreos (CWI), Database Cracking: Towards Auto-tuning Database Kernels
- 2010-30 Marieke van Erp (UvT), Accessing Natural History Discoveries in data cleaning, structuring, and retrieval
- 2010-31 Victor de Boer (UVA), Ontology Enrichment from Heterogeneous Sources on the Web
- 2010-32 Marcel Hiel (UvT), An Adaptive Service Oriented Architecture: Automatically solving Interoperability Problems
- 2010-33 Robin Aly (UT), Modeling Representation Uncertainty in Concept-Based Multimedia Retrieval
- 2010-34 Teduh Dirgahayu (UT), Interaction Design in Service Compositions
- 2010-35 Dolf Trieschnigg (UT), Proof of Concept: Concept-based Biomedical Information Retrieval
- 2010-36 Jose Janssen (OU), Paving the Way for Lifelong Learning; Facilitating competence development through a learning path specification
- 2010-37 Niels Lohmann (TUE), Correctness of services and their composition
- $\begin{array}{cccc} \textbf{2010-38} & \textbf{Dirk Fahland} & (\text{TUE}), & \textit{From Scenarios to} \\ & \textit{components} \end{array}$
- 2010-39 Ghazanfar Farooq Siddiqui (VU), Integrative modeling of emotions in virtual agents
- 2010-40 Mark van Assem (VU), Converting and Integrating Vocabularies for the Semantic Web
- 2010-41 Guillaume Chaslot (UM), Monte-Carlo Tree Search
- 2010-42 Sybren de Kinderen (VU), Needs-driven service bundling in a multi-supplier setting - the computational e3-service approach
- 2010-43 Peter van Kranenburg (UU), A Computational Approach to Content-Based Retrieval of Folk Song Melodies
- 2010-44 Pieter Bellekens (TUE), An Approach towards Context-sensitive and User-adapted Access to Heterogeneous Data Sources, Illustrated in the Television Domain
- 2010-45 Vasilios Andrikopoulos (UvT), A theory and model for the evolution of software services
- 2010-46 Vincent Pijpers (VU), e3alignment: Exploring Inter-Organizational Business-ICT Alignment
- 2010-47 Chen Li (UT), Mining Process Model Variants: Challenges, Techniques, Examples
- 2010-49 Jahn-Takeshi Saito (UM), Solving difficult game positions
- **2010-50** Bouke Huurnink (UVA), Search in Audiovisual Broadcast Archives
- 2010-51 Alia Khairia Amin (CWI), Understanding and supporting information seeking tasks in multiple sources
- 2010-52 Peter-Paul van Maanen (VU), Adaptive Support for Human-Computer Teams: Exploring the Use of Cognitive Models of Trust and Attention
- 2010-53 Edgar Meij (UVA), Combining Concepts and Language Models for Information Access

#### 2011

2011-01 Botond Cseke (RUN), Variational Algorithms for Bayesian Inference in Latent Gaussian

Models

- 2011-02 Nick Tinnemeier (UU), Organizing Agent Organizations. Syntax and Operational Semantics of an Organization-Oriented Programming Language
- 2011-03 Jan Martijn van der Werf (TUE), Compositional Design and Verification of Component-Based Information Systems
- 2011-04 Hado van Hasselt (UU), Insights in Reinforcement Learning; Formal analysis and empirical evaluation of temporal-difference learning algorithms
- 2011-05 Base van der Raadt (VU), Enterprise Architecture Coming of Age - Increasing the Performance of an Emerging Discipline
- 2011-06 Yiwen Wang (TUE), Semantically-Enhanced Recommendations in Cultural Heritage
- 2011-07 Yujia Cao (UT), Multimodal Information Presentation for High Load Human Computer Interaction
- 2011-08 Nieske Vergunst (UU), BDI-based Generation of Robust Task-Oriented Dialogues
- 2011-09 Tim de Jong (OU), Contextualised Mobile Media for Learning
- 2011-10 Bart Bogaert (UvT), Cloud Content Contention
- 2011-11 Dhaval Vyas (UT), Designing for Awareness: An Experience-focused HCI Perspective
- 2011-12 Carmen Bratosin (TUE), Grid Architecture for Distributed Process Mining
- 2011-13 Xiaoyu Mao (UvT), Airport under Control.

  Multiagent Scheduling for Airport Ground Handling
- 2011-14 Milan Lovric (EUR), Behavioral Finance and Agent-Based Artificial Markets
- 2011-15 Marijn Koolen (UvA), The Meaning of Structure: the Value of Link Evidence for Information Retrieval
- 2011-16 Maarten Schadd (UM), Selective Search in Games of Different Complexity
- 2011-17 Jiyin He (UVA), Exploring Topic Structure: Coherence, Diversity and Relatedness
- 2011-18 Mark Ponsen (UM), Strategic Decision-Making in complex games
- 2011-20 Qing Gu (VU), Guiding service-oriented software engineering A view-based approach
- **2011-21 Linda Terlouw** (TUD), Modularization and Specification of Service-Oriented Systems
- 2011-22 Junte Zhang (UVA), System Evaluation of Archival Description and Access
- 2011-23 Wouter Weerkamp (UVA), Finding People and their Utterances in Social Media
- 2011-24 Herwin van Welbergen (UT), Behavior Generation for Interpersonal Coordination with Virtual Humans On Specifying, Scheduling and Realizing Multimodal Virtual Human Behavior
- 2011-25 Syed Waqar ul Qounain Jaffry (VU), Analysis and Validation of Models for Trust Dynamics
- 2011-26 Matthijs Aart Pontier (VU), Virtual Agents for Human Communication - Emotion Regulation and Involvement-Distance Trade-Offs in Embodied Conversational Agents and Robots
- 2011-27 Aniel Bhulai (VU), Dynamic website optimization through autonomous management of design patterns
- 2011-28 Rianne Kaptein (UVA), Effective Focused Retrieval by Exploiting Query Context and Docu-

ment Structure

- $\begin{array}{cccc} \textbf{2011-29} & \textbf{Faisal Kamiran} & (\text{TUE}), & \textit{Discrimination-aware Classification} \end{array}$
- 2011-30 Egon van den Broek (UT), Affective Signal Processing (ASP): Unraveling the mystery of emotions
- 2011-31 Ludo Waltman (EUR), Computational and Game-Theoretic Approaches for Modeling Bounded Rationality
- 2011-32 Nees-Jan van Eck (EUR), Methodological Advances in Bibliometric Mapping of Science
- 2011-33 Tom van der Weide (UU), Arguing to Motinate Decisions
- 2011-34 Paolo Turrini (UU), Strategic Reasoning in Interdependence: Logical and Game-theoretical Investigations
- 2011-35 Maaike Harbers (UU), Explaining Agent Behavior in Virtual Training
- 2011-36 Erik van der Spek (UU), Experiments in serious game design: a cognitive approach
- 2011-37 Adriana Burlutiu (RUN), Machine Learning for Pairwise Data, Applications for Preference Learning and Supervised Network Inference
- 2011-38 Nyree Lemmens (UM), Bee-inspired Distributed Optimization
- 2011-39 Joost Westra (UU), Organizing Adaptation using Agents in Serious Games
- 2011-40 Viktor Clerc (VU), Architectural Knowledge Management in Global Software Development
- 2011-41 Luan Ibraimi (UT), Cryptographically Enforced Distributed Data Access Control
- 2011-42 Michal Sindlar (UU), Explaining Behavior through Mental State Attribution
- 2011-43 Henk van der Schuur (UU), Process Improvement through Software Operation Knowledge
- 2011-44 Boris Reuderink (UT), Robust Brain-Computer Interfaces
- 2011-45 Herman Stehouwer (UvT), Statistical Language Models for Alternative Sequence Selection
- 2011-46 Beibei Hu (TUD), Towards Contextualized Information Delivery: A Rule-based Architecture for the Domain of Mobile Police Work
- 2011-47 Azizi Bin Ab Aziz (VU), Exploring Computational Models for Intelligent Support of Persons with Depression
- 2011-48 Mark Ter Maat (UT), Response Selection and Turn-taking for a Sensitive Artificial Listening Agent
- 2011-49 Andreea Niculescu (UT), Conversational interfaces for task-oriented spoken dialogues: design aspects influencing interaction quality

- 2012-01 Terry Kakeeto (UvT), Relationship Marketing for SMEs in Uganda
- 2012-02 Muhammad Umair (VU), Adaptivity, emotion, and Rationality in Human and Ambient Agent Models
- 2012-03 Adam Vanya (VU), Supporting Architecture Evolution by Mining Software Repositories
- 2012-04 Jurriaan Souer (UU), Development of Content Management System-based Web Applications

- 2012-05 Marijn Plomp (UU), Maturing Interorganisational Information Systems
- 2012-06 Wolfgang Reinhardt (OU), Awareness Support for Knowledge Workers in Research Networks
- 2012-07 Rianne van Lambalgen (VU), When the Going Gets Tough: Exploring Agent-based Models of Human Performance under Demanding Conditions
- 2012-08 Gerben de Vries (UVA), Kernel Methods for Vessel Trajectories
- 2012-09 Ricardo Neisse (UT), Trust and Privacy Management Support for Context-Aware Service Platforms
- 2012-10 David Smits (TUE), Towards a Generic Distributed Adaptive Hypermedia Environment
- 2012-11 J.C.B. Rantham Prabhakara (TUE), Process Mining in the Large: Preprocessing, Discovery, and Diagnostics
- 2012-12 Kees van der Sluijs (TUE), Model Driven Design and Data Integration in Semantic Web Information Systems
- 2012-13 Suleman Shahid (UvT), Fun and Face: Exploring non-verbal expressions of emotion during playful interactions
- 2012-14 Evgeny Knutov (TUE), Generic Adaptation Framework for Unifying Adaptive Web-based Systems
- 2012-15 Natalie van der Wal (VU), Social Agents. Agent-Based Modelling of Integrated Internal and Social Dynamics of Cognitive and Affective Processes
- 2012-16 Fiemke Both (VU), Helping people by understanding them Ambient Agents supporting task execution and depression treatment
- 2012-17 Amal Elgammal (UvT), Towards a Comprehensive Framework for Business Process Compliance
- 2012-18 Eltjo Poort (VU), Improving Solution Architecting Practices
- 2012-19 Helen Schonenberg (TUE), What's Next? Operational Support for Business Process Execution
- 2012-20 Ali Bahramisharif (RUN), Covert Visual Spatial Attention, a Robust Paradigm for Brain-Computer Interfacing
- $\begin{array}{ccc} \textbf{2012-21} & \textbf{Roberto Cornacchia} & (\text{TUD}), & \textit{Querying} \\ \textit{Sparse Matrices for Information Retrieval} \end{array}$
- 2012-22 Thijs Vis (UvT), Intelligence, politie en veiligheidsdienst: verenigbare grootheden?
- 2012-23 Christian Mühl (UT), Toward Affective Brain-Computer Interfaces: Exploring the Neurophysiology of Affect during Human Media Interaction
- 2012-24 Laurens van der Werff (UT), Evaluation of Noisy Transcripts for Spoken Document Retrieval
- 2012-25 Silja Eckartz (UT), Managing the Business Case Development in Inter-Organizational IT Projects: A Methodology and its Application
- **2012-26 Emile de Maat** (UVA), Making Sense of Legal Text
- 2012-27 Hayrettin Gürkök (UT), Mind the Sheep! User Experience Evaluation & Brain-Computer Interface Games
- 2012-28 Nancy Pascall (UvT), Engendering Technology Empowering Women
- 2012-29 Almer Tigelaar (UT), Peer-to-Peer Information Retrieval
- 2012-30 Alina Pommeranz (TUD), Designing Human-Centered Systems for Reflective Decision

- Making
- 2012-31 Emily Bagarukayo (RUN), A Learning by Construction Approach for Higher Order Cognitive Skills Improvement, Building Capacity and Infrastructure
- 2012-32 Wietske Visser (TUD), Qualitative multicriteria preference representation and reasoning
- 2012-33 Rory Sie (OUN), Coalitions in Cooperation Networks (COCOON)
- 2012-34 Pavol Jancura (RUN), Evolutionary analysis in PPI networks and applications
- 2012-35 Evert Haasdijk (VU), Never Too Old To Learn – On-line Evolution of Controllers in Swarmand Modular Robotics
- 2012-36 Denis Ssebugwawo (RUN), Analysis and Evaluation of Collaborative Modeling Processes
- 2012-37 Agnes Nakakawa (RUN), A Collaboration Process for Enterprise Architecture Creation
- 2012-38 Selmar Smit (VU), Parameter Tuning and Scientific Testing in Evolutionary Algorithms
- 2012-39 Hassan Fatemi (UT), Risk-aware design of value and coordination networks
- 2012-40 Agus Gunawan (UvT), Information Access for SMEs in Indonesia
- 2012-41 Sebastian Kelle (OU), Game Design Pat-
- terns for Learning
  2012-42 Dominique Verpoorten (OU), Reflection
- Amplifiers in self-regulated Learning
  2012-44 Anna Tordai (VU), On Combining Alignment Techniques
- 2012-45 Benedikt Kratz (UvT), A Model and Lanquage for Business-aware Transactions
- 2012-46 Simon Carter (UVA), Exploration and Exploitation of Multilingual Data for Statistical Machine Translation
- 2012-47 Manos Tsagkias (UVA), Mining Social Media: Tracking Content and Predicting Behavior
- 2012-48 Jorn Bakker (TUE), Handling Abrupt Changes in Evolving Time-series Data
- 2012-49 Michael Kaisers (UM), Learning against Learning - Evolutionary dynamics of reinforcement learning algorithms in strategic interactions
- 2012-50 Steven van Kervel (TUD), Ontology driven Enterprise Information Systems Engineering
- 2012-51 Jeroen de Jong (TUD), Heuristics in Dynamic Scheduling; a practical framework with a case study in elevator dispatching

- 2013-01 Viorel Milea (EUR), News Analytics for Financial Decision Support
- 2013-02 Erietta Liarou (CWI), MonetDB/DataCell: Leveraging the Column-store Database Technology for Efficient and Scalable Stream Processing
- 2013-03 Szymon Klarman (VU), Reasoning with Contexts in Description Logics
- 2013-04 Chetan Yadati (TUD), Coordinating autonomous planning and scheduling
- 2013-05 Dulce Pumareja (UT), Groupware Reautrements Evolutions Patterns
- 2013-06 Romulo Goncalves (CWI), The Data Cyclotron: Juggling Data and Queries for a Data Ware-

- house Audience
- 2013-07 Giel van Lankveld (UvT), Quantifying Individual Player Differences
- 2013-08 Robbert-Jan Merk (VU), Making enemies: cognitive modeling for opponent agents in fighter pilot simulators
- 2013-09 Fabio Gori (RUN), Metagenomic Data Analysis: Computational Methods and Applications
- 2013-10 Jeewanie Jayasinghe Arachchige (UvT), A Unified Modeling Framework for Service Design.
- 2013-11 Evangelos Pournaras (TUD), Multi-level Reconfigurable Self-organization in Overlay Services
- 2013-12 Marian Razavian (VU), Knowledge-driven Migration to Services
- 2013-13 Mohammad Safiri (UT), Service Tailoring: User-centric creation of integrated IT-based homecare services to support independent living of elderly
- 2013-14 Jafar Tanha (UVA), Ensemble Approaches to Semi-Supervised Learning Learning
- 2013-15 Daniel Hennes (UM), Multiagent Learning
   Dynamic Games and Applications
- $\begin{array}{ll} \textbf{2013-16} & \textbf{Eric Kok} \; (UU), \; \textit{Exploring the practical benefits of argumentation in multi-agent deliberation} \end{array}$
- 2013-17 Koen Kok (VU), The PowerMatcher: Smart Coordination for the Smart Electricity Grid
- **2013-18 Jeroen Janssens** (UvT), Outlier Selection and One-Class Classification
- 2013-19 Renze Steenhuizen (TUD), Coordinated Multi-Agent Planning and Scheduling
- 2013-20 Katja Hofmann (UvA), Fast and Reliable Online Learning to Rank for Information Retrieval
- 2013-21 Sander Wubben (UvT), Text-to-text generation by monolingual machine translation
- 2013-22 Tom Claassen (RUN), Causal Discovery and Logic
- 2013-23 Patricio de Alencar Silva (UvT), Value Activity Monitoring
- 2013-24 Haitham Bou Ammar (UM), Automated Transfer in Reinforcement Learning
- 2013-25 Agnieszka Anna Latoszek-Berendsen (UM), Intention-based Decision Support. A new way of representing and implementing clinical guidelines in a Decision Support System
- 2013-26 Alireza Zarghami (UT), Architectural Support for Dynamic Homecare Service Provisioning
- 2013-27 Mohammad Huq (UT), Inference-based Framework Managing Data Provenance
- 2013-28 Frans van der Sluis (UT), When Complexity becomes Interesting: An Inquiry into the Information eXperience
- 2013-29 Iwan de Kok (UT), Listening Heads
- 2013-30 Joyce Nakatumba (TUE), Resource-Aware Business Process Management: Analysis and Support
- 2013-31 Dinh Khoa Nguyen (UvT), Blueprint Model and Language for Engineering Cloud Applications
- 2013-32 Kamakshi Rajagopal (OUN), Networking For Learning; The role of Networking in a Lifelong Learner's Professional Development
- 2013-33 Qi Gao (TUD), User Modeling and Personalization in the Microblogging Sphere
- $\begin{array}{cccc} \textbf{2013-35} & \textbf{Abdallah El Ali} & (UvA), & \textit{Minimal Mobile} \\ \textit{Human Computer Interaction} \end{array}$

- 2013-36 Than Lam Hoang (TUe), Pattern Mining in Data Streams
- 2013-37 Dirk Börner (OUN), Ambient Learning Displays
- 2013-38 Eelco den Heijer (VU), Autonomous Evolutionary Art
- 2013-39 Joop de Jong (TUD), A Method for Enterprise Ontology based Design of Enterprise Information Systems
- 2013-40 Pim Nijssen (UM), Monte-Carlo Tree Search for Multi-Player Games
- 2013-41 Jochem Liem (UVA), Supporting the Conceptual Modelling of Dynamic Systems: A Knowledge Engineering Perspective on Qualitative Reasoning
- 2013-42 Léon Planken (TUD) Algorithms for Simple Temporal Reasoning
- **2013-43** Marc Bron (UVA) Exploration and Contextualization through Interaction and Concepts

- 2014-01 Nicola Barile (UU) Studies in Learning Monotone Models from Data
- 2014-02 Fiona Tuliyano (RUN) Combining System
  Dynamics with a Domain Modeling Method
- 2014-03 Sergio Raul Duarte Torres (UT) Information Retrieval for Children: Search Behavior and Solutions
- 2014-04 Hanna Jochmann-Mannak (UT) Websites for children: search strategies and interface design Three studies on children's search performance and evaluation
- 2014-05 Jurriaan van Reijsen (UU) Knowledge Perspectives on Advancing Dynamic Capability
- 2014-06 Damian Tamburri (VU) Supporting Networked Software Development
- 2014-07 Arya Adriansyah (TUE) Aligning Observed and Modeled Behavior
- 2014-08 Samur Araujo (TUD) Data Integration over Distributed and Heterogeneous Data Endpoints
- 2014-09 Philip Jackson (ŪvT) Toward Human-Level Artificial Intelligence: Representation and Computation of Meaning in Natural Language
- 2014-10 Ivan Salvador Razo Zapata (VU) Service Value Networks
- 2014-11 Janneke van der Zwaan (TUD) An Empathic Virtual Buddy for Social Support
- 2014-12 Willem van Willigen (VU) Look Ma, No Hands: Aspects of Autonomous Vehicle Control
- 2014-13 Arlette van Wissen (VU) Agent-Based Support for Behavior Change: Models and Applications in Health and Safety Domains
- 2014-14 Yangyang Shi (TUD) Language Models With Meta-information
- 2014-15 Natalya Mogles (VU) Agent-Based Analysis and Support of Human Functioning in Complex Socio-Technical Systems: Applications in Safety and Healthcare
- 2014-16 Krystyna Milian (VU) Supporting trial recruitment and design by automatically interpreting eligibility criteria
- 2014-17 Kathrin Dentler (VU) Computing healthcare quality indicators automatically: Secondary Use

- of Patient Data and Semantic Interoperability
- 2014-18 Mattijs Ghijsen (VU) Methods and Models for the Design and Study of Dynamic Agent Organizations
- 2014-19 Vincius Ramos (TUE) Adaptive Hypermedia Courses: Qualitative and Quantitative Evaluation and Tool Support
- 2014-20 Mena Habib (UT) Named Entity Extraction and Disambiguation for Informal Text: The Missing Link
- 2014-21 Kassidy Clark (TUD) Negotiation and Monitoring in Open Environments
- 2014-23 Eleftherios Sidirourgos (UvA/CWI) Space Efficient Indexes for the Big Data Era
- 2014-24 Davide Ceolin (VU) Trusting Semistructured Web Data

# Appendices



# GENIUS: AN ENVIRONMENT TO SUPPORT THE DESIGN OF GENERIC AUTOMATED NEGOTIATORS

We present an environment called Genius, which is a General Environment for Negotiation with Intelligent multi-purpose Usage Simulation. Genius helps facilitate both the design and evaluation of automated negotiators' strategies. It implements an open architecture that allows easy development and integration of existing negotiating agents and can be used to simulate individual negotiation sessions, as well as tournaments between negotiating agents in various negotiation scenarios. Genius also allows the specification of different negotiation domains and preference profiles by means of a graphical user interface.

Genius is employed throughout this thesis as a common environment and testbed to evaluate various ways for automated negotiating strategies to bid, to learn, and to accept. We show the advantages and underlying benefits of using Genius and how it can facilitate experimental design in automated negotiation. In particular, it is used as a tournament platform for the negotiation competition discussed in Appendix B.

This appendix is based on the following publication:
Raz Lin, Sarit Kraus, Tim Baarslag, Dmytro Tykhonov, Koen Hindriks, and Catholijn M. Jonker. Genius: An integrated environment for supporting the design of generic automated negotiators. <i>Computational Intelligence</i> , 30(1):48–70, 2014

### A.1 Introduction

There are several difficulties that emerge when designing automated negotiating agents, i.e., automated programs with negotiating capabilities. First, while people can negotiate in different settings and domains, when designing an automated agent a decision should be made whether the agent should be a general purpose negotiator, that is, domain-independent (e.g., [165]) and able to successfully negotiate in many settings or suitable for only one specific domain (e.g., the *Colored Trail* domain [85, 92], or the *Diplomacy* game [71, 72, 146]). There are obvious advantages of an agent's specificity in a given domain. It allows the agent designers to construct strategies that enable better negotiation compared to strategies for a more general purpose negotiator. However, this is also one of the major weaknesses of these types of agents. With the constant introduction of new domains, e-commerce and other applications that require negotiations, the generality of an automated negotiator becomes important, as automated agents tailored to specific domains cannot be re-used in the new domains and applications.

Another difficulty in designing automated negotiators concerns open environments, such as online markets, patient care-delivery systems, virtual reality and simulation systems used for training (e.g., the Trading Agent Competition [256]). These environments lack a central mechanism for controlling the agents' behavior, where agents may encounter opponents whose behavior is diverse.

We do not focus on the design of an efficient automated negotiator here; we do, however, present an environment to facilitate the design and evaluation of automated negotiators' strategies. The environment, Genius, is a General Environment for Negotiation with Intelligent multi-purpose Usage Simulation. To our knowledge, this is the first environment of its kind that both assists in the design of strategies for automated negotiators and also supports the evaluation process of the agent. Thus, we believe this environment is very useful for agent designers and can take a central part in the process of designing automated agents. While designing agents can be done in any agent oriented software engineering methodology, Genius wraps this in an easy-to-use environment and allows the designers to focus on the development of strategies for negotiation in an open environment with multi-attribute utility functions.

Genius incorporates several mechanisms that aim to support the design of a general automated negotiator; from the initial design, through the evaluation of the agent, to re-design and improvements, based on its performance. The first mechanism is an analytical toolbox, which provides a variety of tools to analyze the performance of agents, the outcome of the negotiation and its dynamics. The second mechanism is a repository of domains and utility functions. Lastly, it also comprises repositories of automated negotiators. A comprehensive description of the tool is provided in Section A.2.

In addition, Genius enables the evaluation of different strategies used by automated agents that were designed using the tool. The user interacts with Genius via a graphical user interface (GUI) and can keep track of the negotiation results with an extensive logging system. This is an important contribution as it allows researchers to empirically and *objectively* compare their agents with others in different domains and settings and validate their results. This in turn allows to generate better automated negotiators, explore different learning and adaptation strategies and opponent models, and collect state-of-the-art negotiating agents, negotiation domains, and preference profiles, and making them available and accessible for the negotiation research community.

We begin by giving an overview of Genius relating to its design.

# A.2 The Genius System

Genius is a General Environment for Negotiation with Intelligent multi-purpose Usage Simulation. The aim of the environment is to facilitate the design of negotiation strategies. Using Genius programmers can focus mainly on the strategy design. This is achieved by Genius providing both a flexible and easy-to-use environment for implementing agents and mechanisms that support the strategy design and analysis of the agents. Moreover, the core of Genius can be incorporated in a larger negotiation support system that is able to fully support the entire negotiation from beginning to end. Examples include the *Pocket Negotiator* [111] and an animated mediator [160]; we give more details in Section 11.3.8 of our conclusions.

The design of Genius is consistent with our definitions in Section 2.2. Genius supports arbitrary protocols, with a focus on *bilateral* negotiation. Genius can represent arbitrary negotiation *domains*, by allowing the user to define both the negotiation *issues* and the associated range of *values*. A common agent API enables the user to design generic automated negotiators, whose preferences can be prescribed by any given *preference profile*.

In the following sections, we describe the detailed and technical architecture of Genius and how it can be used by researchers.

#### A.2.1 Genius' Architecture

Genius provides a flexible simulation environment. Its architecture, presented in Figure A.1, is built from several modules: (a) analysis, (b) repository, (c) logging, and (d) simulation control. The analysis module provides researchers the option to analyze the outcomes using different evaluation metrics. The repository contains three different modules of the negotiation that interact with three analysis modules built into Genius:

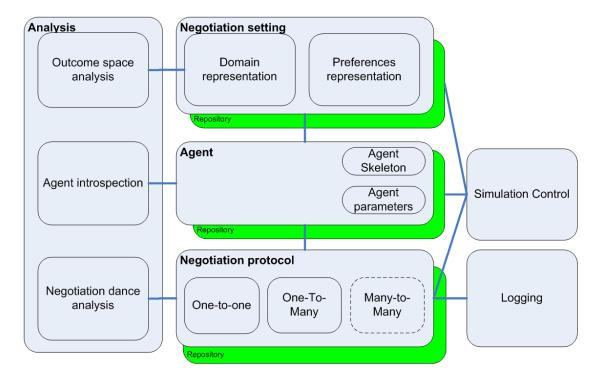


Figure A.1: The high-level architecture of Genius

- 1. Negotiation scenarios, consisting of a negotiation domain with at least two preference profiles defined on that domain. When a negotiation scenario has been specified, Genius is able to perform outcome space analysis on the scenario;
- 2. Negotiating agents that implement the Agent API. Agent introspection allows the agents to sense the negotiation environment;
- 3. Negotiation protocols, both one-to-one, and multilateral. Depending on the particular protocol, Genius can provide negotiation dance analysis to evaluate negotiation characteristics such as fairness, social welfare, and so on.

Finally, the simulation control and logging modules allow researchers to control the simulations, debug it and obtain detailed information.

#### A.2.2 Genius as a Tool for Researchers

Genius enables negotiation between automated agents, as well as people. In this section we describe the use of Genius prior to the negotiation and afterwards.

#### **Preparation Phase**

For automated agents, Genius provides skeleton classes to help designers implement their negotiating agents. It provides functionality to access information about the negotiation domain and the preference profile of the agent. An interaction component of Genius manages the rules of encounter or protocol that regulates the agent's interaction in the negotiation. This allows the agent designer to focus on the design of the agent, and eliminates the need to implement the communication protocol or the negotiation protocol. Existing agents can be easily integrated in Genius by means of adapters.

When designing an automated agent, the designer needs to take into account the settings in which the agent will operate. The setting determines several parameters that dictate the number of negotiators taking part in the negotiation, the time frame of the negotiation, and the issues on which the negotiation is being conducted. The negotiation setting also consists of a set of objectives and issues to be resolved. Various types of issues can be involved, including discrete enumerated value sets, integer-value sets, and real-value sets. The negotiation setting can consist of non-cooperative and cooperative negotiators. Generally speaking, cooperative agents try to maximize their combined joint utilities (see also Chapter 8), while non-cooperative agents try to maximize their own utilities regardless of the other sides' utilities. Finally, the negotiation protocol defines the formal interaction between the negotiators: whether the negotiation is done only once (one-shot) or repeatedly, and how the exchange of offers between the agents is conducted. In addition, the protocol states whether agreements are enforceable or not, and whether the negotiation has a finite or infinite horizon. The negotiation is said to have a finite horizon if the length of every possible history of the negotiation is finite. In this respect, time costs may also be assigned and they may increase or decrease the utility of the negotiator. Genius provides a testbed which allows the designer to easily vary and change these negotiation parameters.

Using Genius a researcher can setup a single negotiation session or a tournament via the GUI simulation (see Figure A.2) using the negotiation domains and preference profiles from a repository and choose strategies for the negotiating parties. For this purpose, a graphical user interface layer provides options to create a negotiation domain and define agent preferences. This also includes defining different preferences for each role.

A preference profile specifies the preferences regarding possible outcomes of an agent. This can be considered a mapping function that maps the outcomes of a negotiation domain on the level of satisfaction of an agent associated with that outcome. The structure of a preference profile, for obvious reasons, resembles that of a domain specification. The tree-like structure enables specification of relative priorities of parts of the tree. Figure A.3 demonstrates how a preference profile can be modified using Genius.

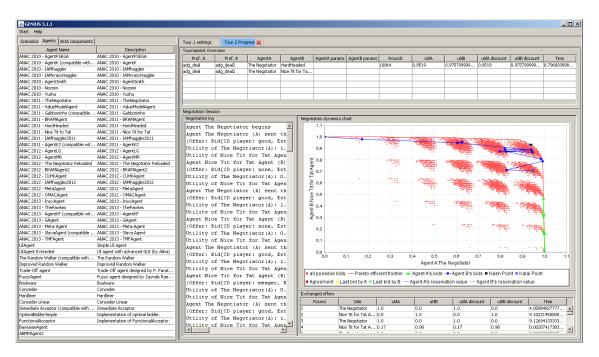


Figure A.2: An example of Genius' main user interface, showing the results of a specific negotiation session.

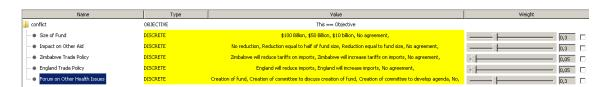


Figure A.3: Setting the preference profile for the *England–Zimbabwe* scenario.

More than one hundred negotiation domains are currently available in the repository of Genius. Each domain has at least two preference profiles required for bilateral negotiations. The number of issues in the domains ranges from 1 to 10, where the largest negotiation domain in the repository is the AMPO vs. City taken from [202], and has over 7,000,000 possible agreements. Issues in the repository have different predictabilities of the evaluation of alternatives. Issues are considered predictable when even though the actual evaluation function for the issue is unknown, it is possible to guess some of its global properties (for more details, see [109, 113]). The repositories of domains and of agents allow agent designers to test their agents on the different domains and against different kinds of agents and strategies.

#### Post-Negotiation Phase

GENIUS provides an analytical toolbox for evaluating negotiation strategies. This allows to review the performance and benchmark results of negotiators that negotiated using the system. The toolbox calculates optimal solutions, such as the Pareto efficient frontier, Nash product and Kalai-Smorodinsky (see Section 2.2.4). These solutions are visually shown to the negotiator or the designer of the automated agent, as depicted in the top right corner of Figure A.2. We can see all the possible agreements in the domain (all dotted areas), where the highest and most right lines denote the Pareto efficient frontier. During the negotiation each side can see the distance of its own offers from this Pareto frontier as well as the distance from previous offers (as shown by the two lines inside the curve). Also, the designer can inspect both agents' proposals using the toolbox. We note that the visualization of the outcome space together with the Pareto frontier is only possible from the external point of view of GENIUS, which has complete information of both negotiating parties. In particular, the agent themselves are not aware of the opponent utility of bids in the outcome space and do not know the location of the Pareto frontier. The researcher however, is presented the external overview provided by Genius that combines the information of both negotiation parties.

Using the analytical toolbox one can analyze the dynamic properties of a negotiation session, with built-in measures such as a classification of negotiation moves (a stepwise analysis of moves) and the sensitivity to a counterpart's preferences measure, as suggested in [109]. For example, one can see whether his/her strategy is concession oriented, i.e., steps are intended to be concessions, but in fact some of these steps might be *unfortunate*, namely, although from the receiver's perception the proposer of the offer is conceding, the offer is actually worse than the previous offer. The result of the analysis can help agent designers improve their agents.

Genius keeps track of over 20 different performance measures for the negotiators, such as the *utility performance* of the agents, the *average time of agreement*, and the *percentage of Pareto-efficient bids*. Social welfare measures, such as *average distance from the outcome to the Pareto-frontier*, *Kalai-point*, and *Nash-point* are included for

all negotiations that result in an agreement. All accuracy measures from Chapter 7 are also implemented in Genius, such as *Pearson correlation*, ranking distance, and average difference between the real and estimated preferences of an agent.

#### A.3 Conclusion

This appendix presents a simulation environment that supports the design of generic automated negotiators. The importance and contribution of Genius is that it provides, in addition to the design of domain-independent agents, a general infrastructure for defining negotiation scenarios, and for evaluating agents. Genius is publicly available<sup>1</sup> and provides researchers a simple and effective tool for designing negotiations' strategies.

Negotiating agents designed using heuristic approaches need extensive evaluation, typically through simulations and empirical analysis, as it is usually hard to predict precisely how the system and the constituent agents will behave in a wide variety of circumstances. To do so, Genius provides an environment for the development of a best practice repository for negotiation techniques. Using Genius, many new state-of-the-art negotiation strategies have been developed. Genius can be used to develop and test agents, and its easy-to-use agent skeleton makes it a suitable platform for negotiating agent development. Moreover, as we show in Appendix B, Genius has proved itself as a valuable and extendable research and analysis tool for tournament analysis. Genius has the ability to run a wide range of different tournaments, an extensive repository of different agents and domains, and it contains standardized protocols and benchmarks.

<sup>1</sup>http://ii.tudelft.nl/genius

## ${f B}$

### THE AUTOMATED NEGOTIATING AGENTS COMPETITION (ANAC)

In Appendix A, we described Genius, an environment to design and analyze automated negotiators. To compare different negotiation settings, Genius requires a variety of different negotiating agents, protocols, and scenarios. With this in mind, we organized ANAC: an international competition based on Genius that challenges researchers to develop successful automated negotiation agents for scenarios where there is no information about the strategies and preferences of the opponents.

We present an in-depth exposition of the design of ANAC and the key insights gained from four annual International Automated Negotiating Agents Competitions (ANAC 2010–2013). The key objectives of ANAC are to advance the state-of-the-art in the area of practical bilateral multi-issue negotiations and to encourage the design of agents that are able to operate effectively across a variety of scenarios. We present an overview of the competition, as well as an exposition of general and contrasting approaches towards negotiation strategies that were adopted by the participants of the competition. Based on analysis in post-tournament experiments, we also provide some insights with regard to effective approaches towards the design of negotiation strategies.

This appendix is based on the following publications:

Tim Baarslag, Koen Hindriks, Catholijn M. Jonker, Sarit Kraus, and Raz Lin. The first automated negotiating agents competition (ANAC 2010). In Takayuki Ito, Minjie Zhang, Valentin Robu, Shaheen Fatima, and Tokuro Matsuo, editors, New Trends in Agent-based Complex Automated Negotiations, Series of Studies in Computational Intelligence, pages 113–135, Berlin, Heidelberg, 2012. Springer-Verlag

Katsuhide Fujita, Takayuki Ito, Tim Baarslag, Koen Hindriks, Catholijn Jonker, Sarit Kraus, and Raz Lin. The second automated negotiating agents competition (ANAC 2011). In Takayuki Ito, Minjie Zhang, Valentin Robu, and Tokuro Matsuo, editors, Complex Automated Negotiations: Theories, Models, and Software Competitions, volume 435 of Studies in Computational Intelligence, pages 183–197. Springer Berlin Heidelberg, 2013

Tim Baarslag, Katsuhide Fujita, Enrico H. Gerding, Koen Hindriks, Takayuki Ito, Nicholas R. Jennings, Catholijn Jonker, Sarit Kraus, Raz Lin, Valentin Robu, and Colin R. Williams. Evaluating practical negotiating agents: Results and analysis of the 2011 international competition. *Artificial Intelligence*, 198(0):73 – 103, May 2013

#### B.1 Introduction

From May 2011 to May 2013 we held the four instances of the International Automated Negotiating Agents Competition (ANAC)<sup>1</sup> [17, 31, 264] in conjunction with the International Conference on Autonomous Agents and Multiagent Systems (AAMAS). This competition follows in the footsteps of a series of successful competitions that aim to advance the state-of-the-art in artificial intelligence (other examples include the Annual Computer Poker Competition<sup>2</sup> and the various Trading Agent Competitions (TAC) [257]). ANAC focuses specifically on the design of practical negotiation strategies. In particular, the overall aim of the competition is to advance the state-of-the-art in the area of bilateral, multi-issue negotiation, with an emphasis on the development of successful automated negotiators in realistic environments with incomplete information (where negotiators do not know their opponent's strategy, nor their preferences) and continuous time (where the negotiation speed and number of negotiation exchanges depends on the computational requirements of the strategy). More specifically still, the principal goals of the competition include: (i) encouraging the design of agents that can proficiently negotiate in a variety of circumstances, (ii) objectively evaluating different negotiation strategies, (iii) exploring different learning and adaptation strategies and opponent models, and (iv) collecting state-ofthe-art negotiating agents and negotiation scenarios, and making them available and accessible as benchmarks for the negotiation research community.

A number of successful negotiation strategies already exist in literature (e.g. [76, 75, 117, 125, 166]; see Chapter 2). However, the results of the different implementations are difficult to compare, as various setups are used for experiments in ad hoc negotiation environments [113, 159]. An additional goal of ANAC is to build a community in which work on negotiating agents can be compared by standardized negotiation benchmarks to evaluate the performance of both new and existing agents.

The competition was established to enable negotiating agents to be evaluated in realistic environments and with a wide variety of opponents and scenarios. Moreover, since the opponents, as well as the scenarios in which negotiation occurs are unknown in advance, competition participants are compelled to design *generic* negotiation agents that perform effectively in a variety of circumstances. These agents, together with a wide range of negotiation scenarios, provide a comprehensive repository against which negotiation agents can be benchmarked. This, in turn, allows the community to push forward the state-of-the-art in the development of automated negotiators and their evaluation and comparison to other automated negotiators.

To achieve this, Genius was developed, which is the underpinning platform of ANAC that allows easy development and integration of existing negotiating agents. As explained in Appendix A, it can be used to simulate individual negotiation sessions,

<sup>1</sup>http://ii.tudelft.nl/anac

<sup>&</sup>lt;sup>2</sup>http://www.computerpokercompetition.org

as well as tournaments between negotiating agents in various negotiation scenarios.

With GENIUS in place, we organized ANAC with the aim of coordinating the research into automated agent design and proficient negotiation strategies for bilateral multiissue closed negotiation, similar to what the TAC [257] achieved for the trading agent problem. We believe ANAC is an important and useful addition to existing negotiation competitions, which are either aimed at human negotiations or have a different focus, as we explained in Section 2.4.2.

In this appendix, we will outline the general rules, goals and results of the ANAC installments. For specific information on agents, scenarios, and scores, we refer to the appendices C through F.

ANAC is held in conjunction with AAMAS, which is a well-suited platform to host the competition, as it is the premier scientific conference for research on autonomous agents and multiagent systems, which includes researchers on automated negotiation. It brings together an international community of researchers that are well-suited to tackle the automated agents negotiation challenges posed by ANAC.

This appendix is organized as follows. Section B.2 provides an overview over the design choices for ANAC, including the model of negotiation, tournament platform and evaluation criteria. The participating agents, the scenarios, and the results of four years of ANAC are described in Section B.3. Section B.4 closes off with a discussion of the implications of ANAC.

#### B.2 General Design of ANAC

Our aim in designing ANAC is to provide a strategic challenge on multiple accounts. We begin by describing the challenges set forth by ANAC, and the negotiation model that is used during each negotiation encounter. After that, we describe how the competition tournament is formed as a series of such encounters.

One of the goals of ANAC is to encourage the design of agents that can negotiate in a variety of circumstances. This means the agents should be able to negotiate against any type of opponent within arbitrary domains. Such an open environment lacks a central mechanism for controlling the agents' behavior, and the agents may encounter different types of opponents with different characteristics. Therefore, the participating automated negotiation agents should be capable of negotiating proficiently with opponents that are diverse in their behavior and negotiate in a different manner.

The negotiation model behind ANAC is in line with our definitions in Section 2.2: we consider *bilateral* negotiations using the alternating-offers protocol, in which the utilities of the players are *additive*. The design of the competition was focused on the development of negotiating strategies, rather than other aspects of the

negotiation process (though not less important aspects) such as preference elicitation, argumentation or mediation. The setup of ANAC was designed to make a balance between several concerns, including:

- Strategic challenge: the game should present difficult negotiation domains in a real—world setting with real—time deadlines.
- Multiplicity of issues on different domains, with a priori unknown opponent preferences.
- Realism: realistic domains with varying opponent preferences.
- Clarity of rules, negotiation protocols, and agent implementation details.

#### B.2.1 Tournament Platform

As a tournament platform to run and analyze the negotiations, we use the Genius environment<sup>3</sup>. Genius is a research tool for automated multi-issue negotiation, that facilitates the design and evaluation of automated negotiators' strategies. It also provides an easily accessible framework to develop negotiating agents via a public API. This setup makes it straightforward to implement an agent and to focus on the development of strategies that work in a general environment.

Each participating team has to design and build a negotiation agent using the Genius framework. Genius incorporates several mechanisms that support the design of a general automated negotiator for ANAC. The first mechanism is an analytical toolbox, which provides a variety of tools to analyze the performance of agents, the outcome of the negotiation and its dynamics. The second mechanism is a repository of scenarios. Lastly, it also comprises repositories of automated negotiators. In addition, Genius enables the evaluation of different strategies used by automated agents that were designed using the tool. This is an important contribution as it allows researchers to empirically and *objectively* compare their agents with others in different domains and settings.

As we mentioned in Section A.2, the Genius framework provides skeleton classes to facilitate the design of negotiating agents. Other aspects of negotiation – specifying information about the domain and preferences, sending messages between the negotiators while obeying a specified negotiation protocol, declaring an agreement – is handled by the negotiation environment. This allows the agent's designer to focus on the implementation of the agent. The agent's designer only needs to implement an agent interface provided by the Genius framework. In essence, the agent's developer implements two methods: one for receiving a proposal, and one for making a proposal. The rest of the interaction between the agents is controlled by Genius.

<sup>&</sup>lt;sup>3</sup>See Appendix A and http://ii.tudelft.nl/genius

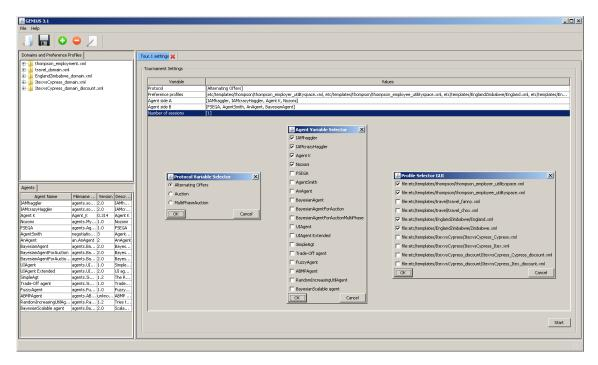


Figure B.1: Setting up a tournament session for ANAC 2010 involves choosing a protocol, the participating agents, and appropriate preference profiles.

Genius is freely available to the ANAC participants and researchers to develop and test their agent. Table B.1 gives an overview of the most important information that was available to the agent through the API provided by Genius.

The flexibility provided by the built—in general repository makes Genius an effective tournament platform. The contestants of ANAC are able to upload their agent source code (or even compiled code) to the ANAC organizers. The agents are then added to the Genius repository. The ANAC agents and domains are bundled in the Genius repository and released to the public after the tournament. Genius also provides a uniform, standardized negotiation protocol and scoring system, as every developing team implements the agent inside the same Genius environment.

GENIUS supports a number of different protocols, such as the alternating offers protocol, one-to-many auctions, and many-to-many auctions. See Figure B.1 for an overview of the types of tournaments that can be run.

The analytical toolbox of Genius (see Figure B.2) provides a method to evaluate the negotiation strategies employed by the ANAC participants. The toolbox gives valuable graphical information during the negotiation sessions, including: Pareto optimal solutions, Nash product, Kalai-Smorodinsky. The negotiation logging system gives insight into the agent's reasoning process and can help improve the agent code. When a particular negotiation has finished, an entry is added to the tournament overview, containing information about the number of rounds used, and both utilities associated with the agreement that was reached by the agents. This information can

#### Agent

Action chooseAction()

Enables the agent to offer a bid to the opponent.

String getName()

Returns the name of the agent.

Timeline getTimeline()

Gets information about possible time constraints.

Double getUtility(Bid bid)

Computes the *discounted* utility of a bid, given the current Timeline.

UtilitySpace getUtilitySpace()

Gets the preference profile of the agent.

receiveMessage(Action opponentAction) Informs the agent about the opponent's action.

#### Bid

Value getValue(Issue issue)

Returns the selected value of a given issue in the current bid.

setValue(Issue issue, Value value) Sets the value of an issue.

#### Domain

List<Issue> getIssues()

Gets all issues of the negotiation domain.

#### IssueDiscrete (implements Issue)

String getDescription()

Returns a short description of the issue.

String getName()

Returns the name of the issue.

List<ValueDiscrete> getValues()

Returns all values associated with this issue.

#### Timeline

Double getElapsedSeconds()

Returns the seconds that have elapsed since the start of the negotiation.

Double getTime()

Gets the normalized elapsed time in [0, 1].

#### **UtilitySpace**

Double getDiscountFactor()

Gets the discount factor.

Double getReservationValue()

Gets the agent's reservation value.

Double getUtility(Bid bid)

Computes the utility of a given bid.

#### ValueDiscrete (implements Value)

String getValue()

Returns the text representation of this value.

Table B.1: Highlighted functionality of the API available to the agent in order to access information about the negotiation environment and its preferences.

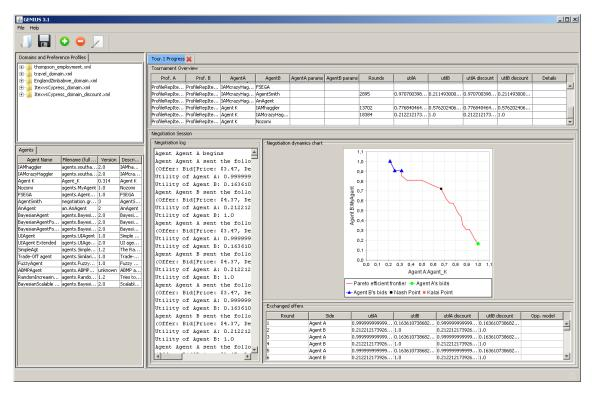


Figure B.2: A tournament session with the ANAC 2010 agents playing on the ANAC 2010 scenarios using the GENIUS interface.

be used to assess the optimality of the agreements reached, either for both agents, or for each agent individually. The result of the analysis can help new agent designers to improve their agents as they play against previous ANAC strategies.

#### **B.2.2** Competition Scenarios

The competition is targeted towards modeling multi-issue negotiations in uncertain, open environments, in which agents do not know the preferences of their opponent. The various characteristics of a negotiation scenario such as size, number of issues, opposition and discount factor can have a significant influence on the negotiation outcome (see also Section 2.2.3 and 2.2.4). Due to the sensitivity to the negotiation specifics, negotiation strategies have to be assessed on negotiation domains of various sizes and of various complexity [113].

Therefore, in order to ensure a good spread of negotiation characteristics, and to reduce any possible bias on the part of the organizers, we gathered the domains and profiles from the participants in the competition.<sup>4</sup> Specifically, in addition to submitting their agents, each participant submitted a scenario, consisting of both a

<sup>&</sup>lt;sup>4</sup>For ANAC 2010, there was only one final round, and the domains and preference profiles used during the competition were designed by the organizing team.

domain and a pair of utility functions. We then use the scenarios submitted by the participants to run the tournament.

In all years, the scenarios are unknown to the agents prior to the tournament and the agents receive no information about their opponent's preferences during the tournament. Because ANAC is aimed towards multi-issue negotiations under uncertainty in open environments, we encourage participants to submit domains and profiles with a good spread of the relevant parameters, such as the number of issues, the number of possible proposals and the opposition of the domain. Another degree of uncertainty is the strategies used by the opponents. Thus, although it is possible to learn from the agents and domains of previous years, successful agents submitted to ANAC have to be flexible and domain-independent.

The domains and utility functions used during the competition were not known in advance and were designed by the participants themselves. Therefore, in a given negotiation, an agent does not know the utility function of its opponent, apart from that the fact that it is additive. In more detail, the participants have no prior knowledge of the distribution over the function's parameters and, furthermore, they do not even know the opponent's preference ordering over the values for an individual issue. The pairs of utility functions which form a scenario are designed by the participants (who also develop the agents), but the rules prohibit designing an agent to detect a particular scenario (and therefore the opponent's utility function) based on knowledge of such a pair of functions. Furthermore, the scenarios were changed during the updating period so that the finalists would not benefit from tuning their strategies to the scenarios of the qualifying round.

We approach the overall design of ANAC to comply with the goals that were described in Section B.1.

#### **B.2.3** Running ANAC

Due to the constant evolving nature of ANAC, the specific ANAC setup and rules are slightly different every year; however, in general, the timeline of ANAC consists of three phases: the qualifying round, the updating period and the final round. An agent's success is measured according to the average utility achieved in all negotiations of the tournament for which it is scheduled.

First, a qualifying round is played in order to select the best 8 agents from the agents that are submitted by the participating teams. Since ANAC 2010, each participant also submits a domain and pair of utility functions for that domain. All these scenarios are used in the qualifying rounds. For each of these scenarios, negotiations are carried out between all pairings of the agents. The 8 agents that achieve the best average scores during qualifying are selected as participants for the final round.

Our evaluation metric is defined as follows. Every agent A plays against all other

agents, but A will not play itself. The score for A is averaged over all trials, alternating between the two preference profiles defined on every domain (see Section B.2.2). For example, on the *Itex vs. Cypress* domain (Table C.3), A will play both as *Itex* and as *Cypress* against all others. Note that these averages are taken over all negotiations, excluding those in which both agents use the same strategy (i.e. excluding self-play). Therefore, the average score  $U_{\Omega}(A)$  of agent A in scenario  $\Omega$  is given formally by:

$$U_{\Omega}(A) = \frac{\sum_{B \in P, A \neq B} U_{\Omega}(A, B)}{(|P| - 1)}$$
(B.1)

where P is the set of players and  $U_{\Omega}(A, B)$  is the utility achieved by player A against player B in scenario  $\Omega$ .

Note that with the exception of ANAC 2013<sup>5</sup>, we only consider situations where the player can perform this learning within a negotiation session and that any learning cannot be used between different negotiation encounters. This is done so that agents need to be designed to deal with unknown opponents. In order to prevent the agents learning across instances, the competition is set up so that a new agent instance is created for each negotiation. The rules prohibit the agents storing data on disk, and they are prevented from communicating via the Internet.

Agents can be disqualified for violating the spirit of fair play. The competition rules allowed multiple entries from a single institution but required each agent to be developed independently. Furthermore it was prohibited to design an agent that benefits some other specific agent (c.f. the work on collusion in the Iterated Prisoner's Dilemma competitions in 2004 and 2005 [212]).

#### **B.3** The ANAC Installments

Every year, new features are incorporated into the competition environment to increase realism and to encourage the development of flexible and practical negotiation agents. After every ANAC, the participating teams have a closing discussion, yielding valuable suggestions for improving the design of following ANAC competitions, introducing small innovations every year. We shortly describe four years of ANAC, with a focus on ANAC 2010 and 2011, since their results and resources are used most often in this thesis. For more details, we refer to Appendix C–F.

#### B.3.1 ANAC 2010

ANAC started in 2010 as a joint project of the universities of Delft and Bar-Ilan and had seven participating teams from five different universities, as listed in Table C.1 of

<sup>&</sup>lt;sup>5</sup>For ANAC 2013, we allowed partial learning across domains, as described in Section B.3.4

Appendix C. It was held at the Ninth International Conference on Autonomous Agents and Multiagent Systems (AAMAS 2010) in Toronto, Canada, with presentations of the participating teams and a closing discussion.

ANAC 2010 was the only instance of ANAC without a qualifying round and in which the organizers selected the negotiation scenarios instead of the participants. Three different scenarios were selected, which can be viewed in Table C.3 and are visually depicted in Figure C.1.

The scores of every agent in ANAC 2010 are listed in Table C.2. Agent K won ANAC 2010 by a relatively large margin, yet it only managed to dominate on the *Travel* domain. On both *Itex vs. Cypress* and *England–Zimbabwe* scenarios, it earned second place after *Nozomi* and *Yushu*, respectively. However, *Agent K* won the competition due to its consistent high scores in all domains. Only *IAMhaggler* managed to mirror this consistent scoring on all three domains.

Note that for ANAC 2010 only, the final scores are normalized per domain. The utility is normalized for every profile, using the maximum and minimum utility achieved by all other agents. This gives a score per profile, which is averaged over the two profiles in the domain to give an overall normalized domain score. The domain score is then averaged over all trials and yields the final score of the agents. Due to the normalization of the scores, the lowest possible score is 0 and the highest is 1 for every domain. The fact that the maximum and minimum score are not always achieved by ANAC 2010 agents is due to the non-deterministic behavior of the agents: the top ranking agent on one domain does not always obtain the maximum score on every trial.

Table B.2 gives a more detailed overview of the strategy of all agents. Note that most of the agents are non-deterministic, which is relevant for the experiments in this thesis since it introduces noise in the tournament results. To illustrate: during a negotiation,  $Agent\ K$  may decide on a certain proposal target. But if it previously received better offers B, then it will counteroffer a random offer taken from B. Otherwise, it will also select a random proposal; in this case it will choose any offer that satisfies its proposal target. Most agents have a similar mechanism, which we elaborate on in Chapter 3: when they are indifferent between certain offers, they will choose randomly.

All agents of ANAC 2010, except for *IAMcrazyHaggler*, make concessions when the deadline approaches. Because a break-off yields zero utility for both agents, an agent that waits until the end of the negotiation takes a substantial risk. The other agent may not know that the deadline is approaching and may not concede fast enough. In addition, either the acceptance of a proposal or the (acceptable) counter-offer may be received when the game is already over. In the same manner, a real-time deadline also makes it necessary to employ a mechanism for deciding when to accept an offer.

We study the inclination of the agents of ANAC to exhibit either risk averse or risk seeking behavior in more detail in Chapter 8. In order to get a good picture of the

Agent	Time dependent	Learning method	Acceptance criteria	Deterministic
Agent K	Yes	All proposals	Time/Utility	No
Yushu	Yes	Best proposals	Time/Utility	No
Nozomi	No	Match compromises	Time/Utility	No
IAMhaggler	Yes	Bayesian learning	Utility	No
FSEGA	Yes	Bayesian learning	Utility	Yes
IAM crazy Haggler	No	None	Utility	No
Agent Smith	Yes	Learn weights	Time/Utility	Yes

Table B.2: Strategy details of the agents that participated in ANAC 2010. Listed details are: (1) whether the strategies change their proposals according to the remaining time; (2) what kind of learning method is used; (3) whether the agents take the offer's utility or remaining time into account when accepting; (4) whether the agents are deterministic.

	Break			
Agent	Itex-Cyp	Eng-Zimb	Travel	Avg.
Agent K	22%	6%	63%	30%
Yushu	36%	0%	90%	42%
Nozomi	25%	17%	75%	39%
IAMhaggler	11%	0%	63%	25%
FSEGA	22%	0%	100%	41%
IAM crazy Haggler	72%	23%	83%	59%
Agent Smith	0%	0%	98%	33%

Table B.3: Percentage of all failed negotiations of every agent per domain.

risk management of the agents, we consider here the number of break-offs that occur for every agent. Table B.3 lists for each agent the percentage of negotiations that result in a break-off. All break-offs occur due to the deadline being reached or an occasional agent crash on a big domain.

The number of break-offs in the Travel domain stands out compared to the other domains. Recall that this is the biggest domain of ANAC 2010, with 188,160 possible proposals. Most of the agents had problems dealing with this domain. With such a large domain, it becomes unfeasible to enumerate all proposals or to work with an elaborate opponent model. For example the FSEGA agent was unable to finish a single negotiation. Only  $Agent\ K$ , Nozomi and IAM(crazy)Haggler were able to effectively negotiate with each other on this domain, which resulted in less break-offs for them, hence their higher scores.

With respect to the number of break-offs, *IAMHaggler* performs very well on all domains, while *IAMcrazyHaggler* ranks as the worst of all agents. This is to be

expected, as its proposal generating mechanism does not take into account the time or the opponent (see Section C.1 for an overview of its strategy). There is an interesting trade-off here: when *IAMcrazyHaggler* manages to reach an agreement, it always scores a utility of at least 0.9, but most of the time it scores 0 because the opponent will not budge.

The exact opposite of IAMcrazyHaggler is the strategy of Agent Smith. Because of an implementation error, Agent Smith accepts any proposal after two minutes, instead of three minutes. This explains why it did not have any break-offs on Itex vs. Cypress and England–Zimbabwe. The reason for the break-offs on the Travel domain is due to crashing of its opponent model. The importance of the timing aspects is underlined by the performance of Agent Smith: a small timing error resulted in very poor scoring on all three domains.

#### B.3.2 ANAC 2011

The local organization of ANAC 2011 was in the hands of the winner of 2010, Nagoya Institute of Technology. Eighteen teams (as compared to seven in the first competition) submitted negotiating agents to the tournament, which was held during the Tenth International Conference on Autonomous Agents and Multiagent Systems (AAMAS 2011) in Taipei, Taiwan. The teams came from seven different institutes (University of Alcalá, Bar-Ilan University, Ben-Gurion University, Politehnica University of Bucharest, Delft University of Technology, Nagoya Institute of Technology, and University of Southampton) and six different countries (Spain, Israel, Romania, the Netherlands, Japan, and the United Kingdom).

In contrast to the first competition, ANAC 2011 introduced a discount factor for some of the scenarios, to incentivize the agents to have more interesting negotiations with faster deals (see Section 2.2.3). Agents still needed to operate in both discounted and undiscounted settings: the discount factor was disabled (i.e., equal to 1) for half of the scenarios; for the other half, the discount factor was decided randomly.

In ANAC 2010, the agents had three minutes *each* to deliberate. This meant the agents had to keep track of both their own time and the time the opponent had left. For ANAC 2011 and onwards, we elected a simpler protocol where both agents have a shared time-line of three minutes. This means that, if one agent causes a delay, this will affect both agents equally, both in terms of the discounting and getting closer to the deadline.

This time, the participants submitted one agent and one negotiation scenario. Eight of these teams continued to the finals after undergoing a qualifying round (see Table D.1 of Appendix D). The qualifying round consisted of the 18 agents that were submitted to the competition. For each pair of agents, under each utility function, we ran a total of 3 negotiations. By averaging over all the scores achieved by each agent

(against all opponents and using all utility functions), eight finalists were selected based on their average scores.

Between the rounds, we allow a number of weeks as an updating period, in which the 8 selected finalists were given the chance to improve their agents for the final round. The detailed results and all scenarios for the qualifying round were revealed to all finalists, and they could use this additional information to tune their agents.

Since there were 18 agents, which each negotiate against 17 other agents, in 18 different domains, a single tournament in the qualifying round consists of  $18 \times 17/2 \times 2 \times 18 = 5508$  negotiation sessions.<sup>6</sup> To reduce the effect of variation in the results, the tournament was repeated 3 times, leading to a total of 16,524 negotiation sessions, each with a time limit of three minutes. In order to complete such an extensive set of tournaments within a limited time frame, we used five high-spec computers, made available by Nagoya Institute of Technology. Specifically, each of these machines contained an *Intel Core i7* CPU and at least 4GB of DDR3 memory. Allocating the entire tournament took one month to run.

It is notable that *Gahboninho* was the clear winner of the qualifying round (see Table D.1). As we discuss in Chapter 8, we believe its strong performance is partly due to the learning approach it adopts, in an attempt to determine whether the opponent is cooperative.

The tournament among 8 finalists was played on the 8 scenarios submitted by all finalists (cf. Table D.3). The entire set of pairwise matches were played among 8 agents, and the final ranking of ANAC 2011 was decided. We matched each pair of finalists, under each utility function, a total of 30 times. In the final, a single tournament consists of  $8 \times 7/2 \times 2 \times 8 = 448$  negotiation sessions. Table D.2 summarizes the means, standard deviations, and 95% confidence interval bounds for the results of each agent, taken over the 30 iterations.<sup>7</sup> In common with the approach used in the qualifying round, all agents use both of the profiles that are linked to a scenario. Note the small differences of the scores of the agents in positions 4 to 7. Specifically, there is no statistically significant difference between the utilities achieved by Agent K2, The Negotiator, BRAMAgent, and the Nice Tit for Tat Agent.

The shape of the outcome space of each scenario is presented graphically in Figure D.1 and D.2. In more detail, very large scenarios, such as the *Energy* scenario, are displayed with a large number of points representing the many possible agreements, whereas smaller scenarios, such as *Nice Or Die*, have only very few points. Furthermore, scenarios which have a high mean distance to the Pareto frontier, such

 $<sup>^6</sup>$ The combinations of 18 agents are  $18 \times 17/2$ , however, agents play each domain against each other twice (once for each profile).

<sup>&</sup>lt;sup>7</sup>The standard deviations and confidence intervals are calculated based on the variance of the utilities across the 30 iterations of the tournament (after being averaged over all of the scenarios). Therefore they only measure the variance across complete tournaments, which may be due to intentional randomness within the agents' strategies or stochastic effects that are present in the tournament setup.

${f Agent}$	Nice or Die	Laptop	Company Acquisition	Grocery	Amsterdam	Camera	Car	Energy
HardHeaded	0.571	0.669	0.749	0.724	0.870	0.811	0.958	0.637
Gahboninho	0.546	0.730	0.752	0.668	0.929	0.665	0.946	0.682
IAMhaggler 2011	0.300	0.750	0.813	0.726	0.781	0.715	0.864	0.543
$Agent \ K2$	0.429	0.655	0.788	0.717	0.750	0.727	0.921	0.459
The Negotiator	0.320	0.651	0.757	0.733	0.791	0.742	0.930	0.519
BRAMAgent	0.571	0.631	0.747	0.725	0.792	0.739	0.803	0.432
Nice Tit for Tat Agent	0.425	0.668	0.772	0.753	0.739	0.774	0.786	0.509
Value Model Agent	0.137	0.641	0.764	0.765	0.857	0.781	0.951	0.037

Table B.4: Detailed scores of every agent in each scenario in the final round of ANAC 2011. Bold text is used to emphasize the best score achieved in each scenario.

as the *Grocery* and *Camera* scenarios, appear very scattered, whereas those with a low mean distance, such as the *Company Acquisition* scenario, are much more tightly clustered. The other 10 scenarios (which were eliminated along with their agents in the qualifying round) contained broadly similar characteristics to those of the final 8 scenarios. Therefore, since the final 8 scenarios capture a good distribution of the characteristics we would like to examine, we consider only these scenarios in the rest of this thesis.

The average score achieved by each agent in each scenario is given in Table B.4, and presented visually in Figure B.3. In the finals, *HardHeaded* proved to be the winner, with a score of 0.749. Figure B.3 clearly shows that in most scenarios the margin between the worst and the best agents was minimal. Specifically, in 6 of the 8 scenarios, the worst agent achieved no less than 80% of the best agent's score. The remaining two scenarios that had a much greater range of results were also the scenarios with the greatest opposition between the two utility functions. We see that winning the competition does not require the agent to win in all or even most scenarios. The results presented in Table B.4 and Figure B.3 show that the winning *HardHeaded* agent did not win in the majority of the scenarios (it only did so in 3 out of 8). The runner-up, *Gahboninho*, had the highest utility in 2 of the scenarios

<sup>&</sup>lt;sup>8</sup>There are a number of reasons why the winner in the final round was different to the qualifying round. Firstly, the set of scenarios used in the final was smaller than in the qualifying round, and it is possible that the final scenarios were more favorable to the *HardHeaded* agent. Secondly, the set of participating agents was smaller, and furthermore, due to the elimination of the lower scoring agents, those agents that remain were more competitive. Finally, it is possible that the agents were modified between the two rounds.

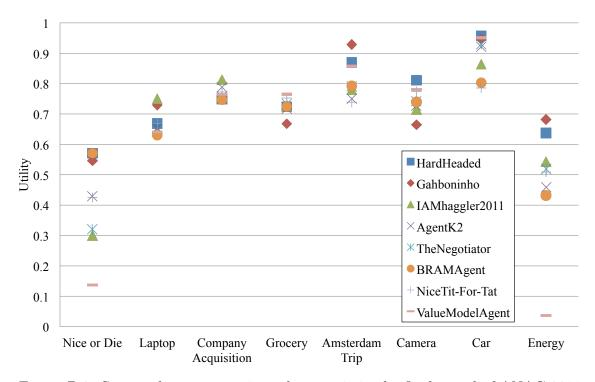


Figure B.3: Scores of every agent in each scenario in the final round of ANAC 2011.

in the finals. As long as an agent wins by a large margin in those scenarios where it comes first, it can win the entire competition. IAMhaggler2011 won the Company Acquisition and Laptop scenarios where there is a low discount factor; therefore, IAMhaggler2011 is well suited to cases where agreements need to be reached quickly. Its high degree of adaptivity enables the agent to reach efficient agreements, even in large domains, or in scenarios that are subject to considerable time discounting. However, while IAMhaggler2011 performed well in general, this did not secure it a winning position overall, nor in many of the specific scenarios. The Nice Tit for Tat Agent performed rather poorly overall. The failure of this agent is due to its relative cooperativeness, i.e. willingness to adapt to the opponent's demands. We come back to this kind of reasoning in Chapter 8.

Interestingly, the results show no clear connection between the discount factor and the diversity in performance. This could be due to the fact that the most discounted scenarios (i.e. Laptop and Company Acquisition, which have the lowest discount factor) also have weak opposition and small domains, meaning that win-win agreements can be easily found. It would be interesting to apply the discount factor to other types of scenarios as well (i.e., with larger domains and stronger opposition), to see the impact of the discount factor in more challenging settings.

#### B.3.3 ANAC 2012

For ANAC 2012, 17 teams entered from 8 different institutions from 5 countries (China, Israel, Netherlands, Japan, United Kingdom); see Table E.1. The University of Southampton was the local organizer of this tournament, which was co-located with the Eleventh International Conference on Autonomous Agents and Multiagent Systems (AAMAS 2012) in Valencia, Spain.

For the qualifying round, negotiations were carried out for every combination of the 17 participants on 18 negotiation scenarios (17 submitted this year, plus the *Travel* domain from 2010). Each negotiation was repeated 10 times to establish statistical significance, which resulted in a total of 52020 negotiations.

In 2012, the competition introduced a private reservation value as part of the tournament (see Section 2.2.3). When an agent failed to reach an agreement by the deadline, or if one of the agents terminated the negotiation, both received their reservation value instead of zero utility. The reservation value could be different for each agent and for each negotiation scenario. Each agent only knew its own reservation value, and not that of its opponent. The reservation value was discounted in the same way that an agreement would be in ANAC 2011. This made it rational, in certain circumstances, for an agent to terminate an agreement early, in order to take the reservation value with a smaller loss due to discounting.

For the final round, 8 agents were selected, together with 24 base scenarios (17 submitted this year, 5 from 2011, and 2 from 2010). There were 13 scenarios that featured for the first time in ANAC 2012, which are shown in Table E.3. The number of issues varied between 1 and 8. The 17 domains that were used to run the competition had anywhere between 3 and 390,625 possible outcomes. From each base scenario, three new scenarios were generated with different values for the discount factor (either 0.5, 0.75, or 1) and for reservation value (either 0, 0.25, or 0.5), resulting in 72 scenarios in total. The entire setup was again repeated 10 times to establish statistical significance, resulting in 46080 negotiations.

In this thesis, we do not study negotiation settings with reservation values other than zero (except for Chapter 9 on optimal bidding strategies with unknown reservation values). We do, however, employ agents and scenarios from ANAC 2012 throughout this thesis. When we do, we remove the reservation values from the preference specifications to ensure compatibility with the ANAC 2010 and 2011 agents.

#### B.3.4 ANAC 2013

ANAC 2013 had 19 participating teams from 8 different institutions. The local organizing committee responsible for ANAC 2013 was Ben Gurion University of the Negev, and the tournament was held during the Twelfth International Conference on Autonomous Agents and Multiagent Systems (AAMAS 2013) in Saint Paul,

Minnesota, USA. The qualification round was played on 11 domains that were randomly selected from the submissions (see Table F.1). Each negotiation was repeated 10 times to establish statistical significance and to allow learning. Thus, every pair of agents played 20 times in each domain, totaling 75240 negotiations.

The finals contained 7 agents, who were pitted on 18 different negotiation scenarios (12 submitted this year, plus 6 from 2012), which led to a total of 15120 negotiations. The ANAC 2013 domains contained between 1 and 7 issues, creating an outcome space of 3 to 56,700 possible outcomes (see Table F.3 and Figure F.1, F.2).

In 2013, we allowed agents to save information during and after negotiation session, and load it at the beginning of new session on the same domain and profile. Agents could use this information to learn about and adapt to the negotiation domains over time. As with the reservation values that were introduced in ANAC 2012, we do not explore this further in this thesis.

#### B.4 Conclusion

We described the goals and results of four installments of the International Automated Negotiating Agents Competition (ANAC). The main purpose of ANAC is to motivate research in the area of bilateral multi-issue negotiations, with an emphasis on the practical design and development of successful automated negotiating agents. Additional goals include: collecting and objectively evaluating different state-of-the-art negotiation strategies and opponent models, defining a wide variety of benchmark negotiation scenarios, and making them available to the negotiation research community.

Based on the submissions and the process of running the competition, as well as the post-tournament analysis reported in this thesis, we believe that this competition serves its purposes. The past competitions were successful events, enriching the research field on practical automated negotiation in line with the aims as set out in Section B.1. In particular, the widespread availability of efficient, general and domain-independent automated negotiators, which this tournament has achieved, has the advantages of minimizing the effort required for adaptation of a general automated negotiator to a new domain. Furthermore, the availability of the different agents allows researchers to have an objective measure to assist them in validating and testing the effectiveness of future automated negotiators.

One of the successes of ANAC lies in the development of state-of-the-art negotiation strategies that co—evolve every year. The four incarnations of ANAC already yielded more than 60 new strategies and scenarios which can be used as benchmarks to test the efficacy of subsequent work in this area, and we expect the trend of increasing participation to continue in the next years.

Not only can we learn from the strategy concepts introduced in ANAC, we also gain

understanding in the correct setup of a negotiation competition, which in turn gives great insights into the deciding factors in the success of a negotiation agent.

The development of Genius is crucial to the organization of ANAC and conversely, ANAC also advances the development of Genius. Moreover, Genius has proved itself as a valuable and extendable research and analysis tool for (post) tournament analysis. The success of ANAC underlines the importance of a flexible and versatile negotiation simulation environment such as Genius. Genius has the ability to run a wide range of different tournaments, an extensive repository of different agents and domains, and it contains standardized protocols and a scoring system, thus making it the perfect tournament platform for ANAC. Every year since 2010, we release a new, public build of Genius<sup>9</sup> containing all relevant aspects of ANAC. In particular, this includes all domains, preference profiles and agents that were used in the competition, in addition to the proposed improvements that were decided upon during the yearly discussions. Consequently, this makes it possible for the negotiation research community to do a complete re-run of ANAC and to perform subsequent in-depth analysis of other facets of negotiation encounters.

<sup>&</sup>lt;sup>9</sup>http://ii.tudelft.nl/genius

# C

### ANAC 2010

In the appendices C through F, we outline the main results of the four Automated Negotiating Agents Competitions (ANAC) that we organized between 2010 and 2013. We mainly focus on the participants, scenarios and results of the finals of each competition, with an emphasis on ANAC 2010 and 2011, since these are the results and resources most often used in this thesis.

The first installment of ANAC was in 2010 and was comprised of seven participating teams from five different universities, as listed in Table C.1.

The normalized domain scores of every agent in ANAC 2010 are listed in Table C.2. The normalized domain score is obtained by averaging the score against the other agents on multiple trials. All agents use both of the profiles that are linked to a domain. The final score is listed in the last column, thus making  $Agent\ K$  the winner of ANAC 2010.

Agent	Affiliation		
IAMhaggler	University of Southampton		
IAM crazy Haggler	University of Southampton		
Agent K	Nagoya Institute of Technology		
Nozomi	Nagoya Institute of Technology		
FSEGA	Babes Bolyai University		
Agent Smith	Delft University of Technology		
Yushu	University of Massachusetts Amherst		

Table C.1: Participating teams of ANAC 2010.

		Score per domain				
Rank	Agent	Itex-Cyp	Eng-Zimb	Travel	Avg.	
1	Agent K	0.901	0.712	0.685	0.766	
2	Yushu	0.662	1.000	0.250	0.637	
3	Nozomi	0.929	0.351	0.516	0.599	
4	IAMhaggler	0.668	0.551	0.500	0.573	
5	FSEGA	0.722	0.406	0	0.376	
6	IAM crazy Haggler	0.097	0.397	0.431	0.308	
7	Agent Smith	0.069	0.053	0	0.041	

Table C.2: Final scores and domain scores of every ANAC 2010 agent.

#### C.1 Agents

We continue to report on the individual strategies of the ANAC 2010 agents, starting with the winner. We compare the strategies by highlighting both common and contrasting approaches taken in the general strategic design. We are concerned with the following aspects of proposal strategies:

#### 1. Proposal behavior.

For every agent, we give a brief overview of the basic decisions that comprise the agents' inner proposal loop. We also describe the criteria for accepting an offer. Either of the two can be decided in a deterministic or non-deterministic manner.

#### 2. Learning.

In order to reach an advantageous negotiation agreement, it is beneficial to have as much information about the preference profile of an opponent as possible. If an agent can take into consideration the opponent's interests and learn during their interactions, then their utility might increase [269]. Because of the closed negotiation setting of ANAC, the negotiating parties exchange only proposals, but they do not share any information about their preferences. To overcome this problem, a negotiating agent may try to obtain a model of the preference profile of its opponent by means of learning. For the participating agents, we are concerned how their strategies model the opponent.

#### 3. Timing aspects.

There are substantial risks associated with delaying the submission of a proposal at the end of the negotiation. These risks arise from unpredictable delays and can cause proposals to be received when the game is already over. Agents can try to estimate the length of their negotiation cycles to cope with these risks. The agents can then concede in the final phase of the negotiation, or place

their proposals in some calculated amount of time before the end. We examine whether the agents make any predictions on how many time is left and how they use this information.

#### Agent K

The proposal mechanism of  $Agent\ K$  [131] works as follows: based on the previous proposals of the opponent and the time that is left, it sets a so-called proposal target (initially set to 1). If it already received an offer that matches at least the utility of the proposal target, it will offer this proposal to improve the chances of acceptance. Otherwise, it searches for random proposals that are at at least as good as the proposal target. If no such proposals are found, the proposal target is slightly lowered.

The agent has a sophisticated mechanism to accept an offer. It uses the mean and variance of the utility of all received offers, and then tries to determine the best offer it might receive in the future and sets its proposal target accordingly. It then accepts or rejects the offer, based on the probability that a better offer might be proposed. For more information and technical details on  $Agent\ K$ , see [131].

#### Yushu

Yushu [4] is a fairly simple agent that makes use of a target utility to make its next offer. As a learning mechanism, it uses the ten best proposals made by the opponent, called suggested proposals. It also makes an estimate of how many rounds are still left for the negotiation. Combining this information, Yushu obtains the target utility. It also keeps track of the acceptability-rate: the minimum utility it is willing to accept. To set the acceptability-rate, Yushu first finds the best possible utility that can be obtained in the domain, and accepts no less than 96% of it. When the number of estimated future rounds becomes short, this percentage is lowered to 92%.

The agent can only accept a proposal when the offered utility is above the target utility or when the utility reaches the acceptability-rate. Provided that either of the two is the case it accepts, when there are less than eight rounds left. When there is more time, it will accept only if it cannot find a suggested proposal with a better utility. If a better suggested proposal is available, it will offer that instead.

#### Nozomi

The proposal strategy of *Nozomi* [131] starts with an offer of maximum utility. It defines the gap between two parties as the differences in utility of their last offers. Depending on the gap and time that is left, it then chooses to make a certain proposal

type, such as making a compromise, or staying put. *Nozomi* keeps track of the compromises made, but the agent does not model the utility function of the opponent.

The agent splits the negotiation into four intervals around 50%, 80% and 90% of the negotiation time. Based on previous offers, the gap between the two parties, and the time that is left in the negotiation, it will choose whether to accept an offer or reject it.

#### IAMHaggler and IAMcrazyHaggler

IAMhaggler and IAMcrazyHaggler (cf. [261]) are both implementations of a framework called SouthamptonAgent, thus creating a lot of similarity between the two agents. The SouthamptonAgent provides standard methods for handling offers, proposing offers and keeping track of time. The framework is the only one that also keeps track of the time that the opponent uses.

IAMcrazyHaggler is a very simple take-it-or-leave-it strategy: it will make random proposals with a utility that is above a constant threshold, set to 0.9 (without discount factors it is set to 0.95). The proposal is done without regard to time or opponent moves.

IAMHaggler, on the other hand, is a fully fledged negotiation strategy, which incorporates a model of the opponent using Bayesian learning. It starts with a proposal of maximum utility and successively sets a target utility based on multiple factors, such as: the utility offered by the opponent, the time left for both agents, and the perceived opponent's profile, such as hardheadedness. Upon receiving an offer, it analyzes the previous proposals of the opponent and adapts the hypotheses on the opponent's utility function. With this opponent model, it tries to find trade-offs that satisfy the target utility.

Let u be the utility of the last opponent's offer. Both agents accept an offer depending on u, namely when either of the following three conditions is met:

- 1. When u is at least 98% of the utility of its own previous offer.
- 2. When u is at least 98% of a maximum aspiration constant. The default value is 0.9, but if there are discount factors it is set to 0.85 for IAMcrazyHaggler to make it reach an agreement sooner.
- 3. When u is at least 98% of the utility of its own upcoming offer.

Note that the three conditions only depend on the utility of the offer and not on the available time.

#### **FSEGA**

Similar to *Nozomi*, the *FSEGA* strategy [226] splits the negotiation into three intervals of time and applies different sub-strategies to each interval:

- 1. The first interval consists of the starting 85% of the negotiation time and is mainly used to acquire the opponent's profile from the counter-offers.
- 2. In the next 10%, the proposal strategy still does not concede, but relaxes some conditions for selecting the next proposal to improve the chances that the opponent accepts. The agent makes only small concessions and still tries to learn the opponent's profile.
- 3. In the final 5%, FSEGA considers the time restrictions and employs a concession-based strategy to select the next offer up to its reservation value.

In the first phase of the negotiation, the accept mechanism will admit any opponent offer that is 3% better than the utility of FSEGA's last proposal. It will also always accept the best possible proposal. Otherwise, it selects a new proposal, but if the previous opponent's offer is better than the upcoming proposal it will accept it instead. After interval 1, it will also accept when it cannot find a better proposal for the opponent.

#### **Agent Smith**

Agent Smith [249] constructs an opponent model that represents the importance and preference for all values of each issue. The agent starts by making a first proposal of maximum utility and subsequently concedes slowly towards the opponent.

The agent accepts an offer given the following circumstances. The agents' threshold for acceptance slowly decreases over time. In the last 10 seconds of the negotiation session, Agent Smith will propose the best proposal that the opponent already proposed (even when the offer is very bad for itself). Since it previously proposed it, it is likely for a rational opponent to accept this proposal. However, an error was made in the implementation, resulting in the fact that the agent already shows this behavior after two minutes instead of three. This explains the poor performance of the agent in the competition.

#### C.2 Scenarios

Three scenarios were selected for ANAC 2010 by the organizers, which can be viewed in Table C.3.

Domain	Size	Issues	Opposition	Bid distribution
-England-Zimbabwe	576	5	0.278	0.298
Itex vs. Cypress	180	4	0.431	0.222
Travel	188160	7	0.230	0.416

Table C.3: Details of all ANAC 2010 scenarios.

#### England-Zimbabwe

The first scenario of ANAC 2010 is taken from [159, 165], which involves a case where *England* and *Zimbabwe* are negotiating to reach an agreement in response to the world's first public health treaty: the World Health Organization's Framework Convention on Tobacco Control. The leaders of both countries must reach an agreement on five issues:

**Funding amount** The total amount to be deposited into a fund to aid countries that are economically dependent on tobacco production. This issue has a negative impact on the budget of *England* and a positive effect on the economy of *Zimbabwe*. The possible values are no agreement, \$10, \$50 or \$100 billion. Thus, this issue has a total of four possible values.

**Other aid programs** The impact on other aid programs. If other aid programs are reduced, then this will create economic difficulties for *Zimbabwe*. Possible values are:

- 1. No reduction;
- 2. Reduction equal to half of the fund;
- 3. Reduction equal to the whole size of the fund;
- 4. No agreement.

Thus, a total of four possible values are allowed for this issue.

**Trade barriers** Trade issues for both countries. *Zimbabwe* and *England* can use trade barriers such as tariffs (taxes on imports) or they can abstain from restrictive trade barriers to increase imports from the other party.

There is a trade-off in revenue of these policies: tariffs increases short-time revenue, but can lead to higher consumers prices. Decreasing import is good for local industries but it can decrease costumer welfare due to the increase in costumer costs. There are actually two issues here: the trade barriers that either side decides to use. Zimbabwe's possible values are divided between

- 1. Reducing tariffs on imports;
- 2. Increasing tariffs on imports;
- 3. No agreement.

While England can choose between:

- 1. Reducing imports;
- 2. Increasing imports;
- 3. No agreement.

Thus, a total of three possible values are allowed for each of the two issues.

Creation of a forum A forum can be created to explore other arrangements for health-issues. *Zimbabwe* would like to establish such a fund, to be able to apply to other global health agreements in the future, while this would be costly for *England*. The four possible values are:

- 1. Creation of a fund;
- 2. Creation of a committee that will discuss the creation of a fund;
- 3. Creation of a committee that will develop an agenda for future discussions;
- 4. No agreement.

Consequently, the domain has a total of  $4^3 \cdot 3^2 = 576$  possible agreements. *England* and *Zimbabwe* have contradictory preferences for the first two issues, but the other issues have options that are jointly preferred by both sides, making it a domain of medium opposition.

#### Itex vs. Cypress

The second scenario of ANAC 2010 is taken from [137], which describes a buyer–seller business negotiation for one commodity. It involves representatives of two companies: Itex Manufacturing, a producer of bicycle components and Cypress Cycles, a builder of bicycles. There are four issues that both sides have to discuss: the price of the components, delivery times, payment arrangements, and terms for the return of possibly defective parts. An example outcome would be:

(\$3.98, 45 days, payment upon delivery, 5% spoilage allowed).

The opposition is strong in this domain, as the manufacturer and consumer have naturally opposing needs and requirements. Altogether, there are 180 potential offers that contain all combinations of values for the four issues.

#### Travel

The final domain of ANAC 2010 has two persons negotiating to go on holiday to a location. From a small travel recommendation system we obtained multiple real–life profiles of travelers. They can each list their preferences on seven properties of a holiday destination: Atmosphere, Amusement, Culinary, Shopping, Culture, Sport, and Environment.

These properties determine the seven issues to discuss, all with a fairly large amount of choices. This leads to a big offers space of 188,160 possibilities. A sample negotiation outcome reads:

(Hospitable, Nightlife and entertainment, International cuisine, Small boutiques, Art galleries, Outdoor activities, Parks and gardens).

The opposition is weak in this domain, because traveling friends may have very compatible interests. Still the challenge is to find this optimal outcome in such a big search space.

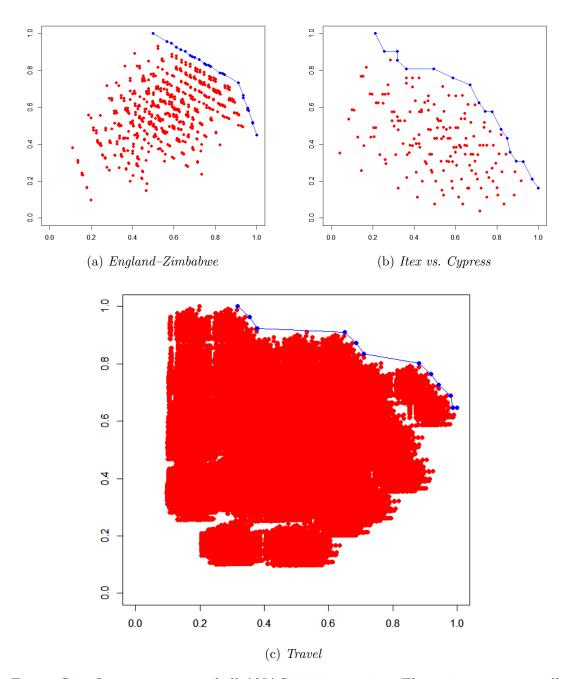


Figure C.1: Outcome spaces of all ANAC 2010 scenarios. The points represent all of the outcomes that are possible in each scenario. The solid line is the Pareto frontier, which connects all of the Pareto efficient outcomes.

# ${ m D}$

## ANAC 2011

Eighteen teams from seven different institutes and six different countries submitted negotiating agents to the 2011 tournament. The qualifying round results are the average over all 18 scenarios, which were submitted by the participants. Eight of these teams continued to the finals after undergoing a qualifying round (see Table D.1).

Table D.2 shows the scores of the 8 finalists of the tournament on the 8 scenarios submitted by all finalists.

### D.1 Agents

In this section, we provide, in alphabetical order, brief descriptions of the individual strategies of the finalists of ANAC 2011 based on descriptions of the strategies provided by the teams.

#### Agent K2

This agent is identical to  $Agent\ K$  [131], winner of the ANAC 2010 competition. When creating a counter offer  $Agent\ K$  calculates a target utility  $U_t$  based on the previous offers made by the opponent and the time that is still remaining in the negotiation.  $Agent\ K$  then makes random bids above the target utility. If no such bid can be found, the target utility is lowered to allow for more offers. The target utility  $U_t$  at time t is calculated using the following formula:

$$U_t = 1 - (1 - E_{\text{max}}(t)) \cdot t^{\alpha},$$
 (D.1)

where  $E_{\text{max}}(t)$  is the estimated maximum value the opponent will present in the future based on the average and variance of previous bids, and  $\alpha$  is a parameter

Rank	Score	Agent	Affiliation	
1	0.756	Gahboninho	Bar-Ilan University	
2	0.708	HardHeaded	Delft University of Technology	
3	0.706	Value Model Agent	Bar-Ilan University	
4	0.702	Agent K2	Nagoya Institute of Technology	
5	0.701	IAMhaggler 2011	University of Southampton	
6	0.690	BRAMAgent	Ben-Gurion University	
7	0.686	Nice Tit for Tat Agent	Delft University of Technology	
8	0.685	The Negotiator	Delft University of Technology	
9	0.678	GYRL	Ben-Gurion University	
10	0.671	WinnerAgent	Ben-Gurion University	
11	0.664	Chameleon	University Politehnica of Bucharest	
12	0.648	Simple Agent New	Ben-Gurion University	
13	0.640	LYYAgent	Bar-Ilan University	
14	0.631	MrFriendly	Delft University of Technology	
15	0.625	AgentSmith	Bar-Ilan University	
16	0.623	IAM crazy Haggler	University of Southampton	
17	0.601	DNAgent	Universidad de Alcala	
18	0.571	ShAgent	Bar-Ilan University	

Table D.1: Scores and affiliation of every strategy in the qualifying round of ANAC 2011.

				95% Confidence Interval	
Rank	Agent Strategy	Mean	Standard Deviation	Lower Bound	Upper Bound
1	HardHeaded	0.749	0.0096	0.745	0.752
2	Gahboninho	0.740	0.0052	0.738	0.742
3	IAMhaggler 2011	0.686	0.0047	0.685	0.688
4*	Agent K2	0.681	0.0047	0.679	0.683
5*	$The \ Negotiator$	0.680	0.0043	0.679	0.682
6*	BRAMAgent	0.680	0.0050	0.678	0.682
7*	Nice Tit for Tat Agent	0.678	0.0076	0.675	0.681
8	Value Model Agent	0.617	0.0069	0.614	0.619

Table D.2: Tournament results in the final round of ANAC 2011.

which controls the concession speed.

Agent K uses quite a sophisticated acceptance mechanism, where it will use the average and variations of the previous bid utilities presented by the opponent to determine the best possible bid it can expect in the future. It will either accept or reject the offer based on the probability that the opponent will present a better offer in the future. If it has already received an offer from the opponent with the same utility or higher, it will offer that bid instead.

#### **BRAMAgent**

This agent uses opponent modeling in an attempt to propose offers which are likely to be accepted by the opponent. Specifically, its model of the opponent stores the frequency with which each value of each issue is proposed. This information is maintained only over the 10 most recent offers received from the opponent. Therefore, the first 10 offers BRAMAgent makes will be its preferred bid (the one which maximizes its utility), while it gathers initial data for its opponent model.

It also uses a time-dependent concession approach, which sets a threshold at a given time. In each turn, BRAMAgent tries to create a bid that contains as many of the opponent's preferred values as possible (according to its opponent model), with a utility greater than or equal to the current threshold. If BRAMAgent fails to create such a bid, a bid will be selected from a list of bids that was created at the beginning of the session. This list contains all of the possible bids in the scenario (or all the bids it managed to create in 2 seconds), sorted in descending order according to the utility values. BRAMAgent chooses randomly a bid that is nearby the previous bid that was made from that list.

BRAMAgent will accept any offer with utility greater than its threshold. The threshold, which affects both acceptance and proposal levels, varies according to time. Specifically, the threshold levels are set as pre-defined, fixed percentages of the maximum utility that can be achieved (0-60 seconds: 93% of the maximum utility, 60-150 seconds: 85%, 150-175 seconds: 70%, 175-180 seconds: 20%).

#### Gahboninho

This agent uses a meta-learning strategy that first tries to determine whether the opponent is trying to learn from its own concessions, and then exploits this behavior. Thus, during the first few bids, *Gahboninho* steadily concedes to a utility of 0.9 in an attempt to determine whether or not the opponent is trying to profile the agent. At the same time, the agent tries to assert selfishness and evaluate whether or not the opponent is cooperative. The degree of the opponent's selfishness is estimated based on the opponent's proposals. Then, the more the opponent concedes, the more competitive *Gahboninho*'s strategy becomes. The opponent's willingness to concede

is estimated based on the size of variance of the opponent's proposals. After this phase, if the opponent is deemed concessive or adaptive, the agent takes a selfish approach, giving up almost no utility. However, if the opponent asserts even more hard-headedness, it adapts itself to minimize losses, otherwise it risks breakdown in the negotiation (which has very low utility for both parties). In generating the bids, the agent calculates its target,  $U_t$  at time t as follows:

$$U_t = U_{\text{max}} - (U_{\text{max}} - U_{\text{min}}) \cdot t \tag{D.2}$$

where  $U_{\text{max}}$  and  $U_{\text{min}}$  are the maximum and minimum utilities (respectively) in the opponent's bidding history.  $U_{\text{max}}$  depends on the opponent's selfishness and the discount factor. Unlike many of the other agents, rather than using a model of the opponent to determine the offer to propose at a given utility level, Gahboninho uses a random search approach. Specifically, the agent proposes a random offer above the target utility T(t). The benefit of this approach is that it is fast, therefore, given the format of the competition, a very large number of offers can be exchanged, allowing greater search of the outcome space. Moreover, the agent suggests using the opponent's best bid if the time is almost up.

#### HardHeaded

In each negotiation round, *HardHeaded* considers a set of bids within a pre-defined utility range which is adjusted over time by a pre-specified, monotonically decreasing function. A model of the opponent's utility function is constructed by analyzing the frequency of the values of the issues in every bid received from the opponent. From a set of bids with approximately equal utility for the agent itself, the opponent model is used to suggest bids that are best to the opponent in order to increase chances of reaching an agreement in a shorter period of time.

The concession function specifies an increasing rate of concession (i.e. decreasing utility) for the utility of the agent's bids. The function has non-monotonic curvature with one inflection point, determined by the discount factor of the scenario. This function is determined by tuning the strategy based on the sample scenarios and data made available before the competition. For the scenarios with time discounting, the timeline is split into two phases over which the agent practices different strategies: it starts by using a *Boulware* strategy, and after a certain amount of time has passed (depending on the discount factor), it switches to a *Conceder* strategy [82].

#### IAMhaggler2011

This agent uses a Gaussian process regression technique to predict the opponent's behavior [260]. It then uses this estimate, along with the uncertainty values provided by the Gaussian process, in order to optimally choose its concession strategy. In so

doing, the concession strategy considers both the opponent's behavior and the time constraints.

The concession strategy is then used to determine the target utility at a given time. In the concession strategy, the agent finds the time,  $t^*$ , at which the expected discounted utility of the opponent's offer is maximized. In addition, it finds the utility level,  $u^*$ , at which the expected discounted utility of our offer is maximized. The agent then concedes towards  $[t^*, u^*]$ , whilst regularly repeating the Gaussian process and maximizations.

Finally, having chosen a target, the agent proposes an offer which has a utility close to that target. In choosing the bids, *IAMhaggler2011* uses an approach similar to that of *Gahboninho*. Specifically, a random package, with utility close to the target is selected according to the concession strategy. This strategy is a fast process, which allows many offers to be made and encourages the exploration of outcome space.

#### Nice Tit for Tat Agent

This agent plays a tit-for-tat strategy with respect to its own utility. The agent will initially cooperate, then respond in kind to the opponent's previous action, while aiming for the Nash point in the scenario. If the opponent's bid improves its utility, then the agent concedes accordingly. The agent is nice in the sense that it does not retaliate. Therefore, when the opponent makes an offer which reduces the agent's utility, the Nice Tit for Tat Agent assumes the opponent made a mistake and does nothing, waiting for a better bid. This approach is based on [106]. Nice Tit for Tat Agent maintains a Bayesian model [112] of its opponent, updated after each move by the opponent. This model is used to try to identify Pareto optimal bids in order to be able to respond to a concession by the opponent with a nice move. The agent will try to mirror the opponent's concession in accordance with its own utility function.

The agent detects very cooperative scenarios to aim for slightly more than Nash utility. Also, if the domain is large, if the discount factor is high, or if time is running out, the agent will make larger concessions towards its bid target. The agent tries to optimize the opponent's utility by making a number of different bids with approximately this bid target utility.

#### The Negotiator

Unlike the other finalist agents, this agent does not model the opponent. Its behavior depends on the mode it is using, which can be either: DISCOUNT or NODISCOUNT. A negotiation starts with the agent using its NoDISCOUNT mode, which results in hardheaded behavior. After a predetermined time period, the agent switches to its DISCOUNT mode, in which its behavior becomes more concessive.

The main difference between the different modes is in the speed of descent of the minimum threshold for acceptance and offering. In the NoDiscount mode, most time is spent on the higher range of utilities and only in the last seconds are the remaining bids visited. The Discount mode treats all bids equally and tries to visit them all. An opponent's offer is accepted if it is above the current minimum threshold. An offer should also satisfy the minimum threshold, however a dynamic upper-bound is used to limit the available bids to offer in a turn. In 30% of the cases this upper-bound is ignored to revisit old bids, which can result in acceptance in later phases of the negotiation.

Finally, *The Negotiator* attempts to estimate the number of remaining moves to ensure that it always accepts before the negotiation deadline.

#### ValueModelAgent

This agent uses temporal difference reinforcement learning to predict the opponent's utility function. The particular learning technique is focused on finding the amount of utility lost by the opponent for each value. However, as the bid (expected) utilities represent the decrease in all issues, a method is needed to decide which values should change the most. To achieve this, the agent uses estimations of standard deviation and reliability of a value to decide how to make the split. The reliability is also used to decide the learning factor of the individual learning. The agent uses a symmetric lower-bound to approximate the opponent's concession (if the opponent makes 100 different bids, and the 100th bid is worth 0.94, it is assumed the opponent conceded at least 6%). These parameters were determined in advance, based on average performance across a set of scenarios available for testing before the competition.

In more detail, ValueModelAgent starts by making bids which lie in the top 2% of the outcome space. It severely limits the concession in the first 80% of the timeline. If there is a large discount, the agent compromises only as much as its prediction of the opponent's compromise. If there is no discount, the agent does not concede as long as the opponent is compromising. If the opponent stops moving, the agent compromises up to two thirds of the opponent's approximated compromise. As the deadline approaches (80%-90% of the time has elapsed), the agent compromises up to 50% of the difference, providing that the opponent is still not compromising. Once 90% of the time has elapsed, the agent sleeps and makes the "final offer", if the opponent returns offers the agent sends the best offer that has been received from the opponent (accepting his last offer only if its close enough). ValueModelAgent has a fixed lower limit on its acceptance threshold, of 0.7. Therefore it never accepts an offer with an undiscounted utility lower than this value.

Domain	Size	Issues	Discount Factor	Opposition	Bid distribution
Amsterdam	3024	6	1.000	0.223	0.254
Camera	3600	6	0.891	0.252	0.448
Car	15625	6	1.000	0.095	0.136
Energy	390625	8	1.000	0.448	0.149
Grocery	1600	5	0.806	0.191	0.492
Company Acquisition	384	5	0.688	0.125	0.121
Laptop	27	3	0.424	0.178	0.295
Nice Or Die	3	1	1.000	0.991	0.000

Table D.3: Details of the ANAC 2011 scenarios.

#### D.2 Scenarios

The properties of the 8 scenarios submitted by the finalists of ANAC 2011 are listed in Table D.3, and the shape of the outcome space of each scenario is presented graphically in Figure D.1 and D.2.

#### Nice Or Die

This scenario is the smallest used in the ANAC 2011 competition, with agents having to select between only 3 possible agreement points: a fair division point (nice), which is less efficient (in the sense that the sum of the agent's utilities is smaller) or one of two selfish points (die). The scenario is symmetric, in that neither player has an advantage over the other. The fair division point allows each player to achieve the same, relatively low score, while the other two selfish points allow one agent to get a high utility while its opponent achieves a very low one. As a result, the scenario has strong opposition between the participants. This means that if both agents try to get high utilities, it is hard for them to reach agreements. However, if agents would like to make an agreement in this scenario, the social welfare is small (as the agents cannot learn from previous interactions with an opponent).

#### Laptop

In this scenario, a seller and a buyer are negotiating the specifications of a laptop. An agreement in the negotiation reconciles their differences and results in a purchase. The scenario has three issues: the laptop brand, the size of the hard disk, and the size of the external monitor. Each issue has only three options, making it a very small scenario with only 27 possible outcomes. Unbeknownst to each other, the buyer and seller actually both prefer to buy (and sell, respectively) a laptop with a

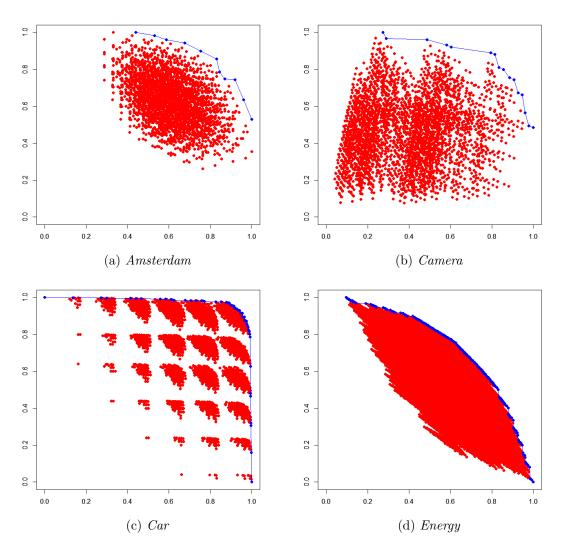


Figure D.1: Outcome spaces of ANAC 2011 scenarios (a)-(d).

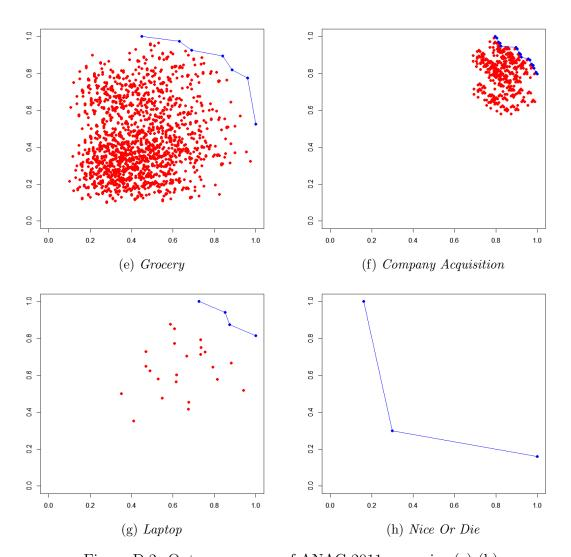


Figure D.2: Outcome spaces of ANAC 2011 scenarios (e)-(h).

small screen. The buyer prefers this because it is cheaper, and the seller prefers to sell laptops with small screens because s/he has more of those in stock. If the two parties are able to find the outcomes that are mutually beneficial to both, then they are happy to do business together with high utility scores on both sides.

#### Company Acquisition

This scenario represents a negotiation between two companies, in which the management of Intelligent Solutions Inc. (IS) wants to acquire the BI-Tech company (BT). The negotiation includes five issues: the price that IS pays for BI Tech, the transfer of intellectual property, the stocks given to the BI-Tech founders, the terms of the employees' contracts and the legal liability of Intelligent Solutions Inc. Each company wants to be the owner of the intellectual property. For IS, this issue is much more important. IS and BI-Tech have common interest that the BI-Tech co-founders would get jobs in IS. IS prefers to give BI-Tech only 2% of the stocks, while the BI-Tech co-founders want 5%. IS prefer private contracts, while firing workers is less desirable by them. BI-Tech prefers a 15% salary raise. For both sides this is not the most important issue in the negotiation. Each side prefers the least legal liability possible. In this case, the utility range is narrow and has high utility values such that all outcomes give both participants a utility of at least 0.5. The scenario is relatively small, with 384 possible outcomes.

#### Grocery

This scenario models a discussion in a local supermarket. The negotiation is between two people living together who have different tastes. The discussion is about five types of product: bread, fruit, snacks, spreads, and vegetables. Each category consists of four or five products, resulting in a medium sized scenario with 1,600 possible outcomes. For their daily routine it is essential that a product of each type is present in their final selection, however only one product can be selected for each type. Besides their difference in taste, they also differ in what category of product they find more important. The profiles for agents Mary and Sam are modeled in such a way that a good outcome is achievable for both. Sam has a slight advantage, since he is easier to satisfy than Mary, and therefore is likely to have better outcomes. This scenario allows outcomes that are mutually beneficial, but the outcome space is scattered so agents must explore it considerably to find the jointly profitable ones.

#### Amsterdam

This scenario concerns the planning of a tourist trip to Amsterdam and includes issues representing the day and time of travel, the duration of the trip, the type of

venues to be visited, the means of transportation and the souvenirs to buy. This scenario is moderately large as the utility space has 3,024 possible bid configurations. The utility functions specify a generous win-win scenario, since it would be unrealistic for two friends to make a trip to Amsterdam and to have it be a zero-sum game. The size of the scenario enables the agent to communicate their preferences (by means of generating bids), without having to concede far. The size also puts agents which use a random method of generating bids at a disadvantage, since the odds of randomly selecting a Pareto optimal bid in a large scenario are small. So this scenario will give an advantage to agents that make some attempt to learn the opponents' utility function, and those capable of rapidly choosing offers.

#### Camera

This scenario is another retail based one, which represents the negotiation between a buyer and a seller of a camera. It has six issues: maker, body, lens, tripod, bags, and accessories. The size of this scenario is 3,600 outcomes. The seller gives priority to the maker, and the buyer gives priority to the lens. The opposition in this negotiation scenario is medium. The range of the contract space is wide, which means the agents need to explore it to find the jointly profitable outcomes. While jointly profitable outcomes are possible (since the Pareto frontier is concave) [202], no party has an undue advantage in this (since the Nash point is at an impartial position).

#### Car

This scenario represents a situation in which a car dealer negotiates with a potential buyer. There are 6 negotiation issues, which represent the features of the car (such as CD player, extra speakers and air conditioning) and each issue takes one of 5 values (good, fairly good, standard, meager, none), creating 15,625 possible agreements. Although the best bids of the scenario are worth zero for the opponent, this scenario is far from a zero-sum game. For example, agents can make agreements in which one of them can get close to the maximum possible utility, if it persuades its opponent to accept a utility only slightly below this. The scenario also allows agents to compromise to a fair division point in which both agents achieve a utility very close to the maximum possible. Consequently, the scenario has very weak opposition between the two participants.

#### Energy

This scenario considers the problem faced by many electricity companies to reduce electricity consumption during peak times, which requires costly resources to be available and puts a high pressure on local electricity grids. The application scenario is modeled as follows. One agent represents the electricity distribution company whilst the other represents a large consumer. The issues they are negotiating over represent how much the consumer is willing to reduce its consumption over a number of time slots for a day-ahead market (the 24 hours in a day are discretized into 3 hourly time slots). For each issue, there is a demand reduction level possible from zero up to a maximum possible (specifically, 100 kW). In this scenario, the distributor obtains utility by encouraging consumers to reduce their consumptions. Participants set their energy consumption (in kWh) for each of 8 time slots. In each slot, they can reduce their consumption by 0, 25, 50, 75 or 100 kWh. This scenario is the largest in the 2011 competition (390,625 possible agreements) and has highly opposing utility functions, therefore, reaching mutually beneficial agreements requires extensive exploration of the outcome space by the negotiating agents.

## E

## ANAC 2012

For ANAC 2012, 17 teams entered from 8 different institutions from 5 countries. For the qualifying round, negotiations were carried out for every combination of the 17 participants on 18 negotiation scenarios (17 submitted this year, plus the *Travel* domain from 2010); see Table E.1.

For the final round, 8 agents were selected, together with 24 base scenarios (17 submitted this year, 5 from 2011, and 2 from 2010). The results of the final round are shown in Table E.2.

#### E.1 Scenarios

There were 13 scenarios that featured for the first time in ANAC 2012, which are shown in Table E.3.

Rank	Score	Agent	Affiliation	
1-2	0.597	CUHK Agent	The Chinese University of Hong Kong	
1-2	0.590	$OMAC\ Agent$	Maastricht University	
3-5	0.572	The Negotiator Reloaded	Delft University of Technology	
3-7	0.568	BRAMAgent2	Ben-Gurion University	
3-7	0.565	$Meta ext{-}Agent$	Ben-Gurion University	
4-7	0.564	IAMhaggler 2012	University of Southampton	
4-8	0.563	AgentMR	Nagoya Institute of Technology	
8-10	0.550	AgentLG	Bar-Ilan University	
7-9	0.556	IAMcrazyHaggler2012	University of Southampton	
9-11	0.547	$Agent\ Linear$	Nagoya Institute of Technology	
10-11	0.542	Rumba	Bar-Ilan University	
12	0.521	Dread Pirate Roberts	Delft University of Technology	
13-14	0.469	Agent X	Delft University of Technology	
13-14	0.465	AgentI	Nagoya Institute of Technology	
15-16	0.455	AgentNS	Nagoya Institute of Technology	
15-16	0.447	AgentMZ	Nagoya Institute of Technology	
17	0.394	AgentYTY	Shizuoka University	

Table E.1: Scores and affiliation of every strategy in the qualifying round of ANAC 2012.

Rank	$\mathbf{Agent}$	Score	Variance
1	CUHK Agent	0.626	0.000003
2	AgentLG	0.622	0.000003
3-4	$OMAC\ Agent$	0.618	0.000002
3-4	The Negotiator Reloaded	0.617	0.000002
5	BRAMAgent2	0.593	0.000002
6	$Meta ext{-}Agent$	0.586	0.000003
7	IAMhaggler 2012	0.535	0.000001
8	AgentMR	0.328	0.000003

Table E.2: Final ranking of every strategy in ANAC 2012.

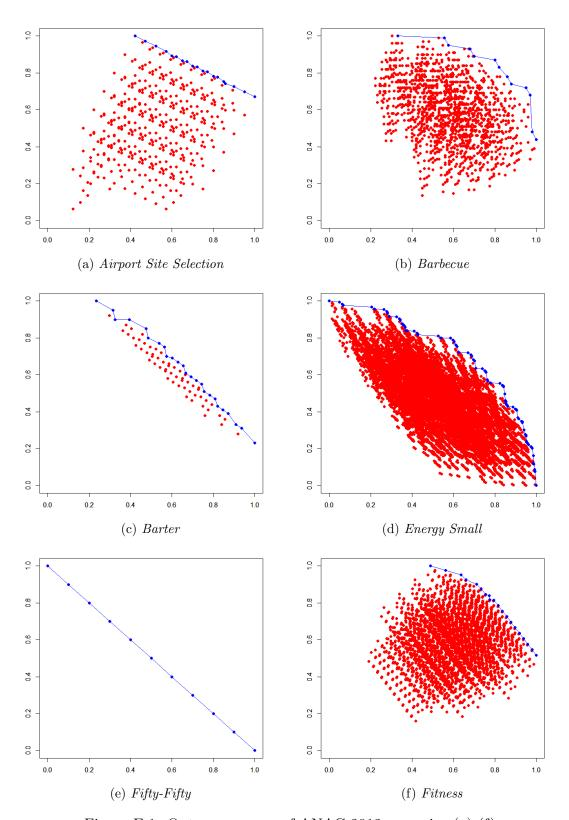


Figure E.1: Outcome spaces of ANAC 2012 scenarios (a)-(f).

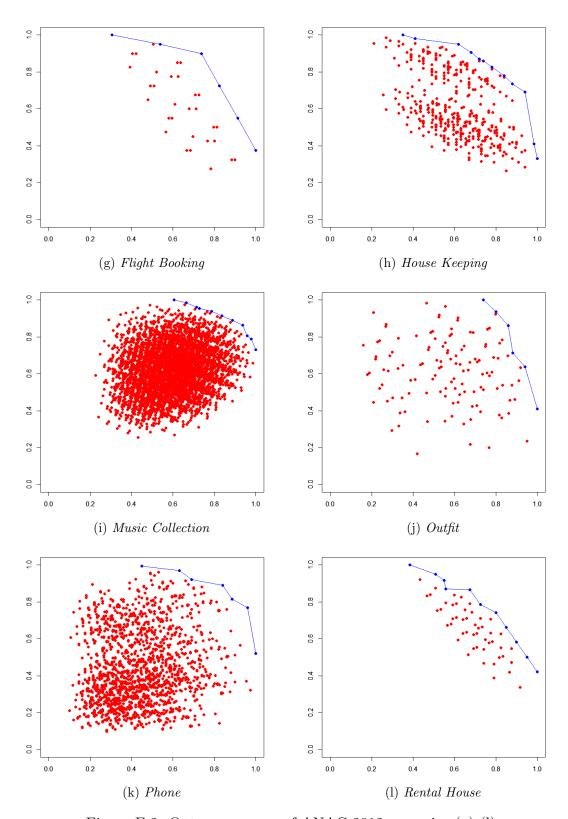


Figure E.2: Outcome spaces of ANAC 2012 scenarios (g)-(l).

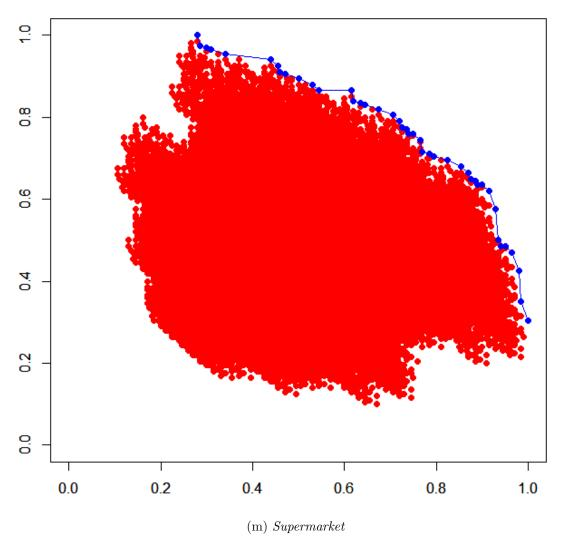


Figure E.3: The Supermarket outcome space of ANAC 2012.

Domain	$\mathbf{Size}$	Issues	Opposition	Bid distribution
Airport Site Selection	420	3	0.296	0.361
Barbecue	1440	5	0.248	0.277
Barter	80	3	0.492	0.036
$Energy\ Small$	15625	6	0.432	0.217
$Fifty ext{-}Fifty$	11	1	0.707	0.000
Fitness	3520	5	0.275	0.283
$Flight\ Booking$	48	3	0.326	0.166
$House\ Keeping$	384	5	0.281	0.239
$Music\ Collection$	4320	6	0.158	0.343
$Out \mathit{fit}$	128	4	0.198	0.327
Phone	1600	5	0.194	0.490
$Rental\ House$	60	4	0.327	0.096
Supermarket	112896	6	0.347	0.347

Table E.3: Details of the ANAC 2012 scenarios.

# ${f F}$

## ANAC 2013

ANAC 2013 had 19 participating teams from 8 different institutions (see Table F.1). The qualification round was played on 11 domains that were randomly selected from the submissions.

The finals contained 7 agents, who were pitted on 18 different negotiation scenarios (12 submitted this year, plus 6 from 2012). The results of the final round are shown in Table F.2.

Note that we won first place in the ANAC 2013 competition with  $The\ Fawkes$ , an agent that used the BOA architecture to combine several components that were known to be effective at the time. The bidding strategy and opponent modeling component are based on the  $OMAC\ Agent\ [54]$  from ANAC 2012. To improve the bidding strategy, the agent was designed to be more generous as the time passes instead of using a fixed target utility range. For the acceptance mechanism, we selected a version of  $\mathbf{AC}_{\text{combi}}(T, \text{AVG}^W)$ , which is shown to be among the most effective acceptance mechanisms in Chapter 4.

#### F.1 Scenarios

The ANAC 2013 domains contained between 1 and 7 issues, creating an outcome space of 3 to 56,700 possible outcomes (see Table F.3).

<sup>&</sup>lt;sup>1</sup>This means some of our later insights were not used in its design, such as our results on optimal stopping (Chapter 5) and optimal bidding (Chapter 9).

Rank	Score	Agent	Affiliation	
1	0.562	Agent KF	Tokyo University of Agriculture and Technology	
2-3	0.522	The Fawkes	Delft University of Technology	
2-4	0.516	$TMF\ Agent$	Ben-Gurion University	
3-4	0.495	$Meta ext{-}Agent$	Ben-Gurion University	
5-8	0.457	$G ext{-}Agent$	Nagoya institute of technology	
5-8	0.455	$Inox\ Agent$	Delft University of Technology	
5-11	0.447	Slava Agent	Bar-Ilan University	
5-11	0.446	$V\!AStockMarketAgent$	Ben-Gurion University	
7-11	0.432	RoOAgent	Shizuoka University	
7-11	0.431	Agent Talex	Ben-Gurion University	
7-11	0.43	AgentMRK2	Nagoya Institute of Technology	
12-14	0.387	Elizabeth	Nagoya Institute of Technology	
12 - 15	0.374	ReuthLiron	Ben-Gurion University	
12 - 15	0.373	BOA Constrictor	Delft University of Technology	
13-18	0.359	Pelican	Nagoya Institute of Technology	
15-18	0.35	Oriel Einat Agent	Ben-Gurion University	
15-18	0.345	Master Qiao	Maastricht University	
15-18	0.338	$E\ Agent$	Nagoya Institute of Technology	
19	0.315	Clear Agent	Bar-Ilan University	

Table F.1: Scores and affiliation of every strategy in the qualifying round of ANAC 2013.

Rank	Agent	$\mathbf{Score}$	Variance
1	The Fawkes	0.606434	0.000011
2	$Meta ext{-}Agent$	0.600209	0.000083
3	TMF $Agent$	0.583094	0.000012
4-5	$Inox\ Agent$	0.568215	0.000069
4-5	$G ext{-}Agent$	0.564908	0.000055
6	$Agent\ KF$	0.534514	0.000147
7	Slava Agent	0.484973	0.000023

Table F.2: Final ranking of every strategy in ANAC 2013.

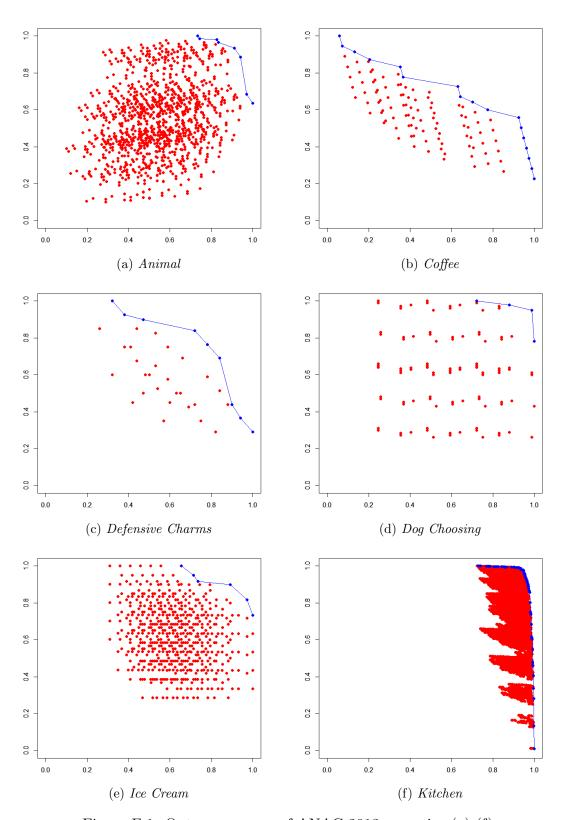


Figure F.1: Outcome spaces of ANAC 2013 scenarios (a)-(f).

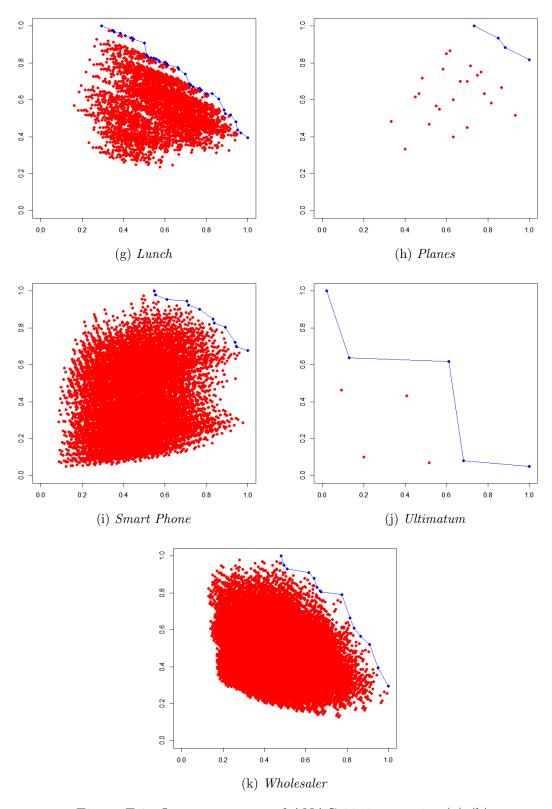


Figure F.2: Outcome spaces of ANAC 2013 scenarios (g)-(k).

Domain	$\mathbf{Size}$	Issues	Opposition	Bid distribution
Animal	1152	5	0.110	0.429
Coffee	112	3	0.486	0.145
Defensive Charms	36	3	0.322	0.165
Dog Choosing	270	5	0.051	0.471
Ice Cream	720	4	0.148	0.328
Kitchen	15625	6	0.063	0.071
Lunch	3840	6	0.420	0.196
Planes	27	3	0.165	0.311
$Smart\ Phone$	12000	6	0.237	0.512
Ultimatum	9	2	0.545	0.123
Wholesaler	56700	7	0.308	0.394

Table F.3: Details of the ANAC 2013 scenarios.

### **BIBLIOGRAPHY**

- [1] Einar Nour Afiouni and Leif Julian Ovrelid. Negotiation for strategic video games. Master's thesis, Norwegian University of Science and Technology, Department of Computer and Information Science, 2013.
- [2] Manish Agrawal and Kaushal Chari. Learning negotiation support systems in competitive negotiations: A study of negotiation behaviours and system impacts. *International Journal of Intelligent Information Technologies*, 5(1):1–13, 2009.
- [3] Bo An, Nicola Gatti, and Victor Lesser. Bilateral bargaining with one-sided uncertain reserve prices. Autonomous Agents and Multi-Agent Systems, 26:420–455, 2013.
- [4] Bo An and Victor Lesser. Yushu: a heuristic-based agent for automated negotiating competition. In Takayuki Ito, Minjie Zhang, Valentin Robu, Shaheen Fatima, and Tokuro Matsuo, editors, New Trends in Agent-based Complex Automated Negotiations, Series of Studies in Computational Intelligence, pages 145–149, Berlin, Heidelberg, 2012. Springer-Verlag.
- [5] Bo An, Kwang Mong Sim, Liang Gui Tang, Chun Yan Miao, Zhi Qi Shen, and Dai Jie Cheng. Negotiation agents' decision making using markov chains. In Takayuki Ito, Hiromitsu Hattori, Minjie Zhang, and Tokuro Matsuo, editors, Rational, Robust, and Secure Negotiations in Multi-Agent Systems, volume 89 of Studies in Computational Intelligence, pages 3–23. Springer Berlin Heidelberg, 2008.
- [6] R. Ashri, I. Rahwan, and M. Luck. Architectures for negotiating agents. In *Proceedings of the 3rd Central and Eastern European conference on Multi-agent systems*, pages 136–146. Springer-Verlag, 2003.
- [7] I. Asimov. Asimov's Biographical Encyclopedia of Science and Technology: The Lives and Achievements of 1195 Great Scientists from Ancient Times to the Present, Chronologically Arranged, Second Revised Edition. Equinox book. Doubleday, 1982.
- [8] Robert Axelrod. The Evolution of Cooperation. Basic Books, New York, NY, 1984.
- [9] Robert Axelrod and Douglas Dion. The further evolution of cooperation. *Science*, 242(4884):1385–1390, 12 1988.
- [10] Reyhan Aydoğan, Tim Baarslag, Koen V. Hindriks, Catholijn M. Jonker,

- and Pmar Yolum. Heuristic-based approaches for CP-nets in negotiation. In Takayuki Ito, Minjie Zhang, Valentin Robu, and Tokuro Matsuo, editors, Complex Automated Negotiations: Theories, Models, and Software Competitions, volume 435 of Studies in Computational Intelligence, pages 113–123. Springer Berlin Heidelberg, 2013.
- [11] Reyhan Aydoğan and Pınar Yolum. Learning consumer preferences for contentoriented negotiation. In AAMAS Workshop on Business Agents and the Semantic Web (BASeWEB), pages 43–52. ACM Press, 5 2006.
- [12] Reyhan Aydoğan and Pınar Yolum. The effect of preference representation on learning preferences in negotiation. In Takayuki Ito, Minjie Zhang, Valentin Robu, Shaheen Fatima, and Tokuro Matsuo, editors, New Trends in Agent-Based Complex Automated Negotiations, volume 383 of Studies in Computational Intelligence, pages 3–20. Springer Berlin Heidelberg, 2012.
- [13] Reyhan Aydoğan and Pınar Yolum. Learning opponent's preferences for effective negotiation: an approach based on concept learning. *Autonomous Agents and Multi-Agent Systems*, 24:104–140, 2012.
- [14] Tim Baarslag. Accepting optimally in automated negotiation with incomplete information. In *Proceedings of the 25th Benelux Conference on Artificial Intelligence*, 2013.
- [15] Tim Baarslag. Designing an automated negotiator: Learning what to bid and when to stop. In *Proceedings of the 12th International Conference on Autonomous Agents and Multiagent Systems*, AAMAS '13, pages 1419–1420. International Foundation for Autonomous Agents and Multiagent Systems, 2013.
- [16] Tim Baarslag, Alexander Dirkzwager, Koen Hindriks, and Catholijn Jonker. The significance of bidding, accepting and opponent modeling in automated negotiation. In 21st European Conference on Artificial Intelligence, 2014.
- [17] Tim Baarslag, Katsuhide Fujita, Enrico H. Gerding, Koen Hindriks, Takayuki Ito, Nicholas R. Jennings, Catholijn Jonker, Sarit Kraus, Raz Lin, Valentin Robu, and Colin R. Williams. Evaluating practical negotiating agents: Results and analysis of the 2011 international competition. *Artificial Intelligence*, 198(0):73 103, May 2013.
- [18] Tim Baarslag, Rafik Hadfi, Koen Hindriks, Takayuki Ito, and Catholijn Jonker. Optimal non-adaptive concession strategies with incomplete information. In Proceedings of The Seventh International Workshop on Agent-based Complex Automated Negotiations (ACAN 2014), 2014.
- [19] Tim Baarslag, Mark Hendrikx, Koen Hindriks, and Catholijn Jonker. Measuring the performance of online opponent models in automated bilateral negotiation. In Michael Thielscher and Dongmo Zhang, editors, AI 2012: Advances in

- Artificial Intelligence, volume 7691 of Lecture Notes in Computer Science, pages 1–14. Springer Berlin Heidelberg, 2012.
- [20] Tim Baarslag, Mark Hendrikx, Koen Hindriks, and Catholijn Jonker. Predicting the performance of opponent models in automated negotiation. In Web Intelligence (WI) and Intelligent Agent Technologies (IAT), 2013 IEEE/WIC/ACM International Joint Conferences on, volume 2, pages 59–66, 2013.
- [21] Tim Baarslag, Mark J.C. Hendrikx, Koen V. Hindriks, and Catholijn M. Jonker. Learning about the opponent in automated bilateral negotiation: A comprehensive survey of opponent modeling techniques. *Journal of Artificial Intelligence Research*, Submitted.
- [22] Tim Baarslag, Koen Hindriks, Mark Hendrikx, Alex Dirkzwager, and Catholijn Jonker. Decoupling negotiating agents to explore the space of negotiation strategies. In *Proceedings of The Fifth International Workshop on Agent-based Complex Automated Negotiations (ACAN 2012)*, 2012.
- [23] Tim Baarslag, Koen Hindriks, Mark Hendrikx, Alex Dirkzwager, and Catholijn Jonker. Decoupling negotiating agents to explore the space of negotiation strategies. In *Proceedings of the 24th Benelux Conference on Artificial Intelligence*, 2012.
- [24] Tim Baarslag, Koen Hindriks, Mark Hendrikx, Alex Dirkzwager, and Catholijn Jonker. Decoupling negotiating agents to explore the space of negotiation strategies. In I. Marsa-Maestre, M.A. Lopez-Carmona, T. Ito, M. Zhang, Q. Bai, and K. Fujita, editors, Novel Insights in Agent-based Complex Automated Negotiation, volume 535 of Studies in Computational Intelligence, pages 61–84. Springer, Japan, 2014.
- [25] Tim Baarslag, Koen Hindriks, and Catholijn Jonker. Acceptance conditions in automated negotiation. In Patrick De Causmaecker, Joris Maervoet, Tommy Messelis, Katja Verbeeck, and Tim Vermeulen, editors, *Proceedings of the 23rd Benelux Conference on Artificial Intelligence*, pages 363–365, 2011.
- [26] Tim Baarslag, Koen Hindriks, and Catholijn Jonker. Acceptance conditions in automated negotiation. In *Proceedings of ICT.Open 2011*, 2011.
- [27] Tim Baarslag, Koen Hindriks, and Catholijn Jonker. Towards a quantitative concession-based classification method of negotiation strategies. In D. Kinny, J.Y.-j. Hsu, G. Governatori, and A. Ghose, editors, *Agents in Principle, Agents in Practice*, volume 7047 of *Lecture Notes in Computer Science*, pages 143–158, Berlin, Heidelberg, 2011. Springer Berlin Heidelberg.
- [28] Tim Baarslag, Koen Hindriks, and Catholijn Jonker. Acceptance conditions in automated negotiation. In Takayuki Ito, Minjie Zhang, Valentin Robu, and Tokuro Matsuo, editors, *Complex Automated Negotiations: Theories, Models*,

- and Software Competitions, volume 435 of Studies in Computational Intelligence, pages 95–111. Springer Berlin Heidelberg, 2013.
- [29] Tim Baarslag, Koen Hindriks, and Catholijn Jonker. A tit for tat negotiation strategy for real-time bilateral negotiations. In Takayuki Ito, Minjie Zhang, Valentin Robu, and Tokuro Matsuo, editors, Complex Automated Negotiations: Theories, Models, and Software Competitions, volume 435 of Studies in Computational Intelligence, pages 229–233. Springer Berlin Heidelberg, 2013.
- [30] Tim Baarslag, Koen Hindriks, and Catholijn Jonker. Effective acceptance conditions in real-time automated negotiation. *Decision Support Systems*, 60(0):68–77, 2014. Automated Negotiation Technologies and their Applications.
- [31] Tim Baarslag, Koen Hindriks, Catholijn M. Jonker, Sarit Kraus, and Raz Lin. The first automated negotiating agents competition (ANAC 2010). In Takayuki Ito, Minjie Zhang, Valentin Robu, Shaheen Fatima, and Tokuro Matsuo, editors, New Trends in Agent-based Complex Automated Negotiations, Series of Studies in Computational Intelligence, pages 113–135, Berlin, Heidelberg, 2012. Springer-Verlag.
- [32] Tim Baarslag and Koen V. Hindriks. Accepting optimally in automated negotiation with incomplete information. In *Proceedings of the 2013 International Conference on Autonomous Agents and Multi-agent Systems*, AAMAS '13, pages 715–722, Richland, SC, 2013. International Foundation for Autonomous Agents and Multiagent Systems.
- [33] C. Bartolini, C. Preist, and N.R. Jennings. A generic software framework for automated negotiation. In *First International Conference on Autonomous Agent and Multi-Agent Systems*, 2002.
- [34] Carrie Beam and Arie Segev. Automated negotiations: A survey of the state of the art. Wirtschaftsinformatik, 39(3):263–268, 1997.
- [35] Mai Ben Adar, Nadav Sofy, and Avshalom Elimelech. Gahboninho: Strategy for balancing pressure and compromise in automated negotiation. In Takayuki Ito, Minjie Zhang, Valentin Robu, and Tokuro Matsuo, editors, Complex Automated Negotiations: Theories, Models, and Software Competitions, volume 435 of Studies in Computational Intelligence, pages 205–208. Springer Berlin Heidelberg, 2013.
- [36] K. Binmore and N. Vulkan. Applying game theory to automated negotiation. *Netnomics*, 1(1):1–9, 1999.
- [37] Terry L. Boles, Rachel T.A. Croson, and J.Keith Murnighan. Deception and retribution in repeated ultimatum bargaining. *Organizational Behavior and Human Decision Processes*, 83(2):235 259, 2000.
- [38] Tibor Bosse and Catholijn M. Jonker. Human vs. computer behaviour in multiissue negotiation. In *Proceedings of the Rational, Robust, and Secure Negotiation*

- Mechanisms in Multi-Agent Systems, RRS '05, pages 11–24, Washington, DC, USA, 2005. IEEE Computer Society.
- [39] Tibor Bosse, Catholijn M. Jonker, Lourens Meij, Valentin Robu, and Jan Treur. A system for analysis of multi-issue negotiation. In Rainer Unland, Monique Calisti, and Matthias Klusch, editors, Software Agent-Based Applications, Platforms and Development Kits, Whitestein Series in Software Agent Technologies, pages 253–279. Birkhöuser Basel, 2005.
- [40] F. Brandt, T. Sandholm, and Y. Shoham. Spiteful bidding in sealed-bid auctions. In Proc. of Twentieth International Joint Conference on Artificial Intelligence, pages 1207–1214, 2007.
- [41] Joost Broekens, Catholijn M. Jonker, and John-Jules Ch. Meyer. Affective negotiation support systems. *J. Ambient Intell. Smart Environ.*, 2(2):121–144, April 2010.
- [42] J. Brzostowski and R. Kowalczyk. Predicting partner's behaviour in agent negotiation. In *Proceedings of the fifth international joint conference on Autonomous agents and multiagent systems*, pages 355–361. ACM, 2006.
- [43] Jakub Brzostowski and Ryszard Kowalczyk. Adaptive negotiation with on-line prediction of opponent behaviour in agent-based negotiations. In *Proceedings of the IEEE/WIC/ACM international conference on Intelligent Agent Technology*, IAT '06, pages 263–269, Washington, DC, USA, 2006. IEEE Computer Society.
- [44] Scott Buffett, Luc Comeau, Bruce Spencer, and Michael W. Fleming. Detecting opponent concessions in multi-issue automated negotiation. In *Proceedings of the 8th international conference on Electronic commerce: The new e-commerce: innovations for conquering current barriers, obstacles and limitations to conducting successful business on the internet, ICEC '06, pages 11–18, New York, NY, USA, 2006. ACM.*
- [45] Scott Buffett and Bruce Spencer. Learning opponents' preferences in multiobject automated negotiation. In *Proceedings of the 7th international conference* on *Electronic commerce*, ICEC '05, pages 300–305, New York, NY, USA, 2005. ACM.
- [46] Scott Buffett and Bruce Spencer. A bayesian classifier for learning opponents' preferences in multi-object automated negotiation. *Electronic Commerce Research and Applications*, 6(3):274 284, 2007.
- [47] H Bui, S. Venkatesh, and D. Kieronska. An architecture for negotiating agents that learn. Technical report, Department of Computer Science, Curtin University of Technology, Perth, Australia, 7 1995.
- [48] H. H. Bui, S. Venkatesh, and D. Kieronska. Learning other agents' preferences in multi-agent negotiation using the bayesian classifier. *International Journal of Cooperative Information Systems*, 8(4):273–295, 1999.

- [49] Réal Carbonneau, Gregory E. Kersten, and Rustam Vahidov. Predicting opponent's moves in electronic negotiations using neural networks. *Expert Systems with Applications*, 34(2):1266–1273, February 2008.
- [50] Réal A. Carbonneau, Gregory E. Kersten, and Rustam M. Vahidov. Pairwise issue modeling for negotiation counteroffer prediction using neural networks. *Decision Support Systems*, 50(2):449–459, January 2011.
- [51] Peter J.D. Carnevale and Edward J. Lawler. Time pressure and the development of integrative agreements in bilateral negotiations. *The Journal of Conflict Resolution*, 30(4):pp. 636–659, 1986.
- [52] S. Chen and G. Weiss. OMAC: a discrete wavelet transformation based negotiation agent. In I. Marsa-Maestre, M.A. Lopez-Carmona, T. Ito, M. Zhang, Q. Bai, and K. Fujita, editors, Novel Insights in Agent-based Complex Automated Negotiation, volume 535 of Studies in Computational Intelligence, pages 187–196. Springer, Japan, 2014.
- [53] Siqi Chen, Haitham Bou Ammar, Karl Tuyls, and Gerhard Weiss. Optimizing complex automated negotiation using sparse pseudo-input gaussian processes. In *Proceedings of the 2013 International Conference on Autonomous Agents and Multi-agent Systems*, AAMAS '13, pages 707–714, Richland, SC, 2013. International Foundation for Autonomous Agents and Multiagent Systems.
- [54] Siqi Chen and Gerhard Weiss. An efficient and adaptive approach to negotiation in complex environments. In Luc De Raedt, Christian Bessière, Didier Dubois, Patrick Doherty, Paolo Frasconi, Fredrik Heintz, and Peter J. F. Lucas, editors, ECAI, volume 242 of Frontiers in Artificial Intelligence and Applications, pages 228–233. IOS Press, 2012.
- [55] Siqi Chen and Gerhard Weiss. A novel strategy for efficient negotiation in complex environments. In Ingo J. Timm and Christian Guttmann, editors, *Multiagent System Technologies*, volume 7598 of *Lecture Notes in Computer Science*, pages 68–82. Springer Berlin Heidelberg, 2012.
- [56] Siqi Chen and Gerhard Weiss. An efficient automated negotiation strategy for complex environments. *Engineering Applications of Artificial Intelligence*, 2013.
- [57] Chi-Bin Cheng, Chu-Chai Henry Chan, and Kun-Cheng Lin. Intelligent agents for e-marketplace: Negotiation with issue trade-offs by fuzzy inference systems. Decision Support Systems, 42(2):626 – 638, 2006.
- [58] Bradley J. Clement and Anthony C. Barrett. Continual coordination through shared activities. In *Proceedings of the second international joint conference on Autonomous agents and multiagent systems*, AAMAS '03, pages 57–64, New York, NY, USA, 2003. ACM.
- [59] Robert Coe. It's the effect size, stupid: What effect size is and why it is

- important. In British Educational Research Association Conference. Education-line, 2002.
- [60] Robert M. Coehoorn and Nicholas R. Jennings. Learning an opponent's preferences to make effective multi-issue negotiation trade-offs. In *Proceedings of the 6th international conference on Electronic commerce*, ICEC '04, pages 59–68, New York, NY, USA, 2004. ACM.
- [61] Morris H. DeGroot. Optimal statistical decisions. McGraw-Hill, New York, 1970.
- [62] Michael M. Delaney, Abbas Foroughi, and William C. Perkins. An empirical study of the efficacy of a computerized negotiation support system (NSS). *Decision Support Systems*, 20(3):185 197, 1997.
- [63] Morton Deutsch, Peter T. Coleman, and Eric Colton Marcus. *The Handbook of Conflict Resolution: Theory and Practice*. Jossey-Bass, 1st edition, 4 2000.
- [64] Laurent Devaux and Corina Paraschiv. Bargaining on an internet agent-based market: Behavioral vs. optimizing agents. *Electronic Commerce Research*, 1:371–401, 2001.
- [65] Andrew Diniz Da Costa, Carlos J. Lucena, Viviane Torres Da Silva, Sérgio C. Azevedo, and Fábio A. Soares. Art competition: Agent designs to handle negotiation challenges. In Trust in Agent Societies: 11th International Workshop, TRUST 2008, Estoril, Portugal, May 12-13, 2008. Revised Selected and Invited Papers, pages 244–272, Berlin, Heidelberg, 2008. Springer-Verlag.
- [66] Alexander Dirkzwager and Mark Hendrikx. An adaptive negotiation strategy for real-time bilateral negotiations. In I. Marsa-Maestre, M.A. Lopez-Carmona, T. Ito, M. Zhang, Q. Bai, and K. Fujita, editors, Novel Insights in Agentbased Complex Automated Negotiation, volume 535 of Studies in Computational Intelligence, pages 163–170. Springer, Japan, 2014.
- [67] A.S.Y. Dirkzwager, M.J.C. Hendrikx, and J.R. Ruiter. The Negotiator: A dynamic strategy for bilateral negotiations with time-based discounts. In Takayuki Ito, Minjie Zhang, Valentin Robu, and Tokuro Matsuo, editors, Complex Automated Negotiations: Theories, Models, and Software Competitions, volume 435 of Studies in Computational Intelligence, pages 217–221. Springer Berlin Heidelberg, 2013.
- [68] M. Dumas, G. Governatori, A.H.M. Ter Hofstede, and P. Oaks. A formal approach to negotiating agents development. *Electronic Commerce Research and Applications*, 1(2):193–207, 2002.
- [69] Ren-Jye Dzeng and Yu-Chun Lin. Searching for better negotiation agreement based on genetic algorithm. Computer-Aided Civil and Infrastructure Engineering, 20(4):280–293, 2005.

- [70] Torsten Eymann. Co-evolution of bargaining strategies in a decentralized multi-agent system. In AAAI fall 2001 symposium on negotiation methods for autonomous cooperative systems, pages 126–134, 2001.
- [71] Angela Fabregues, David Navarro, Alejandro Serrano, and Carles Sierra. Dipgame: A testbed for multiagent systems. In *Proceedings of the 9th International Conference on Autonomous Agents and Multiagent Systems*, volume 1 of *AAMAS '10*, pages 1619–1620, Richland, SC, 2010. International Foundation for Autonomous Agents and Multiagent Systems.
- [72] Angela Fabregues and Carles Sierra. Dipgame: a challenging negotiation testbed. *Engineering Applications of Artificial Intelligence*, 24(7):1137–1146, 2011.
- [73] Fang Fang, Ye Xin, Xia Yun, and Xu Haitao. An opponent's negotiation behavior model to facilitate buyer-seller negotiations in supply chain management. *Electronic Commerce and Security, International Symposium*, 0:582–587, 2008.
- [74] G.M. Farag, S.E.S. AbdelRahman, R. Bahgat, and A.M. A-Moneim. Towards KDE mining approach for multi-agent negotiation. In *Informatics and Systems* (INFOS), 2010 The 7th International Conference on, pages 1–7. IEEE, 2010.
- [75] Peyman Faratin, Carles Sierra, and Nick R. Jennings. Negotiation decision functions for autonomous agents. *Robotics and Autonomous Systems*, 24(3-4):159 – 182, 1998. Multi-Agent Rationality.
- [76] Peyman Faratin, Carles Sierra, and Nick R. Jennings. Using similarity criteria to make issue trade-offs in automated negotiations. *Artificial Intelligence*, 142(2):205 237, 2002. International Conference on MultiAgent Systems 2000.
- [77] S. Fatima, M. Wooldridge, and N.R. Jennings. Optimal negotiation of multiple issues in incomplete information settings. In *Proceedings of the Third International Joint Conference on Autonomous Agents and Multiagent Systems*, volume 3, pages 1080–1087. IEEE Computer Society, 2004.
- [78] S. S. Fatima, M. Wooldridge, and N. R. Jennings. An agenda-based framework for multi-issue negotiation. *Artificial Intelligence*, 152(1):1–45, 2004.
- [79] S. S. Fatima, M. Wooldridge, and N. R. Jennings. A comparative study of game theoretic and evolutionary models of bargaining for software agents. *Artificial Intelligence Review*, 23(2):187–205, 2005.
- [80] S. S. Fatima, M. Wooldridge, and N. R. Jennings. Multi-issue negotiation with deadlines. *Journal of Artificial Intelligence Research*, 27:381–417, 2006.
- [81] S. S. Fatima, M. Wooldridge, and N. R. Jennings. On efficient procedures for multi-issue negotiation. Agent-Mediated Electronic Commerce, 4452:31–45 249, 2007.

- [82] S. Shaheen Fatima, Michael Wooldridge, and Nicholas R. Jennings. Optimal negotiation strategies for agents with incomplete information. In *Revised Papers from the 8th International Workshop on Intelligent Agents VIII*, ATAL '01, pages 377–392, London, UK, UK, 2002. Springer-Verlag.
- [83] Shaheen S. Fatima, Michael Wooldridge, and Nicholas R. Jennings. Multi-issue negotiation under time constraints. In AAMAS '02: Proceedings of the first international joint conference on Autonomous agents and multiagent systems, pages 143–150, New York, NY, USA, 2002. ACM.
- [84] Thomas S. Ferguson. Who solved the secretary problem? *Statistical Science*, 4(3):pp. 282–289, 1989.
- [85] Sevan Ficici and Avi Pfeffer. Modeling how humans reason about others with partial information. In *Proceedings of AAMAS'08*, pages 315–322, 2008.
- [86] Radmila Fishel, Maya Bercovitch, and Ya'akov(Kobi) Gal. Bram agent. In Takayuki Ito, Minjie Zhang, Valentin Robu, and Tokuro Matsuo, editors, Complex Automated Negotiations: Theories, Models, and Software Competitions, volume 435 of Studies in Computational Intelligence, pages 213–216. Springer Berlin Heidelberg, 2013.
- [87] P. R. Freeman. The secretary problem and its extensions: A review. *International Statistical Review / Revue Internationale de Statistique*, 51(2):pp. 189–206, 1983.
- [88] Asaf Frieder and Gal Miller. Value model agent: A novel preference profiler for negotiation with agents. In Takayuki Ito, Minjie Zhang, Valentin Robu, and Tokuro Matsuo, editors, Complex Automated Negotiations: Theories, Models, and Software Competitions, volume 435 of Studies in Computational Intelligence, pages 199–203. Springer Berlin Heidelberg, 2013.
- [89] Katsuhide Fujita, Takayuki Ito, Tim Baarslag, Koen Hindriks, Catholijn Jonker, Sarit Kraus, and Raz Lin. The second automated negotiating agents competition (ANAC 2011). In Takayuki Ito, Minjie Zhang, Valentin Robu, and Tokuro Matsuo, editors, Complex Automated Negotiations: Theories, Models, and Software Competitions, volume 435 of Studies in Computational Intelligence, pages 183–197. Springer Berlin Heidelberg, 2013.
- [90] Katsuhide Fujita, Takayuki Ito, and Mark Klein. Approximately fair and secure protocols for multiple interdependent issues negotiation. In *Proceedings of The 8th International Conference on Autonomous Agents and Multiagent Systems Volume 2*, AAMAS '09, pages 1287–1288, Richland, SC, 2009. International Foundation for Autonomous Agents and Multiagent Systems.
- [91] Karen K. Fullam, Tomas B. Klos, Guillaume Muller, Jordi Sabater, Andreas Schlosser, K. Suzanne Barber, Jeffrey S. Rosenschein, Laurent Vercouter, and Marco Voss. A specification of the agent reputation and trust (art) testbed:

- experimentation and competition for trust in agent societies. In *The 4th International Joint Conference on Autonomous Agents and MultiAgent Systems* (AAMAS), pages 512–518. ACM Press, 2005.
- [92] Ya'akov Gal, Barbara J Grosz, Sarit Kraus, Avi Pfeffer, and Stuart Shieber. Colored trails: a formalism for investigating decision-making in strategic environments. In *Proceedings of the 2005 IJCAI workshop on reasoning, representation, and learning in computer games*, pages 25–30, 2005.
- [93] Ya'akov Gal, Sarit Kraus, Michele Gelfand, Hilal Khashan, and Elizabeth Salmon. An adaptive agent for negotiating with people in different cultures. *ACM Trans. Intell. Syst. Technol.*, 3(1):8:1–8:24, October 2011.
- [94] R.R. Gehani. Management of Technology and Operations. Wiley, 1998.
- [95] Enrico H. Gerding, David D.B. Bragt, and J. A. L Poutré. Scientific approaches and techniques for negotiation. a game theoretic and artificial intelligence perspective. Technical report, CWI (Centre for Mathematics and Computer Science), Amsterdam, The Netherlands, 2000.
- [96] Dhananjay K. Gode and Shyam Sunder. Allocative efficiency in markets with zero intelligence (ZI) traders: Market as a partial substitute for individual rationality. *Journal of Political Economy*, 101(1):119–137, 1993.
- [97] Amy Greenwald and Peter Stone. Autonomous bidding agents in the trading agent competition. *IEEE Internet Computing*, 5(2):52–60, 2001.
- [98] Robert H. Guttman and Pattie Maes. Agent-mediated integrative negotiation for retail electronic commerce. In Pablo Noriega and Carles Sierra, editors, *Agent Mediated Electronic Commerce*, volume 1571 of *Lecture Notes in Computer Science*, pages 70–90. Springer Berlin Heidelberg, 1999.
- [99] Jeonghwan Gwak and Kwang Mong Sim. Bayesian learning based negotiation agents for supporting negotiation with incomplete information. In *Proceedings* of the International MultiConference of Engineers and Computer Scientists, volume 1, 2011.
- [100] Valeriia Haberland, Simon Miles, and Michael Luck. Adaptive negotiation for resource intensive tasks in grids. In *STAIRS*, pages 125–136, 2012.
- [101] David Hales. Neg-o-net a negotiation simulation test-bed. Technical Report CPM-02-109, CPM, 4 2002.
- [102] J. Hao and H.-f Leung. CUHK agent: an adaptive negotiation strategy for bilateral negotiations over multiple items. In I. Marsa-Maestre, M.A. Lopez-Carmona, T. Ito, M. Zhang, Q. Bai, and K. Fujita, editors, Novel Insights in Agent-based Complex Automated Negotiation, volume 535 of Studies in Computational Intelligence, pages 171–180. Springer, Japan, 2014.

- [103] Jianye Hao and Ho-Fung Leung. ABiNeS: An adaptive bilateral negotiating strategy over multiple items. In *Proceedings of the The 2012 IEEE/WIC/ACM International Joint Conferences on Web Intelligence and Intelligent Agent Technology Volume 02*, WI-IAT '12, pages 95–102, Washington, DC, USA, 2012. IEEE Computer Society.
- [104] Minghua He, N.R. Jennings, and Ho fung Leung. On agent-mediated electronic commerce. *Knowledge and Data Engineering, IEEE Transactions on*, 15(4):985–1003, 2003.
- [105] Peter Henderson, Stephen Crouch, Robert John Walters, and Qinglai Ni. Comparison of some negotiation algorithms using a tournament-based approach. In Jaime G. Carbonell, Jörg Siekmann, Ryszard Kowalczyk, Jörg P. Müller, Huaglory Tianfield, and Rainer Unland, editors, Agent Technologies, Infrastructures, Tools, and Applications for E-Services, volume 2592 of Lecture Notes in Computer Science, pages 137–150. Springer Berlin Heidelberg, 2003.
- [106] K. Hindriks, C.M. Jonker, and D. Tykhonov. The benefits of opponent models in negotiation. In *Proceedings of the 2009 IEEE/WIC/ACM International Joint Conference on Web Intelligence and Intelligent Agent Technology*, volume 2, pages 439–444. IEEE Computer Society, 2009.
- [107] K. Hindriks, C.M. Jonker, and D. Tykhonov. Let's dans! an analytic framework of negotiation dynamics and strategies. Web Intelligence and Agent Systems, 9(4):319–335, 2011.
- [108] Koen Hindriks, Catholijn M. Jonker, Sarit Kraus, Raz Lin, and Dmytro Tykhonov. Genius: negotiation environment for heterogeneous agents. In Proceedings of The 8th International Conference on Autonomous Agents and Multiagent Systems Volume 2, AAMAS '09, pages 1397–1398, Richland, SC, 2009. International Foundation for Autonomous Agents and Multiagent Systems.
- [109] Koen Hindriks, Catholijn M. Jonker, and Dmytro Tykhonov. Negotiation dynamics: Analysis, concession tactics, and outcomes. In *Proceedings of the 2007 IEEE/WIC/ACM International Conference on Intelligent Agent Technology*, IAT '07, pages 427–433, Washington, DC, USA, 2007. IEEE Computer Society.
- [110] Koen V. Hindriks, Catholijn Jonker, and Dmytro Tykhonov. Towards an open negotiation architecture for heterogeneous agents. In Matthias Klusch, Michal Pechoucek, and Axel Polleres, editors, *Cooperative Information Agents XII*, volume 5180 of *Lecture Notes in Computer Science*, pages 264–279. Springer Berlin Heidelberg, 2008.
- [111] Koen V. Hindriks and Catholijn M. Jonker. Creating human-machine synergy in negotiation support systems: towards the pocket negotiator. In *Proceedings* of the 1st International Working Conference on Human Factors and Computa-

- tional Models in Negotiation, HuCom '08, pages 47–54, New York, NY, USA, 2009. ACM.
- [112] Koen V. Hindriks and Dmytro Tykhonov. Opponent modelling in automated multi-issue negotiation using bayesian learning. In *Proceedings of the 7th international joint conference on Autonomous agents and multiagent systems* Volume 1, AAMAS '08, pages 331–338, Richland, SC, 2008. International Foundation for Autonomous Agents and Multiagent Systems.
- [113] Koen V. Hindriks and Dmytro Tykhonov. Towards a quality assessment method for learning preference profiles in negotiation. In Wolfgang Ketter, Han Poutré, Norman Sadeh, Onn Shehory, and William Walsh, editors, Agent-Mediated Electronic Commerce and Trading Agent Design and Analysis, volume 44 of Lecture Notes in Business Information Processing, pages 46–59. Springer Berlin Heidelberg, 2010.
- [114] Chongming Hou. Predicting agents tactics in automated negotiation. In *Proceedings of the IEEE/WIC/ACM International Conference on Intelligent Agent Technology*, pages 127–133. IEEE Computer Society, Published by the IEEE Computer Society, 2004.
- [115] L. Ilany and Y. (K.) Gal. The simple-meta agent. In I. Marsa-Maestre, M.A. Lopez-Carmona, T. Ito, M. Zhang, Q. Bai, and K. Fujita, editors, Novel Insights in Agent-based Complex Automated Negotiation, volume 535 of Studies in Computational Intelligence, pages 197–200. Springer, Japan, 2014.
- [116] Litan Ilany and Yakov Gal. Algorithm selection in bilateral negotiation. In *Proceedings of the Twenty-Seventh AAAI Conference on Artificial Intelligence* (AAAI 2013), 2013.
- [117] Takayuki Ito, Hiromitsu Hattori, and Mark Klein. Multi-issue negotiation protocol for agents: exploring nonlinear utility spaces. In *Proceedings of the 20th international joint conference on artifical intelligence*, IJCAI'07, pages 1347–1352, San Francisco, CA, USA, 2007. Morgan Kaufmann Publishers Inc.
- [118] Takayuki Ito, Mark Klein, and Hiromitsu Hattori. A multi-issue negotiation protocol among agents with nonlinear utility functions. *Multiagent Grid Syst.*, 4(1):67–83, 1 2008.
- [119] H. Jazayeriy, M. Azmi-Murad, M.N. Sulaiman, and N.I. Udzir. A review on soft computing techniques in automated negotiation. *Scientific Research and Essays*, 6(24):5100–5106, 2011.
- [120] Hamid Jazayeriy, Masrah Azmi-Murad, Nasir Sulaiman, and Nur Izura Udizir. The learning of an opponent's approximate preferences in bilateral automated negotiation. *Journal of theoretical and applied electronic commerce research*, 6(3):65–84, 12 2011.
- [121] George F. Jenks and Dept. of Geography University of Kansas. Optimal Data

- Classification For Choropleth Maps. Occasional paper. University of Kansas, 1977.
- [122] N. R. Jennings and E. H. Mamdani. Using joint responsibility to coordinate collaborative problem solving in dynamic environments. In 10th National Conf. on Artificial Intelligence (AAAI-92), pages 269–275, 1992.
- [123] N.R. Jennings, P. Faratin, A.R. Lomuscio, S. Parsons, M.J. Wooldridge, and C. Sierra. Automated negotiation: Prospects, methods and challenges. *Group Decision and Negotiation*, 10(2):199–215, 2001.
- [124] Catholijn Jonker and Valentin Robu. Automated multi-attribute negotiation with efficient use of incomplete preference information. In *Proceedings of the Third International Joint Conference on Autonomous Agents and Multiagent Systems Volume 3*, AAMAS '04, pages 1054–1061, Washington, DC, USA, 2004. IEEE Computer Society.
- [125] Catholijn Jonker, Valentin Robu, and Jan Treur. An agent architecture for multi-attribute negotiation using incomplete preference information. Autonomous Agents and Multi-Agent Systems, 15:221–252, 2007.
- [126] Catholijn M. Jonker. The pocket negotiator, synergy between man and machine. NWO Grant proposal, 2007.
- [127] C.M. Jonker and J. Treur. An agent architecture for multi-attribute negotiation. In *Proceedings of IJCAI'01*, pages 1195–1201, 2001.
- [128] Alan H. Karp, R. Wu, K-Y Chen, and A. Zhang. A game tree strategy for automated negotiation. In *Proceedings of the 5th ACM conference on Electronic* commerce, EC '04, pages 228–229, New York, NY, USA, 2004. ACM.
- [129] Shogo Kawaguchi, Katsuhide Fujita, and Takayuki Ito. Compromising strategy based on estimated maximum utility for automated negotiation agents competition (ANAC-10). In Kishan G. Mehrotra, Chilukuri K. Mohan, Jae C. Oh, Pramod K. Varshney, and Moonis Ali, editors, *Modern Approaches in Applied Intelligence*, volume 6704 of *Lecture Notes in Computer Science*, pages 501–510. Springer Berlin Heidelberg, 2011.
- [130] Shogo Kawaguchi, Katsuhide Fujita, and Takayuki Ito. AgentK: Compromising strategy based on estimated maximum utility for automated negotiating agents. In Takayuki Ito, Minjie Zhang, Valentin Robu, Shaheen Fatima, and Tokuro Matsuo, editors, New Trends in Agent-Based Complex Automated Negotiations, volume 383 of Studies in Computational Intelligence, pages 137–144. Springer Berlin Heidelberg, 2012.
- [131] Shogo Kawaguchi, Katsuhide Fujita, and Takayuki Ito. Compromising strategy based on estimated maximum utility for automated negotiating agents. In Takayuki Ito, Minjie Zhang, Valentin Robu, Shaheen Fatima, and Tokuro

- Matsuo, editors, New Trends in Agent-based Complex Automated Negotiations, Series of Studies in Computational Intelligence, pages 137–144, Berlin, Heidelberg, 2012. Springer-Verlag.
- [132] Shogo Kawaguchi, Katsuhide Fujita, and Takayuki Ito. AgentK2: Compromising strategy based on estimated maximum utility for automated negotiating agents. In Takayuki Ito, Minjie Zhang, Valentin Robu, and Tokuro Matsuo, editors, Complex Automated Negotiations: Theories, Models, and Software Competitions, volume 435 of Studies in Computational Intelligence, pages 235–241. Springer Berlin Heidelberg, 2013.
- [133] Ralph L. Keeney and Howard Raiffa. Decisions with Mutliple Objectives. Cambridge University Press, 1976.
- [134] G. E. Kersten and S. J. Noronha. Rational agents, contract curves, and inefficient compromises. *Trans. Sys. Man Cyber. Part A*, 28(3):326–338, 5 1998.
- [135] G. E. Kersten and S. J. Noronha. WWW-based negotiation support: design, implementation, and use. *Decision Support Systems*, 25(2):135–154, 1999.
- [136] Gregory E. Kersten and Hsiangchu Lai. Negotiation support and e-negotiation systems: An overview. *Group Decision and Negotiation*, 16(6):553–586, 2007.
- [137] Gregory E. Kersten and Grant Zhang. Mining inspire data for the determinants of successful internet negotiations. *InterNeg Research Papers INR 04/01 Central European Journal of OperationalResearch*, 11(3):297–316, 2003.
- [138] Wolfgang Ketter, John Collins, Prashant Reddy, Christoph Flath, and Mathijs Weerdt. The power trading agent competition. *ERIM Report Series Reference No. ERS-2011-027-LIS*, 2011.
- [139] Mark Klein, Peyman Faratin, Hiroki Sayama, and Yaneer Bar-Yam. Negotiating complex contracts. *Group Decision and Negotiation*, 12:111–125, 2003.
- [140] Mark Klein and Stephen C.-Y. Lu. Conflict resolution in cooperative design. Artificial Intelligence in Engineering, 4(4):168 – 180, 1989.
- [141] Tomas Klos, Koye Somefun, and Han La Poutre. Automated interactive sales processes. *IEEE Intelligent Systems*, 26(4):54–61, 2011.
- [142] K. Kolomvatsos, C. Anagnostopoulos, and S. Hadjiefthymiades. Determining the optimal stopping time for automated negotiations. *IEEE Transactions on Systems, Man, and Cybernetics: Systems*, 99:1–1, September 2013.
- [143] Kostas Kolomvatsos and Stathes Hadjieftymiades. On the use of particle swarm optimization and kernel density estimator in concurrent negotiations. *Information Sciences*, 262:99–116, March 2014.
- [144] R. Kowalczyk, M. Ulieru, and R. Unland. Integrating mobile and intelligent

- agents in advanced e-commerce: A survey. In Agent Technologies, Infrastructures, Tools, and Applications for E-Services, pages 295–313. Springer, 2002.
- [145] S. Kraus. Automated negotiation and decision making in multiagent environments. *Multi-agent systems and applications*, 1:150, 2001.
- [146] S. Kraus and D. Lehmann. Designing and building a negotiating automated agent. *Computational Intelligence*, 11(1):132–171, 1995.
- [147] S. Kraus, J. Wilkenfeld, M. A. Harris, and E. Blake. The hostage crisis simulation. *Simulation & Gaming*, 23(4):398–416, 1992.
- [148] Sarit Kraus. Negotiation and cooperation in multi-agent environments. Artificial Intelligence, 94(1-2):79–97, 1997.
- [149] Sarit Kraus. Strategic Negotiation in Multiagent Environments. MIT Press, 10 2001.
- [150] Sarit Kraus, Penina Hoz-Weiss, Jonathan Wilkenfeld, David R. Andersen, and Amy Pate. Resolving crises through automated bilateral negotiations. *Artificial Intelligence*, 172(1):1 18, 2008.
- [151] Sarit Kraus, Jonathan Wilkenfeld, and Gilad Zlotkin. Multiagent negotiation under time constraints. *Artificial Intelligence*, 75(2):297 345, 1995.
- [152] Hsiangchu Lai, Her-Sen Doong, Chi-Chung Kao, and Gregory Kersten. Negotiators' communication, perception of their counterparts, and performance in dyadic e-negotiations. *Group Decision and Negotiation*, 15:429–447, 2006.
- [153] Raymond Y.K. Lau, Yuefeng Li, Dawei Song, and Ron Chi Wai Kwok. Knowledge discovery for adaptive negotiation agents in e-marketplaces. *Decision Support Systems*, 45(2):310–323, 2008.
- [154] Chun Ching Lee and C. Ou-Yang. A neural networks approach for forecasting the supplier's bid prices in supplier selection negotiation process. *Expert Systems with Applications*, 36(2, Part 2):2961–2970, 2009.
- [155] Bjorn Leonardz. To stop or not to stop. Some elementary optimal stopping problems with economic interpretations. Almqvist & Wiksell, Stockholm, 1973.
- [156] R. J. Lewicki, D. M. Saunders, and J. W. Minton. Essentials of Negotiation. McGraw-Hill, Boston, MA, 2003.
- [157] C. Li, J. Giampapa, and K. Sycara. A review of research literature on bilateral negotiations. Technical report, Robotics Institute, Pittsburgh, PA, 11 2003.
- [158] Cuihong Li, J. Giampapa, and K. Sycara. Bilateral negotiation decisions with uncertain dynamic outside options. Systems, Man, and Cybernetics, Part C: Applications and Reviews, IEEE Transactions on, 36(1):31–44, Jan 2006.

- [159] R. Lin, S. Kraus, D. Tykhonov, K. Hindriks, and C.M. Jonker. Supporting the design of general automated negotiators. In *Proceedings of the Second International Workshop on Agent-based Complex Automated Negotiations (ACAN'09)*, volume 319, pages 69 87. Springer, Springer, 2011.
- [160] Raz Lin, Yehoshua Gev, and Sarit Kraus. Bridging the gap: Face-to-face negotiations with an automated mediator. *IEEE Intelligent Systems*, 26(6):40–47, 2011.
- [161] Raz Lin and Sarit Kraus. Can automated agents proficiently negotiate with humans? *Commun. ACM*, 53(1):78–88, 1 2010.
- [162] Raz Lin and Sarit Kraus. From research to practice: Automated negotiations with people. In Antonio Krüger and Tsvi Kuflik, editors, *Ubiquitous Display Environments*, Cognitive Technologies, pages 195–212. Springer Berlin Heidelberg, 2012.
- [163] Raz Lin, Sarit Kraus, Tim Baarslag, Dmytro Tykhonov, Koen Hindriks, and Catholijn M. Jonker. Genius: An integrated environment for supporting the design of generic automated negotiators. *Computational Intelligence*, 30(1):48– 70, 2014.
- [164] Raz Lin, Sarit Kraus, Jonathan Wilkenfeld, and James Barry. An automated agent for bilateral negotiation with bounded rational agents with incomplete information. In *Proceedings of the 2006 conference on ECAI 2006: 17th European Conference on Artificial Intelligence August 29 September 1, 2006, Riva del Garda, Italy*, pages 270–274, Amsterdam, The Netherlands, The Netherlands, 2006. IOS Press.
- [165] Raz Lin, Sarit Kraus, Jonathan Wilkenfeld, and James Barry. Negotiating with bounded rational agents in environments with incomplete information using an automated agent. *Artificial Intelligence*, 172(6-7):823 851, 2008.
- [166] Raz Lin, Yinon Oshrat, and Sarit Kraus. Investigating the benefits of automated negotiations in enhancing people's negotiation skills. In AAMAS '09: Proceedings of The 8th International Conference on Autonomous Agents and Multiagent Systems, pages 345–352, 2009.
- [167] Michael Littman and Martin Zinkevich. The 2006 AAAI computer poker competition. *ICGA Journal*, 29(3):166, 2006.
- [168] Alessio Lomuscio, Michael Wooldridge, and Nicholas Jennings. A classification scheme for negotiation in electronic commerce. In Frank Dignum and Carles Sierra, editors, *Agent Mediated Electronic Commerce*, volume 1991 of *Lecture Notes in Computer Science*, pages 19–33. Springer Berlin Heidelberg, 2001.
- [169] Alessio R. Lomuscio, Michael Wooldridge, and Nicholas R. Jennings. A classification scheme for negotiation in electronic commerce. *Group Decision and Negotiation*, 12(1):31–56, 2003.

- [170] Miguel A. Lopez-Carmona, Ivan Marsa-Maestre, Mark Klein, and Takayuki Ito. Addressing stability issues in mediated complex contract negotiations for constraint-based, non-monotonic utility spaces. *Autonomous Agents and Multi-Agent Systems*, 24(3):485–535, 2012.
- [171] Efrat Manistersky, Raz Lin, and Sarit Kraus. Understanding how people design trading agents over time. In *Proceedings of AAMAS'08*, pages 1593–1596, 2008.
- [172] Ivan Marsa-Maestre, Mark Klein, Enrique de la Hoz, and Miguel A. Lopez-Carmona. Negowiki: A set of community tools for the consistent comparison of negotiation approaches. In David Kinny, JaneYung-jen Hsu, Guido Governatori, and AdityaK. Ghose, editors, Agents in Principle, Agents in Practice, volume 7047 of Lecture Notes in Computer Science, pages 424–435, Berlin, Heidelberg, 2011. Springer-Verlag.
- [173] Ivan Marsa-Maestre, Mark Klein, Catholijn M. Jonker, and Reyhan Aydoğan. From problems to protocols: Towards a negotiation handbook. *Decision Support Systems*, 2013.
- [174] Ivan Marsa-Maestre, Miguel A Lopez-Carmona, Juan R Velasco, Takayuki Ito, Mark Klein, and Katsuhide Fujita. Balancing utility and deal probability for auction-based negotiations in highly nonlinear utility spaces. In *Proceedings of the 21st international joint conference on artifical intelligence*, pages 214–219. Morgan Kaufmann Publishers Inc., 2009.
- [175] Marisa Masvoula. Forecasting negotiation counterpart's offers: A focus on session-long learning agents. In COGNITIVE 2013, The Fifth International Conference on Advanced Cognitive Technologies and Applications, pages 71–76, 2013.
- [176] Marisa Masvoula, Constantine Halatsis, and Drakoulis Martakos. Predictive automated negotiators employing risk-seeking and risk-averse strategies. In Lazaros Iliadis and Chrisina Jayne, editors, Engineering Applications of Neural Networks, volume 363 of IFIP Advances in Information and Communication Technology, pages 325–334. Springer Boston, 2011.
- [177] Noyda Matos, Carles Sierra, and Nick R. Jennings. Determining successful negotiation strategies: an evolutionary approach. In *Multi Agent Systems*, 1998. Proceedings. International Conference on, pages 182–189, 1998.
- [178] Y. Mazliah and Y. Gal. Coordination in multi-player human-computer groups. In *Proc. of the First Human-Agent Interaction Design and Models Workshop (HAIDM)*, 2005.
- [179] Wilson Wai Ho Mok and R. P. Sundarraj. Learning algorithms for single-instance electronic negotiations using the time-dependent behavioral tactic. *ACM Trans. Internet Technol.*, 5(1):195–230, 2 2005.
- [180] S. Morii and T. Ito. AgentMR: concession strategy based on heuristic for

- automated negotiating agents. In I. Marsa-Maestre, M.A. Lopez-Carmona, T. Ito, M. Zhang, Q. Bai, and K. Fujita, editors, *Novel Insights in Agent-based Complex Automated Negotiation*, volume 535 of *Studies in Computational Intelligence*, pages 181–186. Springer, Japan, 2014.
- [181] Chhaya Mudgal and Julita Vassileva. Bilateral negotiation with incomplete and uncertain information: A decision-theoretic approach using a model of the opponent. In *Proceedings of the 4th International Workshop on Cooperative Information Agents IV, The Future of Information Agents in Cyberspace*, CIA '00, pages 107–118, London, UK, UK, 2000. Springer-Verlag.
- [182] J Keith Murnighan, Linda Babcock, Leigh Thompson, and Madan Pillutla. The information dilemma in negotiations: Effects of experience, incentives, and integrative potential. *International Journal of Conflict Management*, 10(4):313–339, 1999.
- [183] C. Di Napoli, D. Di Nocera, and S. Rossi. Negotiating parking spaces in smart cities. In *Proceeding of the 8th International Workshop on Agents in Traffic and Transportation, in conjunction with AAMAS*, 2014.
- [184] Vidya Narayanan and Nicholas R. Jennings. Learning to negotiate optimally in non-stationary environments. In Matthias Klusch, Michael Rovatsos, and Terry R. Payne, editors, *Cooperative Information Agents X*, volume 4149 of *Lecture Notes in Computer Science*, pages 288–300. Springer Berlin Heidelberg, 2006.
- [185] Thuc Duong Nguyen and Nicholas R. Jennings. Coordinating multiple concurrent negotiations. In *Proceedings of the Third International Joint Conference on Autonomous Agents and Multiagent Systems Volume 3*, AAMAS '04, pages 1064–1071, Washington, DC, USA, 2004. IEEE Computer Society.
- [186] Christoph Niemann and Florian Lang. Assess your opponent: A bayesian process for preference observation in multi-attribute negotiations. In Takayuki Ito, Minjie Zhang, Valentin Robu, Shaheen Fatima, and Tokuro Matsuo, editors, Advances in Agent-Based Complex Automated Negotiations, volume 233 of Studies in Computational Intelligence, pages 119–137. Springer Berlin Heidelberg, 2009.
- [187] Jinzhong Niu, Kai Cai, Simon Parsons, Peter McBurney, and Enrico H. Gerding. What the 2007 tac market design game tells us about effective auction mechanisms. *Autonomous Agents and Multi-Agent Systems*, 21:172–203, 2010.
- [188] M. Oprea. An adaptive negotiation model for agent-based electronic commerce. Studies in Informatics and Control, 11(3):271–279, 2002.
- [189] Martin J. Osborne and Ariel Rubinstein. Bargaining and Markets (Economic Theory, Econometrics, and Mathematical Economics). Academic Press, 4 1990.

- [190] Martin J. Osborne and Ariel Rubinstein. A Course in Game Theory, volume 1. The MIT Press, 1 edition, 1994.
- [191] Y. Oshrat, R. Lin, and S. Kraus. Facing the challenge of human-agent negotiations via effective general opponent modeling. In *Proceedings of The 8th International Conference on Autonomous Agents and Multiagent Systems*, volume 1, pages 377–384. International Foundation for Autonomous Agents and Multiagent Systems, 2009.
- [192] Kivanc Ozonat and Sharad Singhal. Design of negotiation agents based on behavior models. In Lei Chen, Peter Triantafillou, and Torsten Suel, editors, Web Information Systems Engineering WISE 2010, volume 6488 of Lecture Notes in Computer Science, pages 308–321. Springer Berlin Heidelberg, 2010.
- [193] I. Papaioannou, I. Roussaki, and M. Anagnostou. Multi-modal opponent behaviour prognosis in e-negotiations. In *Proceedings of the 11th international conference on Artificial neural networks conference on Advances in computational intelligence-Volume Part I*, pages 113–123. Springer-Verlag, 2011.
- [194] I.V. Papaioannou, I.G. Roussaki, and M.E. Anagnostou. Neural networks against genetic algorithms for negotiating agent behaviour prediction. *Web Intelligence and Agent Systems*, 6(2):217–233, 2008.
- [195] Alina Pommeranz. Designing Human-Centered Systems for Reflective Decision Making. Dissertation, Delft University of Technology, 2012.
- [196] Alina Pommeranz, Joost Broekens, Wietske Visser, Willem-Paul Brinkman, Pascal Wiggers, and Catholijn M. Jonker. Multi-angle view on preference elicitation for negotiation support systems. In Proceedings of the 1st International Working Conference on Human Factors and Computational Models in Negotiation, HuCom '08, pages 19–26, New York, NY, USA, 2009. ACM.
- [197] Alina Pommeranz, Christian Detweiler, Pascal Wiggers, and Catholijn Jonker. Elicitation of situated values: need for tools to help stakeholders and designers to reflect and communicate. *Ethics and Information Technology*, 14(4):285–303, 2012.
- [198] D. G. Pruitt. Negotiation Behavior. Academic Press, 1981.
- [199] Yong quan Liang and Yong Yuan. Co-evolutionary stability in the alternating-offer negotiation. In *Cybernetics and Intelligent Systems*, 2008 IEEE Conference on, pages 1176–1180, 2008.
- [200] S.A. Rahman, R. Bahgat, and G.M. Farag. Order statistics bayesian-mining agent modelling for automated negotiation. *Informatica: An International Journal of Computing and Informatics*, 35(1):123–137, 2011.
- [201] Iyad Rahwan, Sarvapalic Ramchurn, Nicholas R. Jennings, Peter McBurney,

- Simon Parsons, and Liz Sonenberg. Argumentation-based negotiation. *The Knowledge Engineering Review*, 18(04):343–375, 2003.
- [202] H. Raiffa. The art and science of negotiation: How to resolve conflicts and get the best out of bargaining. Harvard University Press, Cambridge, MA, 1982.
- [203] Howard Raiffa, John Richardson, and David Metcalfe. *Negotiation Analysis:* The Science and Art of Collaborative Decision Making. Harvard University Press, 2003.
- [204] Hsin Rau, Mou-Hsing Tsai, Chao-Wen Chen, and Wei-Jung Shiang. Learning-based automated negotiation between shipper and forwarder. *Computers & industrial engineering*, 51(3):464–481, 2006.
- [205] Fenghui Ren and Minjie Zhang. Predicting partner's behaviors in negotiation by using regression analysis. In Zili Zhang and Jörg Siekmann, editors, *Knowledge Science*, *Engineering and Management*, volume 4798 of *Lecture Notes in Computer Science*, pages 165–176. Springer Berlin Heidelberg, 2007.
- [206] Z. Ren and CJ Anumba. Learning in multi-agent systems: a case study of construction claims negotiation. Advanced Engineering Informatics, 16(4):265– 275, 2002.
- [207] Angelo Restificar and Peter Haddawy. Inferring implicit preferences from negotiation actions. In *International Symposium on Artificial Intelligence and Mathematics*, Fort Lauderdale, Florida, USA, 1 2004.
- [208] John T.E. Richardson. Eta squared and partial eta squared as measures of effect size in educational research. *Educational Research Review*, 6(2):135–147, 2011.
- [209] W.N. Robinson. Negotiation behavior during requirement specification. In Software Engineering, 1990. Proceedings of the 12th International Conference on, pages 268–276, 1990.
- [210] V. Robu, DJA Somefun, and JA La Poutré. Modeling complex multi-issue negotiations using utility graphs. In Proceedings of the fourth international joint conference on Autonomous agents and multiagent systems, pages 280–287. ACM, 2005.
- [211] Valentin Robu and Han La Poutré. Retrieving the structure of utility graphs used in multi-item negotiations through collaborative filtering of aggregate buyer preferences. In *In Proc. of the 2nd Int. Wk. on Rational, Robust and Secure Negotiations in MAS.* Springer, 2006.
- [212] A. Rogers, R.K. Dash, S.D. Ramchurn, P. Vytelingum, and N.R. Jennings. Coordinating team players within a noisy iterated prisoner's dilemma tournament. Theoretical Computer Science, 377(1-3):243 – 259, 2007.

- [213] Raquel Ros and Carles Sierra. A negotiation meta strategy combining trade-off and concession moves. *Autonomous Agents and Multi-Agent Systems*, 12:163–181, 2006.
- [214] Jeffrey S. Rosenschein and Gilad Zlotkin. Rules of encounter: designing conventions for automated negotiation among computers. MIT Press, Cambridge, MA, USA, 1994.
- [215] J.S. Rosenschein. Rational interaction: cooperation among intelligent agents. PhD thesis, Stanford University, Stanford, CA, USA, 1 1986. UMI order no. GAX86-08219.
- [216] J.Z. Rubin, B.R. Brown, and M. Deutsch. *The social psychology of bargaining and negotiation*. Academic press, 1975.
- [217] Ariel Rubinstein. Perfect equilibrium in a bargaining model. Econometrica, 50(1):97-109, 1982.
- [218] S. Saha and S. Sen. A bayes net approach to argumentation based negotiation. In Argumentation in multi-agent systems: first international workshop, ArgMAS 2004, New York, NY, USA, July 19, 2004: revised selected and invited papers, volume 3366, page 208. Springer Verlag, 2005.
- [219] Sabyasachi Saha, Anish Biswas, and Sandip Sen. Modeling opponent decision in repeated one-shot negotiations. In *Proceedings of the fourth international* joint conference on Autonomous agents and multiagent systems, AAMAS '05, pages 397–403, New York, NY, USA, 2005. ACM.
- [220] Víctor Sánchez-Anguix, Soledad Valero, Vicente Julián, Vicente Botti, and Ana García-Fornes. Evolutionary-aided negotiation model for bilateral bargaining in ambient intelligence domains with complex utility functions. *Information Sciences*, 222(0):25 46, 2013. Including Special Section on New Trends in Ambient Intelligence and Bio-inspired Systems.
- [221] Santiago Sánchez-Pagés. The use of conflict as a bargaining tool against unsophisticated opponents. ESE Discussion Papers 99, Edinburgh School of Economics, University of Edinburgh, March 2004.
- [222] Tuomas Sandholm and Victor R Lesser. Issues in automated negotiation and electronic commerce: Extending the contract net framework. In *Proceedings of the First International Conference on Multi-Agent Systems (ICMAS)*, pages 328–335, San Francisco, CA, 1995.
- [223] Tuomas Sandholm and Victor R. Lesser. Advantages of a leveled commitment contracting protocol. In William J. Clancey and Daniel S. Weld, editors, Proceedings of the Thirteenth National Conference on Artificial Intelligence and Eighth Innovative Applications of Artificial Intelligence Conference, AAAI 96, IAAI 96, Portland, Oregon, August 4-8, 1996, Volume 1, pages 126–133. AAAI Press / The MIT Press, 1996.

- [224] Tuomas Sandholm and Nir Vulkan. Bargaining with deadlines. In *Proceedings* of the sixteenth national conference on Artificial intelligence and the eleventh Innovative applications of artificial intelligence conference, AAAI '99/IAAI '99, pages 44–51, Menlo Park, CA, USA, 1999. American Association for Artificial Intelligence.
- [225] F. Schadd, S. Bakkes, and P. Spronck. Opponent modeling in real-time strategy games. In 8th International Conference on Intelligent Games and Simulation (GAME-ON 2007), pages 61–68, 2007.
- [226] Liviu Dan Serban, Gheorghe Cosmin Silaghi, and Cristian Marius Litan. Agent FSEGA time constrained reasoning model for bilateral multi-issue negotiations. In Takayuki Ito, Minjie Zhang, Valentin Robu, Shaheen Fatima, and Tokuro Matsuo, editors, New Trends in Agent-based Complex Automated Negotiations, Series of Studies in Computational Intelligence, pages 159–165, Berlin, Heidelberg, 2012. Springer-Verlag.
- [227] Onn Shehory and Sarit Kraus. Methods for task allocation via agent coalition formation. Artificial Intelligence, 101(1-2):165 200, 1998.
- [228] Carles Sierra. Negotiation and search. In AT, page 1, 2012.
- [229] Carles Sierra, Peyman Faratin, and Nick R. Jennings. A service-oriented negotiation model between autonomous agents. In M. Boman and W. van de Velde, editors, *Proceedings of the 8th European Workshop on Modelling Autonomous Agents in Multi-Agent World, MAAMAW-97*, volume 1237 of *Lecture Notes in Artificial Intelligence*, pages 17–35. Springer-Verlag, 1997.
- [230] G.C. Silaghi, L.D. Serban, and C.M. Litan. A framework for building intelligent SLA negotiation strategies under time constraints. In *Proceedings of Economics of Grids, Clouds, Systems, and Services: 7th International Workshop*, volume 6296, page 48. Springer-Verlag New York Inc, 2010.
- [231] Kwang Mong Sim. Blgan: Bayesian learning and genetic algorithm for supporting negotiation with incomplete information. *IEEE Transactions on Systems*, Man, and Cybernetics Part B: Cybernetics, 39(1):198–211, 2009.
- [232] Kwang Mong Sim, Yuanyuan Guo, and Benyun Shi. Adaptive bargaining agents that negotiate optimally and rapidly. In *Evolutionary Computation*, 2007. CEC 2007. IEEE Congress on, pages 1007–1014. IEEE, 2007.
- [233] Tilman Slembeck. Reputations and fairness in bargaining experimental evidence from a repeated ultimatum game with fixed opponents. Experimental, EconWPA, 1999.
- [234] Reid G. Smith. The contract net protocol: High-level communication and control in a distributed problem solver. *Computers, IEEE Transactions on*, C-29(12):1104–1113, 1980.

- [235] Israel Sofer, David Sarne, and Avinatan Hassidim. Negotiation in exploration-based environment. In *Proc. of the Twenty-Sixth AAAI Conference on Artificial Intelligence*, 2012.
- [236] D. Somefun and J. La Poutré. A fast method for learning non-linear preferences online using anonymous negotiation data. Agent-mediated electronic commerce. Automated negotiation and strategy design for electronic markets, 4452:118–131, 2007.
- [237] Ingolf Stahl. Bargaining theory. Economic Research Institute, Stockholm, 1972.
- [238] Peter Stone and Amy Greenwald. The first international trading agent competition: Autonomous bidding agents. *Electronic Commerce Research*, 5(2):229–265, 4 2005.
- [239] Katia P Sycara. Resolving goal conflicts via negotiation. In AAAI, volume 88, pages 245–250, 1988.
- [240] Katia P. Sycara. Machine learning for intelligent support of conflict resolution. Decision Support Systems, 10(2):121 – 136, 1993.
- [241] Katia Sycara-Cyranski. Arguments of persuasion in labour mediation. In *IJCAI*, pages 294–296, 1985.
- [242] Adam M. Sykulski, Archie C. Chapman, Enrique Munoz de Cote, and Nicholas R. Jennings. Ea squared: The winning strategy for the inaugural lemonade stand game tournament. In *Proc. of the Nineteenth European Conference on Artificial Intelligence, Lisbon, Portugal*, pages 209–214, 2010.
- [243] Ernest M. Thiessen, Daniel P. Loucks, and Jery R. Stedinger. Computer-assisted negotiations of water resources conflicts. *GDN*, 7(2):109–129, 1998.
- [244] Kenneth W. Thomas. Conflict and conflict management: Reflections and update. *Journal of Organizational Behavior*, 13(3):265–274, 1992.
- [245] Leigh Thompson. The Mind and heart of the negotiator. Prentice Hall Press, Upper Saddle River, NJ, USA, 3 edition, 2000.
- [246] David Traum, StacyC. Marsella, Jonathan Gratch, Jina Lee, and Arno Hartholt. Multi-party, multi-issue, multi-strategy negotiation for multi-modal virtual agents. In Helmut Prendinger, James Lester, and Mitsuru Ishizuka, editors, Intelligent Virtual Agents, volume 5208 of Lecture Notes in Computer Science, pages 117–130. Springer Berlin Heidelberg, 2008.
- [247] D. Tykhonov. Designing Generic and Efficient Negotation Strategies. PhD thesis, Delft University of Technology, 2010.
- [248] Jaap van den Herik, Jeroen Donkers, and Pieter Spronck. Opponent modelling and commercial games. In Graham Kendall and Simon Lucas, editors, *Proceed-*

- ings of the IEEE 2005 Symposium on Computational Intelligence and Games, pages 15–25, 2005.
- [249] Niels van Galen Last. Agent Smith: Opponent model estimation in bilateral multi-issue negotiation. In Takayuki Ito, Minjie Zhang, Valentin Robu, Shaheen Fatima, and Tokuro Matsuo, editors, New Trends in Agent-based Complex Automated Negotiations, Series of Studies in Computational Intelligence, pages 167–174, Berlin, Heidelberg, 2012. Springer-Verlag.
- [250] Thijs van Krimpen, Daphne Looije, and Siamak Hajizadeh. Hardheaded. In Takayuki Ito, Minjie Zhang, Valentin Robu, and Tokuro Matsuo, editors, Complex Automated Negotiations: Theories, Models, and Software Competitions, volume 435 of Studies in Computational Intelligence, pages 223–227. Springer Berlin Heidelberg, 2013.
- [251] Ioannis A. Vetsikas and Nicholas R. Jennings. Outperforming the competition in multi-unit sealed bid auctions. In *Proceedings of the 6th international joint conference on Autonomous agents and multiagent systems*, AAMAS '07, pages 103:1–103:8, New York, NY, USA, 2007. ACM.
- [252] Wietske Visser. Qualitative Multi-Criteria Preference Representation and Reasoning. Dissertation, Delft University of Technology, Delft, The Netherlands, 2012.
- [253] Nir Vulkan and Nicholas R. Jennings. Efficient mechanisms for the supply of services in multi-agent environments. *Decision Support Systems*, 28(1-2):5 19, 2000.
- [254] P. Vytelingum, D. Cliff, and N.R. Jennings. Strategic bidding in continuous double auctions. *Artificial Intelligence*, 172(14):1700 1729, 2008.
- [255] Michael P. Wellman, Joshua Estelle, Satinder Singh, Yevgeniy Vorobeychik, Christopher Kiekintveld, and Vishal Soni. Strategic interactions in a supply chain game. *Computational Intelligence*, 21(1):1–26, 2005.
- [256] Michael P. Wellman, Amy Greenwald, and Peter Stone. Autonomous Bidding Agents: Strategies and Lessons from the Trading Agent Competition. MIT Press, Cambridge MA, USA, 2007.
- [257] Michael P. Wellman, Peter R. Wurman, Kevin O'Malley, Roshan Bangera, Shou de Lin, Daniel Reeves, and William E. Walsh. Designing the market game for a trading agent competition. *IEEE Internet Computing*, 5(2):43–51, 2001.
- [258] Colin R. Williams. Practical Strategies for Agent-Based Negotiation in Complex Environments. PhD thesis, University of Southampton, 12 2012.
- [259] Colin R. Williams, Valentin Robu, Enrico Gerding, and Nick Jennings. Towards a platform for concurrent negotiations in complex domain. In *Proceedings of The*

- Fifth International Workshop on Agent-based Complex Automated Negotiations (ACAN 2012), 2012.
- [260] Colin R. Williams, Valentin Robu, Enrico H. Gerding, and Nicholas R. Jennings. Using gaussian processes to optimise concession in complex negotiations against unknown opponents. In *Proceedings of the Twenty-Second international joint conference on Artificial Intelligence Volume Volume One*, IJCAI'11, pages 432–438. AAAI Press, 2011.
- [261] Colin R. Williams, Valentin Robu, Enrico H. Gerding, and Nicholas R. Jennings. Iamhaggler: A negotiation agent for complex environments. In Takayuki Ito, Minjie Zhang, Valentin Robu, Shaheen Fatima, and Tokuro Matsuo, editors, New Trends in Agent-based Complex Automated Negotiations, Series of Studies in Computational Intelligence, pages 151–158, Berlin, Heidelberg, 2012. Springer-Verlag.
- [262] Colin R. Williams, Valentin Robu, Enrico H. Gerding, and Nicholas R. Jennings. Negotiating concurrently with unknown opponents in complex, real-time domains. In 20th European Conference on Artificial Intelligence, volume 242, pages 834–839, 8 2012.
- [263] Colin R. Williams, Valentin Robu, Enrico H. Gerding, and Nicholas R. Jennings. Iamhaggler2011: A gaussian process regression based negotiation agent. In Takayuki Ito, Minjie Zhang, Valentin Robu, and Tokuro Matsuo, editors, Complex Automated Negotiations: Theories, Models, and Software Competitions, volume 435 of Studies in Computational Intelligence, pages 209–212. Springer Berlin Heidelberg, 2013.
- [264] C.R. Williams, V. Robu, E.H. Gerding, and N.R. Jennings. An overview of the results and insights from the third automated negotiating agents competition (ANAC 2012). In I. Marsa-Maestre, M.A. Lopez-Carmona, T. Ito, M. Zhang, Q. Bai, and K. Fujita, editors, Novel Insights in Agent-based Complex Automated Negotiation, volume 535 of Studies in Computational Intelligence, pages 151–162. Springer, Japan, 2014.
- [265] Mengxiao Wu, Mathijs Weerdt, and Han Poutré. Acceptance strategies for maximizing agent profits in online scheduling. In Esther David, Valentin Robu, Onn Shehory, Sebastian Stein, and Andreas Symeonidis, editors, Agent-Mediated Electronic Commerce. Designing Trading Strategies and Mechanisms for Electronic Markets, volume 119 of Lecture Notes in Business Information Processing, pages 115–128. Springer Berlin Heidelberg, 2013.
- [266] H Peyton Young. The evolution of conventions. *Econometrica: Journal of the Econometric Society*, 61(1):57–84, 1993.
- [267] Chao Yu, Fenghui Ren, and Minjie Zhang. An adaptive bilateral negotiation model based on bayesian learning. In Takayuki Ito, Minjie Zhang, Valentin Robu, and Tokuro Matsuo, editors, *Complex Automated Negotiations: Theories*,

- Models, and Software Competitions, volume 435 of Studies in Computational Intelligence, pages 75–93. Springer Berlin Heidelberg, 2013.
- [268] Frederik Zachariassen. Negotiation strategies in supply chain management. *International Journal of Physical Distribution and Logistics Management*, 38:764–781, 2008.
- [269] Dajun Zeng and Katia Sycara. Benefits of learning in negotiation, 1997.
- [270] Dajun Zeng and Katia Sycara. Bayesian learning in negotiation. *International Journal of Human Computer Systems*, 48:125–141, 1998.
- [271] M. Zhang, Z. Tan, J. Zhao, and L. Li. A bayesian learning model in the agent-based bilateral negotiation between the coal producers and electric power generators. In *Intelligent Information Technology Application Workshops*, 2008. IITAW'08. International Symposium on, pages 859–862. IEEE, 2008.
- [272] Ronghuo Zheng, Nilanjan Chakraborty, Tinglong Dai, and Katia Sycara. Multiagent negotiation on multiple issues with incomplete information. In *Proceedings* of the 2013 international conference on Autonomous agents and multi-agent systems, pages 1279–1280. International Foundation for Autonomous Agents and Multiagent Systems, 2013.
- [273] G. Zlotkin and J.S. Rosenschein. Cooperation and conflict resolution via negotiation among autonomous agents in noncooperative domains. *Systems, Man and Cybernetics, IEEE Transactions on*, 21(6):1317–1324, 1991.
- [274] Inon Zuckerman, Erel Segal-Halevi, Sarit Kraus, and Avi Rosenfeld. Towards automated negotiation agents that use chat interface. In *The Sixth International Workshop on Agent-based Complex Automated Negotiations (ACAN)*, May 2013.