

Rapid, transient, in-situ determination of Wall's thermal transmittance

Rasooli, Arash; Itard, Laure; Infante Ferreira, Carlos

Publication date 2016 **Document Version** Final published version Published in Rehva Journal

Citation (APA)

Rasooli, A., Itard, L., & Infante Ferreira, C. (2016). Rapid, transient, in-situ determination of Wall's thermal transmittance. Rehva Journal, 53(5), 16-20.

Important note

To cite this publication, please use the final published version (if applicable). Please check the document version above.

Copyright Other than for strictly personal use, it is not permitted to download, forward or distribute the text or part of it, without the consent of the author(s) and/or copyright holder(s), unless the work is under an open content license such as Creative Commons.

Takedown policy

Please contact us and provide details if you believe this document breaches copyrights. We will remove access to the work immediately and investigate your claim.

Rapid, Transient, In-Situ Determination of Wall's Thermal Transmittance



Articles

ARASH RASOOLI OTB, Delft University of Technology, The Netherlands A.Rasooli@tudelft.nl



LAURE ITARD OTB, Delft University of Technology, The Netherlands L.C.M.Itard@tudelft.nl



CARLOS INFANTE FERREIRA P&E, Delft University of Technology, The Netherlands C.A.InfanteFerreira@tudelft.nl

Large deviations observed between actual and theoretical gas consumption in dwellings cast a shadow of doubt on the accuracy of the Energy Labeling method. Generally, such problem can stem from two different aspects: the calculation system and the inputs being fed. As one of the most critical parameters, the thermal transmittance U-value has been investigated from both perspectives

Introduction

Buildings, accounting for nearly 40% of total energy consumption in Europe, play a key role in energy savings [1]. In the Netherlands, ISSO publication [2, 3, 4], as a part of EPBD (Energy Performance of Building Directive), prescribes calculation methods leading to an estimation of the gas and electricity consumption in buildings. However, the estimations have shown to be strongly deviating from the actual consumption [1,5]. The models applied to estimate the buildings' energy consumption (**Figure 1**) have shown to be very sensitive to some of the input parameters such as the wall's thermal transmittance U-value [6]. From the computational point of view, the problem seems to be the simplifications and the assumptions made whereas in the inspection viewpoint the main problem seems to be the lack of possibilities for quick and accurate on site measurement of the walls' conductive thermal resistance.

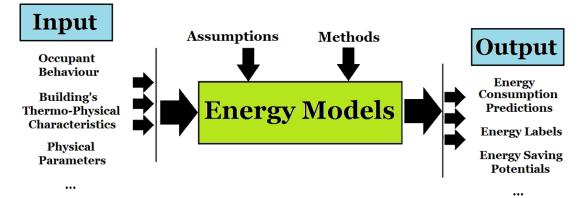


Figure 1. The general structure of a building's energy model, the inputs, the process, and the outputs.

In the Netherlands, in case of lack of information regarding this variable, which is mostly the case in older buildings, the U-value is not being measured, but suggested based on construction period [3], conveying a strong possibility of a very poor estimation taking place in such cases. A new method is proposed, applied, and validated experimentally on site for three case studies. Applying this method, it is possible to rapidly measure the Rc-value of an unknown construction on site.

Investigation of the sensitivity of building's energy consumption to the type of model used

In this part of the research, the dynamic effect of walls' heat storage due to the thermal mass is studied, applying dynamic simulations. Two dynamic methods (**Figure 2**), the Finite Difference and the Response Factor (RF) method [9] are used to simulate the effect of heat storage when aggregating from hourly calculations to monthly/yearly calculations.

Moreover, the energy labelling calculation method has been compared to a more complicated and detailed method using a thermal network. It has been shown why some simplifications made in the

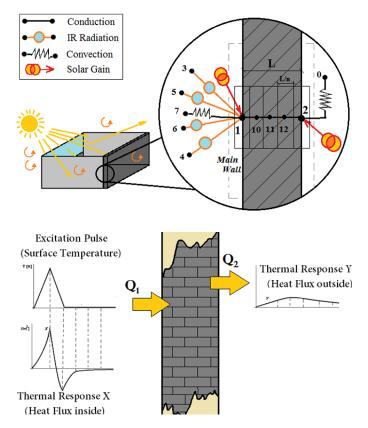


Figure 2. The Finite Difference method (top) and the Response Factors method (bottom).

models based on energy labelling methods may be too radical. According to the simulations, the most obvious simplifications suspected to be playing a major role in overestimation of energy consumption include:

- Determination of heat transfer between adjacent rooms with identical air temperatures
- Definition of the combined radiative-convective heat transfer coefficients
- Different definitions of solar gains (by the surfaces or by the air)
- Including/excluding the solar gains by exterior surfaces such as roofs, etc.

It was concluded that the dynamic simulation of the walls does not change the results of energy demand prediction, as long as they are summed over a long period (e.g. weeks, months, seasons, year). However, for the hourly calculations, there is a clear discrepancy between the dynamic and static simulations, explaining a part of thermal comfort (e.g. wall's radiant temperature) and therefore occupant behavior. Moreover, certain simplifications within the energy labeling calculations are shown to be too radical and therefore responsible for a part of the

overestimations. It is recommended to include more detailed modeling parameters using correction factors.

A new method to measure wall's thermal transmittance in existing buildings

The primary method for in-situ measurement of the thermal resistance (Rc-value) is the heat flow meter method by the international standard ISO 9869 [10] and the American standard ASTM [11, 12], demanding a very long measurement period (up to more than 2 weeks). There is therefore a need for a new, quick, feasible, and cost-efficient method.

Excitation Pulse Method, EPM

A rapid in-situ measurement method was developed at Delft University of Technology and experimentally applied on three case studies. The fully transient method EPM, is based on the theory of RFs. The surface of the wall is exposed to a triangular temperature pulse. While the RFs are defined for a pulse with a magnitude of 1K, (see **Figure 1**), in EPM, the magnitude of the pulse is chosen as high as possible (up to 60°C). The RFs are then obtained using the heat flux, temperature, Articles

and the superposition principle (heat flux divided by the magnitude of the excitation pulse).

Once the RFs X and Y at both sides of the wall are obtained, the equivalent Rc-value is derived [7,8] as a function of X and Y through Eq. 1:

$$Rc = 2 \times \left(\sum_{i=0}^{n} (X_i + Y_i)\right)^{-1} \tag{1}$$

Experimental Setup

An experimental setup was designed (**Figure 3**) to validate the proof of principle. A proper test area of the wall is allocated by IR thermography. Two thermocouples and two heat flux meters are mounted on two sides of the wall opposite to each other, covered by a layer of tape with the same color of the wall's surface. The linearity of the signal is controlled every 10 seconds. In order to damp the undesired temperature and heat flux fluctuations, an insulating box is mounted on the exterior surface of the wall.

Using an IR heater, a variable heat flow is exerted to the surface of the wall in such a way that a pre-defined triangular temperature profile is formed on the surface of the wall. The temperature is increased to reach its desired maximum (e.g. 80°C). After this point, the heat flow is decreased to cool down linearly to the zero level. A fan with variable power and distance is employed to remove the rest of the heat absorbed by the body of the wall. Finally, when the fan's highest speed is not enough, an ice bag is applied in combination with the fan to keep the surface temperature on a zero level. After a few time intervals, the test may stop.

The EPM is validated via comparison with the Average Method described in ISO9869 [10], in three different buildings (**Figure 4**). In the building from 1933, the

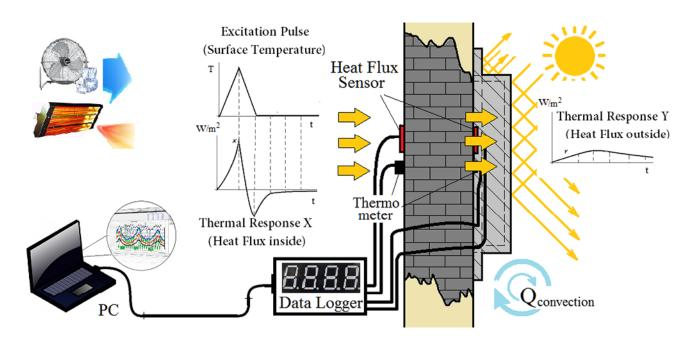


Figure 3. EPM experimental setup, linear heating followed by linear cooling, and measuring the RFs.



Figure 4. The three case studies studied by EPM and validated by ISO 9869 standard method.

type of construction (Dutch brick) was easy to determine and the Rc-value was calculated using brick's properties. EPM shows an agreement with this calculation.

Results of the Experiments

The results of the validation (**Table 1**) show that the Rc-values measured by the EPM are in a good agreement (less than 2% error) with the ones obtained applying ISO9869, implying that EPM is reliable.

Once validated, EPM has been applied to investigate the benefit of performing measurements rather than referring to the construction period as assumed in the Dutch labeling method (**Table 2**). It has been shown that such Rc-value default assumption can result in 88% underestimation, resulting in an overestimation of up to nearly 400% in thermal transmittance U-value, explaining a part of total energy consumption overestimation in older buildings.

Conclusion

From the experiments, it is concluded that EPM is quick, cost-efficient, and reliable. It helps measurement of the Rc-value of a wall within a couple of hours (in contrast with the current ISO standard requiring weeks of monitoring). EPM has an accuracy comparable to the existing standard and therefore, has the potential to be further developed and applied to energy labeling inspections. In case of unknown constructions, it is highly recommended to use EPM as an alternative to Rc-value suggestions based on construction periods. ■

Table 1. Results of the validation of EPM (1.5 hour measurement) and by ISO 9869 (14 days measurement).

Case Study	Rc-Value (ISO 9869)	Rc-Value (EPM)	Rc-Value (Calculated)	Departure
1	0.17 m²KW ⁻¹	0.17 m ² KW ⁻¹	0.17 m²KW ⁻¹	-0.58%
2	0.77 m²KW ⁻¹	0.78 m²KW ⁻¹	_	+1.2%
3	1.57 m²KW ⁻¹	1.60 m ² KW ⁻¹	-	+2.0%

Table 2. Comparison of values obtained by EPM and Dutch energy labeling default values based on construction year periods.

Parameter	Determination	Case Study 1	Case Study 1	Case Study 1
General Info	Construction Year	1933	1964	1680
	Energy Label	F	E	F
Rc-Value	Measured: EPM	0.172 m²KW-1	0.78 m²KW ⁻¹	1.6 m²KW ⁻¹
	Default value	0.19 m²KW ⁻¹	0.19 m²KW ⁻¹	0.19 m²KW-1
	Difference *	+5.6%	-76%	-88%
U-Value	Measured: EPM	2.92 Wm ⁻² K ⁻¹	1.05 Wm ⁻² K ⁻¹	0.56 Wm ⁻² K ⁻¹
	Default value	2.76 Wm ⁻² K ⁻¹	2.76 Wm ⁻² K ⁻¹	2.76 Wm ⁻² K ⁻¹
	Difference	-10%	+163%	+393%

* The differences are mainly caused by the fact that the default values are, irrespective of the real construction, based on the construction year where no insulation or cavity wall is assumed, these default are used for buildings build before 1965. A calculation based on the real construction properties, which cannot be obtained without destructive survey is expected to show smaller differences.

About the Article "Rapid, Transient, In-Situ Determination of Wall's Thermal Transmittance"

The article is based on a research entitled "Computational and Experimental Investigation of Wall's Thermal Transmittance in Existing Buildings", done in the Netherlands at Delft University of Technology. During REHVA 12th world congress, CLIMA 2016, Aalborg, Denmark, two student competitions took place: On May 23rd 2016, REHVA International Student Competition and on May 24th, REHVA World Student Competition. Arash Rasooli, who had done this research for his M.Sc. thesis in Mechanical Engineering, at Delft University of Technology, won the 1st place in both competitions.

REHVA International Student Competition 2016

Under the leadership of Manuel Gameiro da Silva, REHVA Vice-President from Portugal, fifteen candidates representing twelve European countries were in competition. After the deliberation, the jury declared winner Arash Rasooli for his work on "Computational and Experimental Investigation of Wall's Thermal Transmittance in Existing Buildings".

REHVA World Student Competition 2016

Under the leadership of past President Karel Kabele, seven candidates out of five countries amongst REHVA's international partners (ASHRAE, CCHVAC, ISHRAE, SHASE and SAREK) were in competition. The winner of the REHVA International Student Competition, Arash Rasooli, took also part in this competition, representing Europe. After the deliberation, the jury declared winner Arash Rasooli for his work on "Computational and Experimental Investigation of Wall's Thermal Transmittance in Existing Buildings".

Two trophies, two financial prizes, and four certificates were offered to the winner. The following article summarizes the winning research.



References

- 1. Majcen, D., L. Itard, and H. Visscher, Theoretical vs. actual energy consumption of labelled dwellings in the Netherlands: Discrepancies and policy implications. Energy policy, 2013. 54: p. 125-136.
- 2. ISSO, 82.3, Energieprestatie Advies Woningen Formulerstructuur. 2011, ISSO publicatie.
- 3. ISSO, 60, U en R-waarden van bouwkundige constructies. 2005, ISSO publicatie
- 4. ISSO, 82.1, Energieprestatie Advies Woningen Energielabel + algemeen deel. 2011, ISSO publicatie.
- 5. Ioannou, A. and L.C.M. Itard, Energy performance and comfort in residential buildings: Sensitivity for building parameters and occupancy. Energy and Buildings, 2015. 92(0): p. 216-233.
- 6. Majcen, D., L. Itard, and H. Visscher, Actual and theoretical gas consumption in Dutch dwellings: What causes the differences? Energy Policy, 2013. 61(0): p. 460-471.
- Rasooli, A., Itard, L., & Ferreira, C. I. (2016). A response factor-based method for the rapid insitu determination of wall's thermal resistance in existing buildings. Energy and Buildings, 119, 51-61.
- Rasooli, A., Itard, L., & Ferreira, C. I. (2016). Introduction to an In-situ Method for Rapid Measurement of the Walls' Thermal Resistance in Existing Buildings. Energy and Buildings. Heiselberg, P. K. (Ed.) (2016). CLIMA 2016 proceedings of the 12th REHVA World Congress: volume 2. Aalborg: Aalborg University, Department of Civil Engineering.
- 9. Mitalas, G. and D.G. Stephenson, Room thermal response factors. ASHRAE transactions, 1967. 73(1): p. 1-
- 10. ISO, E., 9869-1: 2014(E). Thermal insulation -Building elements - In-situ measurement of thermal resistance and thermal transmittance, Part 1: Heat flow meter method, 2014.
- 11. ASTM, C 1155-95 (Reapproved 2001): Standard practice for determining thermal resistance of building envelope components from the insitu data. Annual Book of ASTM Standards, 2001. 04.06.
- 12. ASTM, C 1046-95 (Reapproved 2001): Standard practice for in-situ measurement of heat flux and temperature on building envelope components. Annual Book of ASTM Standards, 2001. 04.06.